

GROUP AND PCC STATEMENT OF ACCOUNTS 31 March 2024

www.norfolk-pcc.gov.uk

Statement of Accounts

for the year ended 31 March 2024

Contents	Page
Auditor's Report to the PCC for Norfolk	i
Statement of Responsibilities for the Statement of Accounts	1
Narrative Report	2
Financial Statements:	
Comprehensive Income and Expenditure Statement (CIES)	16
Balance Sheet	18
Movement in Reserves Statement (MiRS)	19
Cash Flow Statement	23
Expenditure and Funding Analysis	24
Notes to the Financial Statements	26
Police Pension Fund Accounting Statements	87
Glossary of Terms	88

INDEPENDENT AUDITOR'S REPORT TO THE MEMBERS OF THE POLICE AND CRIME COMMISSIONER FOR NORFOLK

Disclaimer of Opinion

We were engaged to audit the financial statements of the Police and Crime Commissioner (PCC) for Norfolk and Group for the year ended 31 March 2024. The financial statements comprise the:

- Comprehensive Income and Expenditure Statement for the Police and Crime Commissioner for Norfolk and Group:
- Balance Sheet for the Police and Crime Commissioner for Norfolk and Group:
- Movement in Reserves Statement for the Police and Crime Commissioner for Norfolk and Group;
- Cash Flow Statement for the Police and Crime Commissioner for Norfolk and Group;
- the related notes 1 to 32 including material accounting policy information and including the Expenditure and Funding Analysis; and
- Police Pension Fund Accounting Statements.

The financial reporting framework that has been applied in their preparation is applicable law and the CIPFA/LASAAC Code of Practice on Local Authority Accounting in the United Kingdom 2023/24.

We do not express an opinion on the accompanying financial statements of the Police and Crime Commissioner for Norfolk and Group. Because of the significance of the matter described in the basis for disclaimer of opinion section of our report, we have not been able to obtain sufficient appropriate audit evidence to provide a basis for an audit opinion on these financial statements.

Basis for disclaimer of opinion

The Accounts and Audit (Amendment) Regulations 2024 (Statutory Instrument 2024/907) which came into force on 30 September 2024 required any outstanding accountability statements for years ended 31 March 2015 to 31 March 2023 to be approved not later than 13 December 2024 and the accountability statements for the year ended 31 March 2024 to be approved not later than 28 February 2025 ('the backstop date').

The audit of the financial statements for the year ended 31 March 2023 for the Police and Crime Commissioner for Norfolk and Group was not completed for the reasons set out in our disclaimer of opinion on those financial statements dated 11 December 2024.

Our planned audit work in the current year was focused on transactions in the year and the current year balance sheet.

As a result of the disclaimer of opinion in the prior year and the scope of our audit work which was impacted by the backstop date, we do not have sufficient appropriate audit evidence over the following:

- in the Group and PCC balance sheet and accompanying notes: the opening balances, comparatives or closing reserves position and the valuation of property assets held at valuation included in 'other land and buildings' that were not revalued in year.
- in the Group and PCC comprehensive income and expenditure account and accompanying notes: comparatives and income and expenditure transactions that are impacted by the opening balances shown in the prior year balance sheet.
- in the Group and PCC cash flow statement and accompanying notes: opening balances, comparatives and in-year cash flow movements that are calculated as a movement between the opening and closing balance sheet.

Therefore, we are disclaiming our opinion on the financial statements.

Matters on which we report by exception

Notwithstanding our disclaimer of opinion on the financial statements we have nothing to report in respect of whether the annual governance statement is misleading or inconsistent with other information forthcoming from the audit, performed subject to the pervasive limitation described above, or our knowledge of the Police and Crime Commissioner for Norfolk and Group.

We report to you if:

- we issue a report in the public interest under section 24 of the Local Audit and Accountability Act 2014 (as amended)
- we make written recommendations to the audited body under Section 24 of the Local Audit and Accountability Act 2014 (as amended)
- we make an application to the court for a declaration that an item of account is contrary to law under Section 28 of the Local Audit and Accountability Act 2014 (as amended)
- we issue an advisory notice under Section 29 of the Local Audit and Accountability Act 2014 (as amended)
- we make an application for judicial review under Section 31 of the Local Audit and Accountability Act 2014 (as amended)
- we are not satisfied that the Police and Crime Commissioner for Norfolk and Group has made proper arrangements for securing economy, efficiency and effectiveness in its use of resources for the year ended 31 March 2024.

We have nothing to report in these respects.

Responsibility of the Chief Finance Officer (CFO PCC)

As explained more fully in the Statement of the Chief Finance Officer of the PCC for Norfolk Responsibilities set out on page 1, the Chief Finance Officer of the PCC for Norfolk is responsible for the preparation of the Statement of Accounts, which includes the includes the PCC and Group financial statements and the Police Pension Fund Accounting Statements, in accordance with proper practices as set out in the CIPFA/LASAAC Code of Practice on Local Authority Accounting in the United Kingdom, 2023/24, for being satisfied that they give a true and fair view and for such internal control as the Chief Finance Officer of the PCC for Norfolk determines is necessary to enable the preparation of financial statements that are free from material misstatement, whether due to fraud or error.

In preparing the financial statements, the Chief Finance Officer of the PCC for Norfolk is responsible for assessing the PCC and Group's ability to continue as a going concern, disclosing, as applicable, matters related to going concern and using the going concern basis of accounting unless the PCC and Group either intends to cease operations, or has no realistic alternative but to do so.

The PCC is responsible for putting in place proper arrangements to secure economy, efficiency and effectiveness in its use of resources, to ensure proper stewardship and governance, and to review regularly the adequacy and effectiveness of these arrangements.

Auditor's responsibilities for the audit of the financial statements

Our responsibility is to conduct an audit of the PCC and Group's financial statements in accordance with International Standards on Auditing (UK) and to issue an auditor's report.

However, because of the matter described in the basis for disclaimer of opinion section of our report, we were not able to obtain sufficient appropriate audit evidence to provide a basis for an audit opinion on these financial statements.

We are independent of the PCC and Group in accordance with the ethical requirements that are relevant to our audit of the financial statements in the UK, including the FRC's Ethical Standard and the Code of Audit Practice 2024 and we have fulfilled our other ethical responsibilities in accordance with these requirements.

Scope of the review of arrangements for securing economy, efficiency and effectiveness in the use of resources

We have undertaken our review in accordance with the Code of Audit Practice 2024, having regard to the guidance on the specified reporting criteria issued by the Comptroller and Auditor General in November 2024, as to whether the Police and Crime Commissioner for Norfolk and Group had proper arrangements for financial sustainability, governance and improving economy, efficiency and effectiveness. The Comptroller and Auditor General determined these criteria as those necessary for us to consider under the Code of Audit Practice in satisfying ourselves whether the Police and Crime Commissioner for Norfolk and Group put in place proper arrangements for securing economy, efficiency and effectiveness in its use of resources for the year ended 31 March 2024.

We planned our work in accordance with the Code of Audit Practice. Based on our risk assessment, we undertook such work as we considered necessary to form a view on whether the Police and Crime Commissioner (PCC) for Norfolk and Group had put in place proper arrangements to secure economy, efficiency and effectiveness in its use of resources.

We are required under Section 20(1)(c) of the Local Audit and Accountability Act 2014 (as amended) to satisfy ourselves that the PCC has made proper arrangements for securing economy, efficiency and effectiveness in its use of resources.

We are not required to consider, nor have we considered, whether all aspects of the PCC's arrangements for securing economy, efficiency and effectiveness in its use of resources are operating effectively.

Delay in certification of completion of accounts

We cannot formally conclude the audit and issue an audit certificate until the NAO, as group auditor, has confirmed that no further assurances will be required from us as component auditors of the Police and Crime Commissioner for Norfolk.

Until we have completed these procedures, we are unable to certify that we have completed the audit of the accounts in accordance with the requirements of the Local Audit and Accountability Act 2014 (as amended) and the Code of Audit Practice issued by the National Audit Office.

Use of our report

This report is made solely to the members of Police and Crime Commissioner for Norfolk, as a body, in accordance with Part 5 of the Local Audit and Accountability Act 2014 (as amended) and for no other purpose, as set out in paragraph 85 of the Statement of Responsibilities of Auditors and Audited Bodies published by Public Sector Audit Appointments Limited. To the fullest extent permitted by law, we do not accept or assume responsibility to anyone other than the PCC and Group and the PCC and Group's members as a body, for our audit work, for this report, or for the opinions we have formed.

Ernst + Young CLA

Debbie Hanson (Key Audit Partner) Ernst & Young LLP (Local Auditor) Luton 26 February 2025

Debbre Hunga

Statement of Responsibilities for the Statement of Accounts

The Police and Crime Commissioner for Norfolk (PCC for Norfolk) Responsibilities

The PCC for Norfolk must:

- Arrange for the proper administration of the PCC for Norfolk's financial affairs and ensure that one of its officers has the responsibility for the administration of those affairs. That officer is the Chief Finance Officer (CFO PCC);
- Manage its affairs to ensure economic, efficient and effective use of resources and safeguard its assets;
- Approve the Statement of Accounts;
- Ensure that there is an adequate Annual Governance Statement.

Approval of Statement of Accounts

I approve the following Statement of Accounts:

Sarah Taylor

Police and Crime Commissioner for Norfolk

26 February 2025

The Chief Finance Officer (CFO) of the PCC for Norfolk Responsibilities

The PCC's CFO is responsible for preparing the Statement of Accounts for the PCC for Norfolk in accordance with proper practices as set out in the CIPFA/LASAAC Code of Practice on Local Authority Accounting in the United Kingdom based on International Financial Reporting Standards ("the Code").

In preparing this statement of accounts, the PCC's CFO has:

- Selected suitable accounting policies and then applied them consistently;
- Made judgements and estimates that were reasonable and prudent;
- Complied with the Code and its application to local authority accounting.

The PCC's CFO has also:

- Kept proper accounting records which were up to date;
- Taken reasonable steps for the prevention and detection of fraud and other irregularities.

Certified by Chief Finance Officer of the PCC for Norfolk

I certify that this statement of accounts has been prepared in accordance with proper accounting practice and presents a true and fair view of the financial position of the PCC for Norfolk at 31 March 2024, and its income and expenditure for the year to that date.

Gally

Simon George, BA (Hons), MSc, ACMA, CPFA Chief Finance Officer 26 February 2025

NARRATIVE REPORT

Message from the Police and Crime Commissioner, Sarah Taylor

The set of accounts relates to the period of my predecessor; however, I am happy to endorse them.

The financial position for policing remains challenging. While the increased level of funding in the settlement for 2024/25 is welcome, there is still uncertainty surrounding the announcement of indicative multi-year funding allocations with the annual settlement in December 2023. With still high levels of inflationary increases and the war in Ukraine, there is pressure on budgets even before rising demand pressures impact on funds.

The last few years saw some significant events that placed a particular spotlight on police responses to rape, serious sexual assault, domestic abuse and violence against women and girls. The government is clear, and the people of Norfolk are clear that action must be taken to make our homes and our streets safe for women and girls. Therefore, funding for both the OPCCN and Constabulary is focused in this area in the coming year, alongside funding for the Serious Violence Duty.

It should be noted again that 81% of the gross budget is spent on people (police officers and police staff), and the opportunities for making budget savings that do not affect jobs are limited. The results of the pay review body's deliberations for Police and the outcome of pay discussions for police staff are awaited to assess what impact if any this will have on the Medium-Term Financial Plan (MTFP).

Therefore, whilst a review of the funding formula is welcome, overall funding needs to meet the demands for policing today and in the future or there will need to be a rationalisation of core activities to react to any reduction or flat cash settlement. Any funding formula proposals will need to be assessed closely for any impact on Norfolk's ability to resource up to meet demand.

The Chief Constable worked hard to deliver the strategic aims of the current Police and Crime Plan. These included an increase in visible policing and good stewardship of taxpayers' money. These accounts are part of the evidence of good stewardship.

The Statement of Accounts has been prepared in accordance with the requirements of the Chartered Institute of Public Finance and Accountancy

(CIPFA). The Accounts provide information to all stakeholders and interested parties, enabling them to:

- Understand the overarching financial position of the Police and Crime Commissioner and Constabulary (the PCC Group) for the year ended 31 March 2024;
- Have confidence that the public money entrusted to the Police and Crime Commissioner (PCC) has been used efficiently and effectively and accounted for in an appropriate manner.
- Be assured that the financial position of the PCC Group is secure.

The format and context of the accounts complies with the requirements of the Code which includes relevant International Financial Reporting Standards (IFRS).

The Chief Finance Officer's section of the Narrative Report explains, on Page 9, how the financial outturn report links to the figures in the Comprehensive Income and Expenditure Statement. This outturn report sets out the financial position of the PCC Group in a much simpler way by comparing actual spending in the year with the budget (i.e. the grant funding from central government plus council tax income). The outturn report can be found on the PCC website: www.norfolk-pcc.gov.uk

It is important to note that these accounts can only be produced if there is a well-defined governance framework, a robust control environment with tested financial systems and timely and accurate processes.

The resulting transactions and accounting entries are then audited by an independent external auditor (Ernst & Young LLP), and in this way members of the public can take assurance that there has been proper use of public money and value for money.

There are also some important notes, including notes on the levels of usable reserves, potential contingent liabilities, provisions, employees' remuneration and council tax.

These accounts have had to be prepared to a deadline and this would not have been possible without the hard work and dedication of the finance team and other staff across the Constabulary and Office of the Police and Crime Commissioner – I express my gratitude to them all.

Sarah Taylor

Police and Crime Commissioner for Norfolk

Narrative Report by the Chief Finance Officer

Introduction

This Narrative Report provides information about the Office of the Police and Crime Commissioner for Norfolk and the PCC Group, including the key issues affecting the Group and its accounts. It also provides a summary of the financial position at 31 March 2024 and is structured as below:

- 1. The policing context for Norfolk
- Impact of the governance arrangements on the Financial Statements of the PCC and Chief Constable
- 3. Explanation of Financial Statements
- 4. The 2023/24 revenue and capital budget process
- 5. Financial performance
- 6. Non-financial performance
- 7. Funding Settlement 2024/25 and beyond

1. The policing context for Norfolk

Information about the Office of the Police and Crime Commissioner for Norfolk

Under the Police Reform and Social Responsibility Act 2011 (the Act) the Police and Crime Commissioner for Norfolk (PCC) and the Chief Constable (CC) for Norfolk Constabulary were established as separate legal entities. Corporate governance arrangements for the PCC and Chief Constable have been reviewed and a commentary on their effectiveness is set out in the joint Annual Governance Statement for the PCC and Chief Constable which is published alongside these Statements of Accounts.

The responsibilities of the PCC, determined by the Act, include:

- Setting objectives for tackling crime and disorder in Norfolk through a Police and Crime Plan
- Ensuring Norfolk has an efficient and effective police force and holding the Chief Constable to account for running the force

- Setting Norfolk's policing priorities
- Setting the budget for policing the county and the level of the precept (council tax)
- Bringing together Norfolk's community safety and criminal justice partners to make sure local priorities are joined up
- Commissioning services which contribute to the objectives within the Police and Crime Plan, and
- Providing support services for victims and witnesses of crime.

For accounting purposes, the PCC for Norfolk is the parent entity of the Chief Constable of Norfolk and together they form the PCC for Norfolk Group.

The Revenue Budget and Capital Programme for 2023/24 were approved in February 2023.

The PCC is accountable to the Norfolk Police and Crime Panel which scrutinises the actions and decisions of the PCC. Formal public meetings between the PCC and the Chief Constable are held every quarter. An independent Audit Committee has also been established in accordance with recommendations from the Home Office and CIPFA.

The County of Norfolk

Norfolk is the sixth largest county in England with a land area of 2,074 square miles with approximately 100 miles of coastline. 93% of Norfolk's land area is classed as rural and is reflected by the Police and Crime Plan priority to tackle crime within rural communities. Although such a large proportion of land is rural, 51% of the population lives in an urban area (mid-2019 estimates). The four main urban areas are Norwich, Great Yarmouth, King's Lynn and Thetford.

The population of Norfolk in 2021 was 916,120 (source: Norfolk Insight) and Norfolk has an older age profile than England as a whole. Approximately 24% of the population in Norfolk are aged 65 and older compared with less than 18% in England (2021 Census), by 2043 it is expected that those aged over 65 will account for almost one third (30%).

Norfolk is a popular tourist destination, and prior to the pandemic had experienced record high visitor rates. In 2022, the county received 3m overnight visitors and 48.4m day trips were made, increasing from 2021 which had 2.3m overnight trips and 29.6m day trips. Norfolk's visitor economy in 2022 (total tourism value) was calculated at £3.4bn, an increase from £2.3bn in 2021, and the number of jobs in the county's tourism trade had increased to 68,066 (from 50,777 in 2021)¹.

Norfolk Constabulary supports hundreds of events throughout the year, including Norwich City football matches, Norwich Pride, the Sundown music festival and numerous local carnivals and occasions.

There are areas of high flood risk within the county, namely Great Yarmouth, the Norfolk Broads, the outskirts of Norwich (River Yare) and the coastal areas of North Norfolk and King's Lynn. A further large area of West Norfolk is at medium to low risk of flooding. Coastal erosion presents a risk in some areas and has already caused property losses. The road network in Norfolk comprises A and B roads with no motorways and is again reflected as a priority focus (to improve road safety) of the Police and Crime Plan. These factors pose challenges, again impacting on the policing of the county.

Collaboration and partnership working

The Police Reform and Social Responsibility Act 2011 places duties on chief officers and policing bodies to keep collaboration activities under review and to collaborate where it is in the interests of the efficiency and effectiveness of their own and other police force areas.

Norfolk Constabulary's preferred partner for collaboration is Suffolk Constabulary. A joint strategy exists which outlines the collaborative vision for Norfolk and Suffolk and provides a strategic framework within which collaborative opportunities are progressed.

The two police forces have been collaborating for over a decade, with the programme of collaborative work delivering an extensive number of joint units and departments that encompasses most functions except local policing and includes areas such as major investigation, protective services, custody, and

enabling support functions. The partnership has also yielded significant savings for both forces and received praise from Her Majesty's Inspectorate of Constabulary and Fire & Rescue Services (HMICFRS).

Areas of collaboration outside of Norfolk/Suffolk include the Eastern Region Special Operations Unit (ERSOU), a specialist unit with a remit for tackling serious and organised crime in the Eastern Region. ERSOU comprises resources from the following police forces: Norfolk, Suffolk, Essex, Cambridgeshire, Bedfordshire, Hertfordshire and Kent.

In January 2020 a 7Force Commercial Services team was implemented and is now overseeing all procurement activity across the seven forces, making sure all opportunities for savings and efficiencies are exploited. There is also the Eastern Region Innovation Network (ERIN) that continues to review areas for wider convergence and collaboration as well as completing some significant multi-force projects.

Norfolk is also part of a well-established 10 force consortium for insurance known as the Southeast and Eastern Regional Police Insurance Consortium (SEERPIC).

The Policing and Crime Act 2017 received Royal Assent on 31 January 2017. The Act includes a duty, in England, for emergency services to collaborate. It also gives enabling powers for PCCs in England to take responsibility for the governance of their local fire and rescue services.

Norfolk Constabulary and Norfolk Fire and Rescue Service continue to strengthen their working relationship with individual governance currently.

A Home Office PCC review was announced to take the form of two phases. The PCC and OPCC are preparing for the potential legislation that may give greater responsibility to the PCC.

The Norfolk Office of the PCC and Norfolk Constabulary is committed to working in partnership with public, private and third sector agencies to tackle issues of crime and disorder. This is demonstrated through roles in critical partnership initiatives such as the Community Safety Partnership, Norfolk 180 and Early Help

PCC for Norfolk 5 Narrative Report

¹ Economic-Impact-of-Tourism-Norfolk-Report-2022.pdf (visiteastofengland.com)

Hubs. Norfolk Constabulary is committed to finding long term sustainable solutions to problems of crime and disorder, working together with partners and the communities in an evidence-based problem-solving way and supporting innovation at a local level.

PCC Grants and Commissioning

The PCC has responsibility to commission services on behalf of the Ministry of Justice specifically for victims of crime within the county, which includes specialist services for victims of domestic abuse and sexual violence.

In addition to the Ministry of Justice responsibility the Commissioning Directorate also has responsibility for the Community Safety Partnership under the chairmanship of the OPCCN Chief Executive.

The Norfolk Integrated Domestic Abuse Service (NIDAS) was launched in 2022 to ensure provision of domestic abuse services across Norfolk. Funding for this service is through the OPCCN with local authority partners contributing.

Commissioning intentions are listed within the Police and Crime Plan and the Community Safety Plan. These highlight the PCC's intent to invest more into preventative strategies and intentions with a view to reducing offending and victimisation, reducing demand on police and the criminal justice system and protecting the people of Norfolk.

In 2023/24, the OPCCN had a total commissioning budget of £4.264m, comprising:

- OPCCN commissioning budget of £1.335m
- Ministry of Justice funding stream of £1.742m, specifically for the commissioning of support services for victims of crime
- Other Commissioning funding of £1.187m.

2. Impact of the Governance Arrangements on the Financial Statements of the PCC and Chief Constable

The International Accounting Standards Board framework states that assets, liabilities and reserves should be recognised when it is probable that any 'future' economic benefits associated with the item(s) will flow to, or from, the entity. The

PCC has responsibility for the finances of the whole Group and controls the assets, liabilities and reserves. With the exception of the liabilities for employment and post-employment benefits, referred to later, this suggests that these balances should be shown on the PCC's Balance Sheet.

The Scheme of Governance and Consent sets out the roles and responsibilities of the PCC and the Chief Constable, and also includes the Financial Regulations and Contract Standing Orders. As per these governance documents, all contracts and bank accounts are in the name of the PCC. No consent has been granted to the Chief Constable to open bank accounts or hold cash or associated working capital assets or liabilities. This means that all cash, assets and liabilities in relation to working capital are the responsibility of the PCC, with all the control and risk also residing with the PCC. To this end, all working capital is shown in the accounts of the PCC and the Group.

The PCC receives all income and makes all payments from the Police Fund for the Group and has responsibility for entering into contracts and establishing the contractual framework under which the Chief Constable's staff operates. The PCC has not set up a separate bank account for the Chief Constable, which reflects the fact that all income is paid to the PCC. The PCC has not made arrangements for the carry forward of balances or for the Chief Constable to hold cash backed reserves.

Therefore, the Chief Constable fulfils his statutory responsibilities for delivering an efficient and effective police force within an annual budget, which is set by the PCC. The Chief Constable ultimately has a statutory responsibility for maintaining the King's peace and to do this has direction and control over the force's police officers and police staff. It is recognised that in exercising day-to-day direction and control the Chief Constable will undertake activities, incur expenditure and generate income to allow the police force to operate effectively. It is appropriate that a distinction is made between the financial impact of this day-to-day direction and control of the force and the overarching strategic control exercised by the PCC.

Therefore, the expenditure and income associated with day-to-day direction and control and the PCC's funding to support the Chief Constable is shown in the Chief Constable's Accounts, with the main sources of funding (i.e. central government grants and council tax) and the vast majority of balances being shown in the PCC's Accounts.

Notably it has been decided to recognise transactions in the Chief Constable's

Comprehensive Income and Expenditure Statement (CIES) in respect of operational policing, police officer and staff costs, and associated operational income, whilst liabilities for employment and post-employment benefits have been transferred to the Chief Constable's Balance Sheet in accordance with International Accounting Standard 19 (IAS19).

The rationale behind transferring the liability for employment benefits is that IAS19 states that the employment liabilities should follow employment costs. Because employment costs are shown in the Chief Constable's CIES, on the grounds that the Chief Constable is exercising day-to-day direction and control over police officers and employs police staff, it follows that the employment liabilities are therefore shown in the Chief Constable's Balance Sheet.

3. Explanation of financial statements

The 2023/24 statement of accounts for the Police and Crime Commissioner for Norfolk and the PCC Group are set out on the following pages. The purpose of individual primary statements is explained below:

- The Comprehensive Income and Expenditure Statement (CIES) shows the accounting cost in the year of providing services in accordance with generally accepted accounting practices, rather than the amount to be funded from taxation. The PCC raised taxation to cover expenditure in accordance with regulations; this may be different from the accounting cost. Adjustments made between the accounting and funding bases are shown in the Movement in Reserves Statement.
- The Balance Sheet shows the value as at the Balance Sheet date of the assets and liabilities recognised by the Group. The net liabilities of the Group (assets less liabilities) are matched by reserves, these include usable and unusable reserves. Usable reserves are those reserves that the Group may use to provide services, subject to the need to maintain a prudent level of reserves and any statutory limitations on their use (for example the Capital Receipts Reserve may only be used to fund capital expenditure or repay debt). Unusable reserves include reserves that hold unrealised gains and losses (for example the Revaluation Reserve), where amounts would only become available to provide services if the assets were sold; and reserves that hold timing differences shown in the Movement in Reserves Statement line 'Adjustments between accounting basis and funding basis under regulations'.

- The Movement in Reserves Statement (MiRS) shows the movement in the year on the different reserves held by the Group, analysed into 'usable reserves' (i.e. those that can be applied to fund expenditure or reduce local taxation) and unusable reserves. The Surplus or (Deficit) on the Provision of Services line shows the true economic cost of providing the Group's services, more details of which are shown in the Comprehensive Income and Expenditure Statement. These differ from the statutory amounts required to be charged to the General Fund Balance for council tax setting purposes. The Net Increase / Decrease before Transfers to Earmarked Reserves line shows the statutory General Fund Balance before any discretionary transfers to or from earmarked reserves undertaken by the Group.
- The Cash Flow Statement shows the changes in cash and cash equivalents of the Group during the reporting period. The statement shows how the Group generates and uses cash and cash equivalents by classifying cash flows as operating, investing and financing activities. The amount of net cash flows arising from operating activities is the key indicator of the extent to which the operations of the Group are funded by way of taxation and grant income or from the recipients of services provided by the Group. Investing activities represent the extent to which cash outflows have been made for resources which are intended to contribute to the Group's future service delivery. Cash flows arising from financing activities are useful in predicting claims on future cash flows by providers of capital (i.e. borrowing) to the Group.

Please note that occasionally minor differences occur between the primary statements and the notes to the accounts, this is due to unavoidable rounding discrepancies. The notes to the accounts are headed "Group" and "PCC" as appropriate. If only one table is included within a note, this relates to both the Group and the PCC.

4. The 2023/24 Revenue and Capital Budget Process

A joint financial planning process took place between June 2022 and January 2023 in accordance with an agreed timetable. An enhanced Service and Financial Planning process took place using Outcome Based Budgeting (OBB) principles.

OBB is a method for aligning budgets to demand, performance, outcomes and priorities. This process is informed by the Force Management Statement that reviews the services provided by the Constabulary, estimates future demand, and assesses the readiness of each function to meet that demand and deliver on required outcomes and performance levels. This information is then lined up against the priorities and demands of the PCC. This allows projects to be developed to target areas that can be made more efficient, and those areas requiring more investment.

These outcomes were then reviewed by a Joint Chief Officer Panel against the OBB principles and recommendations were developed for appropriate investment, efficiencies and savings.

These recommendations were then presented to the Joint Chief Officer Team, and further refined after these sessions. Finally, the outcomes of the process were presented to the PCC for review and challenge. The process concluded with agreement on Norfolk only budgets, the agreement of joint budgets, costs and savings arising from the process to be included in spending plans.

In accordance with the requirements of Section 96 (1) (b) of the Police Act 1996, as amended by section 14 of the Police Reform and Social Responsibility Act 2011, the PCC has an obligation to consult with business rate payers and there is also a general responsibility to consult with the public.

The PCC launched the consultation for the 2023/24 police budget which ran for 12 weeks. The consultation included an online and hard copy survey and an intensive programme of media, communications and engagement activity.

The results were collated towards the end of January 2023 and presented by the PCC to the Police and Crime Panel at its meeting on 2 February 2023.

These spending plans were then incorporated into the Medium-Term Financial Plan of the PCC that covered the period 2023/24 to 2026/27 and was signed off in February 2023.

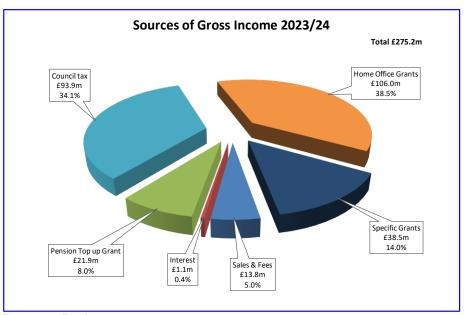
The Medium-Term Financial Plans for the PCC are available at www.norfolk-pcc.gov.uk

5. Financial Performance

Sources of Funding

The majority of police funding comes from the Government (Home Office and Ministry of Justice) in the form of general and specific grants. The remainder comes from council tax and fees and charges. The financing burden on local council taxpayers, as a percentage of funding, has steadily increased as Government grants have reduced.

The chart below shows the sources of revenue funding in 2023/24:



Revenue Budget

In February 2023, the PCC approved a net revenue budget for 2023/24 of £199.854m. The revenue budget was enhanced by the PCC's decision to increase the policing element of council tax for a Band D property by £15. This stood at £302.94 for 2023/24 (£288.00 2022/23).

Savings Plans

The Chief Constable has run a well-established and effective change programme over recent years. The programme is required to deal with the impact of funding settlements, spending challenges from inflation, increasing demand, the changing nature of crime, increasing legislative and regulatory cost pressures and ongoing investment in modernising the Constabulary through improved digital infrastructure and technology.

Savings plans of £3.1m were identified for 2023/24, and those savings have been achieved. The PCC and Chief Constable are jointly committed to providing the best possible policing service across Norfolk whilst at the same time increasing efficiency and reducing costs.

There is more information about the impact of the Home Office settlement for 2024/25 and what this means for the Constabulary over the medium-term in the Looking Forward section below.

Revenue Expenditure Compared to Budget

		Final	
	Budget	outturn	Variance
	£000	£000	£000
Constabulary	217,633	218,226	(593)
Office of the PCC	1,323	1,290	33
PCC commissioning	1,335	1,408	(73)
OPCC - grants	(20,587)	(20,587)	-
Net total contributions to / (from) earmarked reserves	-	(633)	633
Total Net Expenditure	199,704	199,704	-
Grants income	105,936	105,936	-
Precept income (before collection fund balance adjustment)	93,918	93,918	-
Transfer from/(to) general reserves	(150)	(150)	-

For budgeting purposes, the Revenue Budget is compiled and controlled as set out in the adjacent table.

2022/23		2023/24
£000		£000
193,718	Total Net Expenditure per Outturn Report	199,704
(3,310)	Revenue funding of capital	(5,184)
(2,614)	Minimum Revenue Provision (MRP)	(2,986)
17,691	Depreciation, amortisation and impairments	8,954
60,898	IAS 19 pension service costs (accounting basis)	23,348
(32,724)	Pension contributions (funding basis)	(35,952)
(117)	Movement on compensated absences accrual	55
756	Transfers from / (to) reserves	4,489
	(Gains) / losses from derecognition of financial assets	
-	carried at amortised cost	-
454	Interest received	1,082
(6,926)	Interest payable	(7,008)
227,827	Net Cost of Police Services	186,503

The Total Net Expenditure in the Revenue Budget table is different to the Net Cost of Services reported in the CIES (shown on page 15) which is prescribed by the Code.

The difference primarily relates to accounting adjustments required by the Code. The reconciliation between the two amounts is shown in the adjacent table.

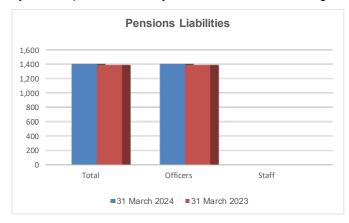
Capital Budget

The Capital Programme for 2023/24, including slippage from 2022/23 and inyear approvals, was £12.908m. Actual expenditure against this total was £9.172m. The under-spend of £3.737m was primarily due to re-profiling of major estates schemes, ICT refresh and replacement programmes and SARC improvements that are slipping into next financial year. Actual expenditure includes an amount of £0.355m relating to incidental and de-minimis expenditure, which is not capitalised in the financial statements but charged directly to the CIES. The Capital Programme was financed by government grants and contributions (£0.042m), revenue contributions (£5.184m), internal borrowing (£3.473m) and capital receipts (£0.118m).

Long Term Liabilities

Pension Liabilities

There are three separate pension schemes for police officers and one scheme for police staff. Although benefits from these schemes will not be payable until an officer or staff member retires, the PCC has a future commitment to make these payments and under International Accounting Standard 19 (IAS19), the PCC is required to account for this future commitment based on the full cost at the time of retirement. The future net pension liabilities of the PCC as calculated by an independent actuary are set out in the following chart:



These liabilities result in the Balance Sheet showing net overall liabilities of £1,381m at 31 March 2024, however, the financial position of the PCC remains

sound as these liabilities will be spread over many years.

The value of the LGPS pension fund assets is calculated by the actuary as part of the formal triennial valuation process, and rolled forward to the balance sheet date, allowing for any movements in the year. These movements include investment returns, which may be estimated where necessary.

Public Finance Initiative (PFI) Liabilities

The PCC is committed to making payments under a contract with a consortium for the use of Jubilee House, Operations and Communications Centre at Wymondham (OCC) until 2037. The actual level of payments is dependent on the availability of the site and the provision and delivery of services within. The contract, which is for a period of 35 years starting from 2001, has an option to purchase the property at open market value, or to negotiate with the PFI provider to extend the contract for up to a further 2 periods of 15 years, or of terminating the contract. At the year-end the PFI liability associated with the OCC amounted to £21.9m.

Six Police Investigation Centres (PICs) were opened during 2011. The contract is under a PFI arrangement for which Suffolk and Norfolk PCCs are committed to making payments under a 30-year contract with a consortium for their use. The actual level of payments is dependent on the availability of the site and provision and delivery of services within. At the end of this term the properties revert to the two PCCs. Norfolk and Suffolk have agreed to share the costs of these services on an agreed percentage in accordance with the total number of cells within the 6 properties located in the two Counties - this being Norfolk 58.2% and Suffolk 41.8%. There is also an arrangement with the Cambridgeshire PCC by which one third of the running costs of the Kings Lynn PIC are recharged to Cambridgeshire for their use of the cells. At the year-end Norfolk PCC's share of the PIC PFI liability amounted to £29.6m.

Reserves

As at 31 March 2024, the PCC has usable reserves of £17.704m which are available to support revenue and capital spending. These include a general reserve made up of earmarked balances of £12.373m (against which there are significant commitments), a general balance of £4.990m and unapplied capital grants of £0.341m. These reserves are not fully supported by cash balances, primarily due to capital expenditure in some prior years being financed from cash.

Treasury Management

The PCC has agreed a Treasury Management Strategy which complies with CIPFA guidance. During 2023/24, the PCC continued to borrow and/or invest available cash balances in accordance with cash flow forecasts, ensuring that prescribed policies with regard to security and liquidity were observed. The average level of investments for 2023/24 (including instant access balances) was £20.9m and the interest received against the budget of £0.379m was £1.079m. The overall return of 5.15% was 0.18% higher than the SONIA average of 4.97%.

Annual Governance Statement

The Accounts and Audit Regulations 2015 require the Annual Governance Statement (AGS) to accompany the Statements of Accounts. The AGS can be found on the PCC's website at www.norfolk-pcc.gov.uk

6. Non-Financial Performance

As has been the case in most police forces in England and Wales, crime reported to and recorded by Norfolk Constabulary has been affected by the Covid-19 pandemic and the resulting measures that were put in place across 2020 and 2021. In the 12 months to the end of March 2024 there were 59,299 recorded crimes, a decrease of 10% compared to the long-term average (65,900). There have been some variances in volumes across different crime types from 2022/23 to 2023/24. Decreases have been recorded in domestic abuse, serious sexual offences, child sexual abuse, hate crime, online crime and violence with injury. Considerable efforts continue to be made by officers and staff to encourage reporting from victims of 'hidden' crimes, and those from parts of the community which have not normally reported crime frequently. In addition, investments made by the Constabulary to ensure crime is recorded as accurately as possible continue to support our understanding of demand.

The Constabulary continues to prioritise services to vulnerable and at-risk victims, target perpetrators who cause the highest harm, continue robust operational responses to the threat of 'county lines' organised crime groups, tackle modern slavery, and target sexual crimes against adults and children. Collaborations with Suffolk Constabulary, the regional special operations unit

(ERSOU), ERIN and other Norfolk agencies and voluntary organisations, and investments in modern technologies such as automated number plate recognition, Rapid Video Response, mobile computing devices and body worn video cameras are critical parts of these responses.

Of note this year, after the successful rollout of the Community Support Units highlighted last year. The Horizons change team continues to develop evidence-based initiatives to reduce demand and improve efficiency enabling officers to spend more time engaging with communities and responding to local needs. This year has seen the development of an innovative MyTeam management information product which has significantly improved Norfolk Constabulary's ability to investigate volume crime. Norfolk is now consistently one of the top performing Constabularies for solving crime. The rate has increased from 1 in 7 crimes to nearly 1 in 5 crimes, and continues to improve month on month. In addition, workloads of officers in terms of the live investigations they are carrying has reduced enabling greater time for engagement, visibility and problem solving. As a result, public confidence in the Constabulary remains higher than the national average and both crime and anti-social behaviour has fallen.

The outgoing PCC published his Police, Crime and Community Safety during his term in office. Therefore, for the reporting year 2023-24 the PCC's six priorities for Norfolk's communities were:

- Sustaining Norfolk constabulary
- Visible and trusted policing
- Tackling crime
- Prevent offending
- Support victims
- Safer and stronger communities

The following table shows the 'year-end' position for some of the more easily available Police and Crime Plan key performance indicators where prior year data is available. Further details will be published in the PCC's Annual Report in the autumn.

Area	Indicator	2022/23	2023/24
Domestic Abuse	Number of crimes	13,027	10,739
	Solved rate	11%	12%
Serious Sexual Offences	Number of crimes	2,643	2,420
	Solved rate	8%	8%
Child Sexual Abuse	Number of crimes	1,526	1,281
	Solved rate	15%	14%
Hate Crime	Number of crimes	1,303	922
	Solved rate	16%	23%
Online Crime	Number of crimes	2,879	2,137
	Solved rate	10%	12%
Neighbourhood Crime	Number of crimes	9,747	8,809
	Solved rate	11%	13%
Violence With Injury	Number of crimes	8,640	8,196
	Solved rate	15%	18%
Call Handling	% 999 calls answered in 10 seconds	85%	92%
Emergency Response	% of emergencies responded to in target time	86%	83%
Road Safety	Number of KSI collisions	393	448

Demands on the Constabulary have changed in nature in recent years. Domestic abuse, serious sexual offences, child abuse, hate crime, online crime, neighborhood crime and violence with injury have decreased. In 2020/21, the onset of the Covid-19 pandemic impacted the demand recorded in some

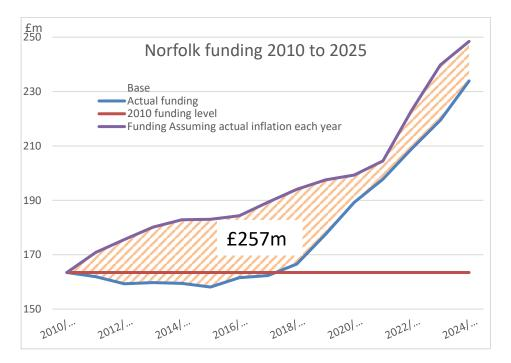
vulnerability crime types. A number of crime categories that have seen a reduction in volume are accompanied by increased solved rates, reflecting changing demand (solved rate increase in domestic abuse, hate crime, online crime and violence with injury). The Force continues to prioritise the most harmful crime types alongside initiatives that focus on community priorities such as rural crime and responding to emergencies. The Force's performance in call handling has improved to 92% in 2023/24 following a large amount of work to improve. Emergency response has declined which is likely to be linked with increasing 999 demand between 2022/23 and 2023/24.

7. Funding Settlement 2024/25 and beyond

Public sector funding has been constrained since 2010 and that has been no different for the police service. The chart below shows the impact of funding set against rises in inflation since 2010/11. The straight (red) line shows the level of funding at 2010/11 across all years as a baseline. The lower (blue) line of shape shows actual direct funding received by the constabulary from the main Home Office grant, precept from households in Norfolk plus all specific grants. The upper (purple) shaped line represents the level the funding would have been if in line with actual levels of inflation.

While the funding gap was closing through the national Uplift programme, recent levels of inflation have seen the constabulary funding once again falling behind in real terms. Since 2010/11 the constabulary has had to absorb £257m of inflationary pressures.

There are also a growing number of additional national regulatory requirements placed on the constabulary that eat into other productivity gains. For example, the requirement from the Forensic Services Regulator that all police forces must achieve a specific level of accreditation and comply with FSR Codes of practice. While the force understands why the requirement has been introduced, this has been a significant task requiring investment in terms of time and money and the cost and time of maintaining accreditation continues to put pressure on force resources.



It should be noted, that within this context, in its last force wide inspection, Norfolk Constabulary was judged as **Outstanding** for Good Use of Resources by His Majesty's Inspectorate of Constabulary and Fire and Rescue Services (HMICFRS). This assesses how efficiently the force uses the finite funds it receives, and how well the force understands the demands placed upon it both now and in the future. In response, every year cashable savings and efficiencies have been identified. The savings help to finance the demand pressures, cover inflation costs and balance the budget. By the 31st March 2024 the Constabulary has made savings of over £45m from their annual budgets.

Globally, economies around the world have suffered in recent years as a result of the Covid-19 pandemic, the exit from the European Union and the conflict in Ukraine and more recently in Gaza. This has resulted in surging and unprecedented increases in inflation. As a consequence, in order to get inflation under control, the Bank of England has increased interest rates to their highest levels since 2008, and this has increased the cost of borrowing. During 2023/24 inflation has gradually come down but, at the point of writing, the Bank of England has yet to reduce interest rates below the 5.25% base rate although they have

indicated a base rate reduction is likely to come as the economy stabilises.

The table below shows the 2024/25 police funding settlement compared to 2023/24. The increase of £9.3m is made up of £1.7m originally announced in the CSR21, £2.1m relating to an increase in the partial contribution to the 7% pay award 2023, £3.9m relating to funding to cover a mandatory increase in employer's contributions for the police officer pension scheme, and £1.6m to fund the costs for exceeding Norfolk's original Uplift allocation by an increase of 34 officers.

While the increase in funding is welcome, it partially covers the impact of pay and non-pay inflation, as well as funding increasing pension costs and means the constabulary has not had any extra funding for investment and has had to make additional savings to balance the budget.

	2023/24	2024/25	Varia	nce
	£000	£000	£000	%
Police Core Grant	96,632	102,384	5,752	5.95%
Ringfenced Grant (Uplift)	3,077	4,755	1,678	54.53%
Additional Recruitment (Uplift)	-	1,632	1,632	N/A
Legacy Council Tax Grants	9,305	9,305	0	0%
Pensions Grant	1,565	5,489	3,924	250.73%
Pay Award Grant**	3,692	ı	(3,692)	N/A
Total all Grants	114,271	123,565	9,294	8.13%

Increasing and maintaining police officer numbers to meet government Police Uplift Programme (PUP) targets through to at least 2024/25 means that savings requirements continue to have to be met from a significantly smaller proportion of our budget that excludes officer pay. The government funding for PUP for 2024/25 must be spent on the costs of recruiting officers, plus the additional costs that support recruitment, training, uniform provision, vehicles and the other back-office functions that make the recruitment and retention of officers possible. Therefore, this does not then help fund the additional pressures outlined previously.

Central funding for PUP means that officer numbers cannot be frozen or cut during this period as £6.387m of funding (shown in the above table) is linked to achieving the Uplift targets.

As part of the police settlement PCCs were given the flexibility to increase the precept by up to £13 per annum (19 pence per week at Band B / 25 pence at Band D) without the need to go to a referendum. Following a period of consultation with the public the PCC took the decision to raise the precept by the maximum allowed. By doing this, the PCC has been able to provide funding to balance the budget and help maintain current levels of service in the face of high levels of inflation.

However, the detailed settlement for forces only outlined detail for 2024/25. This leaves some uncertainty on the financial detail going forward, a general election will take place on 4 July 2024.

Given the ongoing global economic issues, and the significant pressure on inflationary costs, the prudent assumptions made in the MTFP are now even more appropriate. The Constabulary has now commenced the process of the new round of strategic financial planning, and will consult with the newly elected PCC throughout this process. There are no going concern issues as a result, as funding to police forces will continue, but there may be risks to the levels of service currently offered.

The PCC has published the Reserves Strategy and the Capital Strategy in the new MTFP for 2024/25 to 2027/28 and these can be found at the link below:

Police budget consultation Report to the Police and Crime Panel

The financial, economic and operational uncertainties and challenges will require the PCC and Constabulary to keep financial planning assumptions under constant review, to ensure that the financial position remains stable into the long-term and that increased efficiency is kept at the heart of these developments. The PCC and Constabulary are well equipped to meet these challenges.

Simon George, BA (Hons), MSc, ACMA, CPFA

Chief Finance Officer

Comprehensive Income and Expenditure Statement for the PCC for Norfolk Group for the year ended 31 March 2024

Net xpenditure	Income F	Gross cpenditure	Fy		Net expenditure	Income F	Gross Expenditure
2023/24	2023/24	2023/24	_,		2022/23	2022/23	2022/23
£000	£000	£000	Note		£000	£000	£000
2000	2000	2000	Noto	Division of service:	2000	2000	2000
186,690	(33,484)	220,174		Constabulary	214,011	(28,225)	242,237
(1,676)	(15,485)	13,809		Office of the PCC	12,307	(9,736)	22,043
1,489	(3,348)	4,837		PCC commissioning	1,508	(2,308)	3,817
186,503	(52,318)	238,820		Net cost of police services	227,827	(40,269)	268,096
	, , ,			Other operating expenditure:			
(21,930)	(21,930)	_	(i)	Home Office contribution to police pensions	(20,307)	(20,307)	-
189	-	189	.,	Loss / (profit) on disposal of fixed assets	126	-	126
(21,741)	(21,930)	189		, , , , , , , , , , , , , , , , , , ,	(20,181)	(20,307)	126
				Financing and investment income and expenditure:	•		
7,008	-	7,008		Interest payable and similar charges	6,926	-	6,926
63,763	-	63,763	16	Pensions interest cost	54,190	-	54,190
(1,082)	(1,082)	-		Interest and investment income	(454)	(454)	_
69,689	(1,082)	70,771			60,662	(454)	61,116
				Taxation and non-specific grant Income:			
(71,325)	(71,325)	-	7	General grants	(71,111)	(71,111)	-
(36)	(36)	-		Capital grants and contributions	(114)	(114)	-
(34,611)	(34,611)	-	7 (ii)	Former DLUHC funding	(34,492)	(34,492)	-
(94,054)	(94,054)	-	11	Precepts	(88,437)	(88,437)	
(200,026)	(200,026)	-			(194,154)	(194,154)	-
34,424				Deficit / (surplus) on the provision of services	74,154		
				Other comprehensive income and expenditure:			
674			13	(Surplus) / deficit on the revaluation of assets	(11,481)		
(14,306)			16	Remeasurements of the net defined benefit liability	(709,864)		
(13,632)					(721,345)		
20,792				Total comprehensive income and expenditure	(647,191)		

⁽i) Details within the Police Pension Fund Account Statement

⁽ii) DLUHC now known as MHCLG

Comprehensive Income and Expenditure Statement for the PCC for the year ended 31 March 2024

Page	Gross Expenditure		Net expenditure		E	Gross xpenditure		Net expenditure
Division of service:								
22,043 (9,736) 12,307 Office of the PCC 13,809 (15,485) (1,676) 3,817 (2,308) 1,508 PCC commissioning 4,837 (3,348) 1,1865 25,859 (12,044) 13,815 Net cost of police services before group funding 5 221,127 - 221,127 206,493 - 206,493 Intra-group funding 5 221,127 - 221,127 232,353 (12,044) 220,308 Net cost of police services 239,773 (18,833) 220,940 - Cycl, 3077 (20,307) Censor floritioution to police pensions (i) - (21,930) (21,930) 126 - 126 Loss / (profit) on disposal of fixed assets 189 - 189 126 - 126 Loss / (profit) on disposal of fixed assets 189 - 189 126 20,307 (20,301) Interest payable and similar charges 7,008 - 7,008 6,926 - 6,926 Interest payable and similar charg	£000	£000	£000	Division of complex.	Note	£000	£000	£000
3,817 (2,308) 1,508 PCC commissioning 4,837 (3,348) 1,480 25,859 (12,044) 13,815 Net cost of police services before group funding 5 221,127 - 221,127 233,353 (12,044) 220,308 Net cost of police services 239,773 (18,833) 220,940 Other operating expenditure: - (20,307) (20,307) (20,307) (20,307) (20,307) (20,307) (20,307) (20,181) Home Office contribution to police pensions (1) - (21,930) <	22.042	(0.726)	10 207			12 000	(45.405)	(4.676)
13,815		, ,				•	,	, ,
206,493 - 206,493 Intra-group funding 5 221,127 - 221,127 232,353 (12,044) 220,308 Net cost of police services 239,773 (18,833) 220,940 Other operating expenditure: - (20,307) (20,307) Home Office contribution to police pensions (i) - (21,930) (21,930) 126 2.0 126 Loss / (profit) on disposal of fixed assets 189 - 189 126 (20,307) (20,181) Financing and investment income and expenditure: 189 - 189 6,926 - 6,926 Interest payable and similar charges 7,008 - 7,008 6 - 6,926 Pensions interest cost 16 -		, ,				,		
232,353 (12,044) 220,308	•	(12,044)	•		E	•		. ,
Other operating expenditure: - (20,307) (20,307) Home Office contribution to police pensions (i) - (21,930) (21,930) 126 - 126 Loss / (profit) on disposal of fixed assets 189 - 189 126 (20,307) (20,181) Financing and investment income and expenditure: 189 (21,930) (21,741) 6,926 - 6,926 Interest payable and similar charges 7,008 - 7,008 68 - 6,826 Pensions interest cost 16 - - - - - (454) (454) Interest and investment income 16 -		(12 044)			5			
- (20,307) (20,307) Home Office contribution to police pensions (i) - (21,930) (21,930) 126 - 126 Loss / (profit) on disposal of fixed assets 189 - 189 126 (20,307) (20,1301) Loss / (profit) on disposal of fixed assets 189 c 189 126 (20,307) (20,1301) Loss / (profit) on disposal of fixed assets 189 c 189 126 (20,307) (20,1301) Total (21,300) 2 189 2 189 6,926 - 6,926 Interest payable and similar charges 7,008 - 7,008 6 - 6,826 Pensions interest cost 16 -	232,353	(12,044)	220,306	•		235,113	(10,033)	220,940
126 - 126 Loss / (profit) on disposal of fixed assets 189 - 189 189 121,930 121,741 189 121,930 121,741 189 121,930 121,741 189 121,930 121,741 189 121,930 121,741 189 121,930 121,741 189 121,930 121,741 189 121,930 121,741 189 121,930 121,741 189 121,930 121,741 189 121,930 121,741 189 121,930 121,741 189 121,930 121,741 189 121,930 121,741 189 121,930 121,741 189 121,930 121,741 189 121,930 121,741 189 121,930 121,741 189 121,930 121,741 189 121,930 121,93		(20, 307)	(20, 307)	. • .	/i\		(21.030)	(21.030)
126 (20,307) (20,181)	126	(20,307)	,	·	(1)	- 180	(21,930)	, ,
Financing and investment income and expenditure: 6,926		(20 307)		Loss / (profit) of disposal of fixed assets			(21 930)	
6,926 - 6,926 Interest payable and similar charges 7,008 - 7,008 68 - 68 Pensions interest cost 16 -	120	(20,007)	(20, 101)	Financing and investment income and expenditure:		100	(21,000)	(=1,7-1)
68 - 68 Pensions interest cost 16 - <td>6 926</td> <td>_</td> <td>6 926</td> <td>·</td> <td></td> <td>7 008</td> <td>_</td> <td>7 008</td>	6 926	_	6 926	·		7 008	_	7 008
- (454) (454) Interest and investment income - (1,082) (1,082) 6,994 (454) 6,540 Taxation and non-specific grant income: - (71,111) (71,111) General grants 7 - (71,325) (71,325) - (71,325) - (71,325) - (71,325) - (71,325) - (71,325) - (71,325) - (71,325) - (71,325) - (71,325) - (71,325) - (71,325) - (36) - (36) - (36) - (36) - (36) - (36) - (36) - (36) - (34,611) - (34,611) - (34,611) - (34,611) - (34,611) - (34,611) - (34,611) - (34,611) - (34,611) - (34,611) - (34,611) - (34,611) - (34,611) - (34,611) - (34,611) - (34,611) - (34,611) - (34,611) <td>•</td> <td>_</td> <td>•</td> <td></td> <td>16</td> <td>-</td> <td>_</td> <td>-</td>	•	_	•		16	-	_	-
6,994 (454) 6,540 7,008 (1,082) 5,926 Taxation and non-specific grant income: - (71,111) (71,111) General grants 7 - (71,325) (71,325) - (114) (114) Capital grants and contributions - (36) (36) - (34,492) Former DLUHC funding 7 (ii) - (34,611) (34,611) - (88,437) (88,437) Precepts 11 - (94,054) (94,054) - (194,154) (194,154) - (200,026) (200,026) - 12,513 Deficit / (surplus) on the provision of services 5,098 Other comprehensive income and expenditure: (11,481) (Surplus) / deficit on the revaluation of assets 13 674 (2,651) Remeasurements of the net defined benefit liability 16 37 (14,132) 711 711	-	(454)				_	(1.082)	(1.082)
Taxation and non-specific grant income:	6,994	, ,	· ,			7,008	,	
- (114) (114) Capital grants and contributions - (36) (36) - (34,492) (34,492) Former DLUHC funding 7 (ii) - (34,611) (34,611) - (88,437) (88,437) Precepts 11 - (94,054) (94,054) - (194,154) (194,154) - (200,026) (200,026) - 12,513 Deficit / (surplus) on the provision of services 5,098 - Other comprehensive income and expenditure: - (11,481) (Surplus) / deficit on the revaluation of assets 13 674 - (2,651) Remeasurements of the net defined benefit liability 16 37 - (14,132)	•	,	•	Taxation and non-specific grant income:		,	, ,	,
- (34,492) (34,492) Former DLUHC funding 7 (ii) - (34,611) (34,611) - (88,437) (88,437) Precepts 11 - (94,054) (94,054) - (194,154) (194,154) Deficit / (surplus) on the provision of services 5,098 - Other comprehensive income and expenditure: - (11,481) (Surplus) / deficit on the revaluation of assets 13 674 - (2,651) Remeasurements of the net defined benefit liability 16 37 - (14,132)	-	(71,111)	(71,111)	General grants	7	-	(71,325)	(71,325)
- (88,437) (88,437) Precepts 11 - (94,054) (94,054) - (194,154) (194,154) - (200,026) (200,026) (200,026) Other comprehensive income and expenditure: (11,481) (Surplus) / deficit on the revaluation of assets 13 674 (2,651) Remeasurements of the net defined benefit liability 16 37 (14,132) 711	-	(114)	(114)	Capital grants and contributions		-	(36)	(36)
- (194,154) (194,154) - (200,026) (200,026) 12,513 Deficit / (surplus) on the provision of services 5,098 Other comprehensive income and expenditure: (11,481) (Surplus) / deficit on the revaluation of assets 13 674 (2,651) Remeasurements of the net defined benefit liability 16 37 (14,132) 711	-	(34,492)	(34,492)	Former DLUHC funding	7 (ii)	-	(34,611)	(34,611)
12,513 Deficit / (surplus) on the provision of services5,098Other comprehensive income and expenditure:(11,481)(Surplus) / deficit on the revaluation of assets13674(2,651)Remeasurements of the net defined benefit liability1637(14,132)711	_	(88,437)	(88,437)	Precepts	11	-	(94,054)	(94,054)
Other comprehensive income and expenditure: (11,481) (Surplus) / deficit on the revaluation of assets (2,651) Remeasurements of the net defined benefit liability 16 37 (14,132)	-	(194,154)	(194,154)			-	(200,026)	(200,026)
(11,481)(Surplus) / deficit on the revaluation of assets13674(2,651)Remeasurements of the net defined benefit liability1637(14,132)711			12,513	Deficit / (surplus) on the provision of services				5,098
(2,651)Remeasurements of the net defined benefit liability1637(14,132)711				Other comprehensive income and expenditure:				
(14,132) 711			(11,481)	(Surplus) / deficit on the revaluation of assets	13			674
			(2,651)	Remeasurements of the net defined benefit liability	16			37
(1,618) Total comprehensive income and expenditure 5,809			(14,132)					711
			(1,618)	Total comprehensive income and expenditure				5,809

Balance Sheet for the PCC for Norfolk Group and the PCC for Norfolk as at 31 March 2024

Group	PCC				Group	PCC
31 March	31 March			_	31 March	31 March
2023	2023				2024	2024
£000	£000		Notes	•	£000	£000
106,225	106,225	Property, plant and equipment	13		104,731	104,731
2,058	2,058	Intangible assets	13		2,343	2,343
 108,282	108,282	Total long term assets			107,074	107,074
700	700				704	704
788	788	Inventories			764	764
· ·	07.050	Short term debtors, prepayments & deferred	40		·	07.000
27,256	27,256	costs	18		27,623	27,623
1,175	1,175	Cash and cash equivalents	19		6,109	6,109
2,000	2,000	Short term investments	17		-	-
492	492	Assets held for sale	20		582	582
31,711	31,711	Current assets			35,079	35,079
139,994	139,994	TOTAL ASSETS			142,153	142,153
(00.004)	(00.000)				(0= 0.4.1)	(0.4.000)
(23,661)	(22,202)	Short-term creditors and accruals	21		(25,911)	(24,398)
(1,402)	(1,402)	Short term borrowing	23		(10,700)	(10,700)
(1,605)	(1,605)	Provisions	25		(2,317)	(2,317)
(60)	(60)	Short term grants receipts in advance			(50)	(50)
(1,910)	(1,910)	PFI liabilities	15		(2,042)	(2,042)
(28,638)	(27,179)	Current liabilities			(41,020)	(39,507)
(1,389,469)	(5)	Pension liability	16		(1,404,392)	-
(30,453)	(30,453)	Long term borrowing	23		(28, 136)	(28, 136)
(51,540)	(51,540)	PFI liabilities	15		(49,499)	(49,499)
(3)	(3)	Grants receipts in advance			(7)	(7)
(1,471,465)	(82,001)	Long term liabilities			(1,482,034)	(77,642)
(1,500,103)	(109,181)	TOTAL LIABILITIES			(1,523,054)	(117,148)
(1,360,110)	30,812	NET ASSETS / (LIABILITIES)			(1,380,902)	25,005
22,049	22,048	Usable reserves	(ii)		17,704	17,704
(1,382,159)	8,764	Unusable reserves	28		(1,398,606)	7,301
(1,360,110)	30,812	TOTAL RESERVES			(1,380,902)	25,005

These audited statements replace those issued on 31 May 2024

Simon George, BA (Hons), MSc, ACMA, CPFA

Chief Finance Officer 26 February 2025

(iii) Details within the Movement in Reserves Statement

Movement in Reserves Statement for the PCC for Norfolk Group

		General	Capital	Capital		Total	_ , .
		Fund	•	Grants		Unusable	Total
· - · · · · · · · · · · · · · · · · · ·		Balance			Reserves	Reserves	Reserves
Year Ended 31 March 2024	Note	£000	£000	£000		£000	£000
Balance at 1 April 2023		21,702	-	347	22,049	(1,382,159)	(1,360,110)
Movement in reserves during 2023/24							
Surplus or (deficit) on provision of services (accounting basis)	(iii)	(34,424)	-	-	(34,424)	-	(34,424)
Other comprehensive income and expenditure	(iii)	-	-	-	-	13,632	13,632
Total comprehensive income and expenditure		(34,424)	-	-	(34,424)	13,632	(20,792)
Amortisation of intangible assets	13	878	-	-	878	(878)	-
Depreciation on property, plant and equipment	13	7,517	-	-	7,517	(7,517)	-
Revaluation losses on property, plant and equipment	13	560	-	-	560	(560)	-
Capital grants and contributions credited to the CIES	(iii)	(36)	-	36	-	-	-
Application of capital grants from unapplied account		-	-	(42)	(42)	42	-
Net gain or loss on the sale of non-current assets	(iii)	189	118	-	306	(306)	-
Difference between IAS 19 pension costs and those calculated							
in accordance with statutory requirements		51,159	-	-	51,159	(51,159)	-
Movement on the Collection Fund Adjustment Account		(137)	-	-	(137)	137	-
Capital expenditure charged to the General Fund Balance	14	(5,184)	-	-	(5,184)	5,184	-
Statutory provision for the repayment of debt	14	(2,986)	-	-	(2,986)	2,986	-
Contribution to the Police Pension Fund	(iii)	(21,930)	-	-	(21,930)	21,930	-
Movement on the Compensated Absences Account		55	-	-	55	(55)	-
Use of capital receipts to fund asset purchases		-	(118)	-	(118)	118	-
Adjustments between accounting basis and funding basis under regulations		30,085	-	(6)	30,079	(30,079)	-
Increase / (decrease) in year		(4,339)	-	(6)	(4,345)	(16,447)	(20,792)
Balance at 31 March 2024		17,363	-	341	17,704	(1,398,606)	(1,380,902)

(iv) Details within the Comprehensive Income and Expenditure Statement

Year Ended 31 March 2023	Note	General Fund Balance £000	•	£000	Usable Reserves £000	Total Unusable Reserves £000	Total Reserves £000
Balance at 1 April 2022		22,458	-	434	22,891	(2,030,193)	(2,007,302)
Movement in reserves during 2022/23							
Surplus or (deficit) on provision of services (accounting basis)	(iii)	(74,154)	_	_	(74,154)	_	(74,154)
Other comprehensive income and expenditure	(iii)	-	-	-	-	721,345	721,345
Total comprehensive income and expenditure	, ,	(74,154)	-	-	(74,154)	721,345	647,191
Amortisation of intangible assets	13	518	_	_	518	(518)	_
Depreciation on property, plant and equipment	13	7,463	_	_	7,463	(7,463)	_
Revaluation losses on property, plant and equipment	13	9,710	_	_	9,710	(7, 4 00) (9,710)	_
Capital grants and contributions credited to the CIES	(iii)	(114)	_	114	-	(0,7.10)	_
Application of capital grants from unapplied account	(,	-	_	(201)	(201)	201	_
Net gain or loss on the sale of non-current assets	(iii)	126	270	(20.)	396	(396)	-
Difference between IAS 19 pension costs and those calculated	()	0				(333)	
in accordance with statutory requirements		82,364	_	_	82,364	(82,364)	-
Movement on the Collection Fund Adjustment Account		(321)	_	-	(321)	321	_
Capital expenditure charged to the General Fund Balance	14	(3,310)	_	-	(3,310)	3,310	-
Statutory provision for the repayment of debt	14	(2,614)	_	-	(2,614)	2,614	-
Contribution to the Police Pension Fund	(iii)	(20,307)	-	-	(20,307)	20,307	-
Movement on the Compensated Absences Account	()	(117)	-	-	(117)	117	-
Use of capital receipts to fund asset purchases		-	(270)	-	(270)	270	-
Adjustments between accounting basis and funding basis under regulations		73,398	-	(87)	73,311	(73,311)	-
Increase / (decrease) in year		(756)	-	(87)	(843)	648,034	647,191
•							
Balance at 31 March 2023		21,702	-	347	22,049	(1,382,159)	(1,360,110)

Movement in Reserves Statement for the PCC for Norfolk

Year Ended 31 March 2024	Note	General Fund Balance £000	Capital Receipts Reserve £000	Capital Grants Unapplied £000	Usable		Total Reserves £000
Balance at 1 April 2023		21,700	-	347	22,048	8,764	30,813
Movement in reserves during 2023/24							
Surplus or (deficit) on provision of services (accounting basis)	(iii)	(5,098)	_	-	(5,098)	-	(5,098)
Other comprehensive income and expenditure	(iii)	-	-	-	-	(711)	(711)
Total comprehensive income and expenditure	,	(5,098)	-	-	(5,098)	(711)	(5,809)
Amortisation of intangible assets	13	878	_	_	878	(878)	_
Depreciation on property, plant and equipment	13	7,517	_	_	7,517	(575) (7,517)	_
Revaluation losses on property, plant and equipment	13	560	_	_	560	(7,517) (560)	_
Capital grants and contributions credited to the CIES	(iii)	(36)	_	36	-	-	_
Application of capital grants from unapplied account	()	-	_	(42)	(42)	42	_
Net gain or loss on the sale of non-current assets	(iii)	189	118	(' <i>-</i>)	306	(306)	_
Difference between IAS 19 pension costs and those calculated	()	100	110		000	(000)	
in accordance with statutory requirements		(41)	_	_	(41)	41	_
Movement on the Collection Fund Adjustment Account		(137)	_	_	(137)	137	_
Capital expenditure charged to the General Fund Balance	14	(5,184)	_	_	(5,184)	5,184	_
Statutory provision for the repayment of debt	14	(2,986)	_	_	(2,986)	2,986	_
Use of capital receipts to fund asset purchases		-	(118)	_	(118)	118	_
Adjustments between accounting basis and funding basis under regulations		760	-	(6)	754	(754)	_
Increase / (decrease) in year		(4,339)	-	(6)	(4,345)	(1,465)	(5,808)
		(-,)		(9)	(-, - 10)	(1,130)	(-,)
Balance at 31 March 2024		17,361	-	341	17,704	7,301	25,005

		General Fund	Capital Receipts	Capital Grants	Usable	Unusable	Total
Voor Ended 24 March 2022	Note	Balance	Reserve	Unapplied			Reserves
Year Ended 31 March 2023	Note	£000 22,458	£000	£000 434	£000 22,892		
Balance at 1 April 2022		22,430	-	434	22,092	6,304	29,196
Movement in reserves during 2022/23							
Surplus or (deficit) on provision of services (accounting basis)	(iii)	(12,513)	-	-	(12,513)	-	(12,513)
Other comprehensive income and expenditure	(iii)	-	-	-	-	14,132	14,132
Total comprehensive income and expenditure		(12,513)	-	-	(12,513)	14,132	1,618
Amortisation of intangible assets	13	518	-	-	518	(518)	-
Depreciation on property, plant and equipment	13	7,463	-	-	7,463	(7,463)	-
Revaluation losses on property, plant and equipment	13	9,710	-	-	9,710	(9,710)	-
Capital grants and contributions credited to the CIES	(iii)	(114)	-	114	-	-	-
Application of capital grants from unapplied account		-	-	(201)	(201)	201	-
Net gain or loss on the sale of non-current assets	(iii)	126	270	-	396	(396)	-
Difference between IAS 19 pension costs and those calculated							
in accordance with statutory requirements		302	-	-	302	(302)	-
Movement on the Collection Fund Adjustment Account		(321)	-	-	(321)	321	-
Capital expenditure charged to the General Fund Balance	14	(3,310)	-	-	(3,310)	3,310	-
Statutory provision for the repayment of debt	14	(2,614)	-	-	(2,614)	2,614	-
Use of capital receipts to fund asset purchases		-	(270)	-	(270)	270	-
Adjustments between accounting basis and funding basis under regulations		11,759	-	(87)	11,672	(11,672)	-
Increase / (decrease) in year		(754)	-	(87)	(841)	2,459	1,619
Balance at 31 March 2023		21,700	-	347	22,048	8,764	30,813

Cash Flow Statement for the PCC for Norfolk Group and PCC for Norfolk For the year ended 31 March 2024

	Group 2022/23 £000	PCC 2022/23 £000		Note	Group 2023/24 £000	PCC 2023/24 £000
	(74,154)	(12,513)	Net surplus/(deficit) on the provision of services	(iii)	(34,424)	(5,098)
	76,547	14,909	Adjustment for non cash or cash equivalent movements	22	40,780	11,455
_	(114)	(114)	(iii)	(36)	(36)	
	2,279	2,281	Net cash flows from operating activities		6,320	6,321
			Investing activities			
	(11,518)	(11,518)	Purchase of non current assets		(8,351)	(8,351)
	(14,000)	(14,000)	Purchase of short-term or long term investments		(22,000)	(22,000)
	270	270	Proceeds from the sale of non currents assets		118	118
_	14,000	14,000	Proceeds from short-term or long-term investments		24,000	24,000
	(11,248)	(11,248)	Net cash flows from investing activities		(6,234)	(6,234)
			Financing activities			
	-	-	Cash receipts of short and long-term borrowing		8,063	8,063
	114	114	Other receipts from financing activities		36	36
			Cash payments for the reduction of outstanding liabilities relating			
	(1,770)	(1,770)	to finance leases and on balance sheet PFI contracts		(1,910)	(1,910)
_	(1,617)	(1,617)	Repayments of short and long-term borrowing		(1,341)	(1,341)
	(3,272)	(3,272)	Net cash flows from financing activities		4,847	4,847
	(12,241)	(12,240)	Net increase or (decrease) in cash and cash equivalents		4,934	4,934
	13,416	13,416	Cash and cash equivalents at the beginning of the reporting period	19	1,176	1,176
_	1,176	1,175	Cash and cash equivalents at the end of the reporting period	19	6,109	6,109

Expenditure and Funding Analysis for the PCC for Norfolk Group

The Expenditure and Funding Analysis is a note to the Financial Statements, however it is positioned here as it provides a link from the figures reported in the Narrative Report to the CIES.

Net Expenditure Chargeable to the General Fund Balances	Adjustments between Funding and Accounting Basis	Net Expenditure in the CIES 2022/23		Net Expenditure Chargeable to the General Fund Balances	Adjustments between Funding and Accounting Basis	Net Expenditure in the CIES 2023/24
£000	£000	£000	Group Position	£000	£000	£000
			Year ended 31 March			
186,188	27,823	214,011	Constabulary	199,198	(12,508)	186,690
(5,618)	17,925	12,307	Office of the PCC	(10,590)	8,913	(1,676)
1,508	-	1,508	PCC commissioning	1,489	-	1,489
182,078	45,748	227,827	Net cost of police services	190,097	(3,595)	186,503
(181,322)	27,649	(153,673)	Other income and expenditure	(185,758)	33,680	(152,078)
756	73,398	74,154	Deficit/(surplus) on the provision of services	4,339	30,085	34,424
22,458			Opening general fund balance at 1 April	21,702		
21,702			Closing general fund balance at 31 March	17,363		

Expenditure and Funding Analysis for the PCC for Norfolk

Net Expenditure Chargeable to the General Fund Balances	Adjustments between Funding and Accounting Basis	Net Expenditure in the CIES 2022/23		Net Expenditure Chargeable to the General Fund Balances		Net Expenditure in the CIES 2023/24
£000	£000	£000	Office of the PCC	£000	£000	£000
			Year ended 31 March			
(5,618)	17,925	12,307	Office of the PCC	(10,590)	8,913	(1,676)
1,508	-	1,508	PCC commissioning	1,489	-	1,489
206,493	-	206,493	Intra-group funding	221,127	-	221,127
202,383	17,925	220,308	Net cost of police services	212,026	8,913	220,940
(201,629)	(6,166)	(207,795)	Other income and expenditure	(207,688)	(8,154)	(215,841)
754	11,759	12,513	Deficit/(surplus) on the provision of services	4,339	760	5,098
22,458			Opening general fund balance at 1 April	21,702		
21,702		•	Closing general fund balance at 31 March	17,362		

Notes to the Financial Statements for the PCC for Norfolk Group and PCC for Norfolk Contents

1.	Accounting Policies	28
2.	Accounting Standards That Have Been Issued But Have Not Yet Been Adopted	39
3.	Critical Judgements in Applying Accounting Policies	40
4.	Assumptions Made About the Future and Other Major Sources of Estimation Uncertainty	42
5.	Intra group Funding Arrangement Between the PCC and Chief Constable	43
6.	Notes to the Expenditure and Funding Analysis	44
7.	Government Grants	46
8.	Employees' Remuneration	47
9.	Related Party Transactions	48
10.	Collaborative Arrangements	49
11.	Council Tax	51
12.	External Audit Fees	52
13.	Non-Current Assets	53
14.	Financing of Capital Expenditure	56
15.	Private Finance Initiative	57
16.	Retirement Benefits	59
17.	Short-Term Investments	66
18.	Debtors, Prepayments and Deferred Costs	67
19.	Cash and Cash Equivalents	67
20.	Assets Held for Sale	68
21.	Creditors	68
22.	Reconciliation of Revenue Cash Flow	69
23.	Reconciliation of Liabilities Arising from Financing Activities	70
24.	Contingent Liabilities	70

26. Leases	72
27. Earmarked Balances within the General Fund	
EGI GIRGORIC NEGEL VEG	
29. Financial Instruments	
30. Events After the Reporting Period	
31. Capital Commitments	
32. Going Concern	

1. Accounting Policies

General principles

The Statement of Accounts summarises the Group's transactions for the 2023/24 financial year and its position at the year-end of 31 March 2024. The Group is required to prepare an annual Statement of Accounts by the Accounts and Audit Regulations 2015, which those Regulations require to be prepared in accordance with proper accounting practices. Those practices primarily comprise the Code supported by International Financial Reporting Standards (IFRS).

The accounting convention adopted in the Statement of Accounts is principally historical cost, modified by the revaluation of certain categories of non-current assets and financial instruments.

Cost recognition and intra-group adjustment

Refer to Note 5 for further details.

Recognition of working capital

The Scheme of Governance and Consent sets out the roles and responsibilities of the Police and Crime Commissioner and the Chief Constable, and also includes the Financial Regulations and Contract Standing Orders. As per these governance documents all contracts and bank accounts are in the name of the PCC. No consent has been granted to the Chief Constable to open bank accounts or hold cash or associated working capital assets or liabilities. This means that all cash, assets and liabilities in relation to working capital are the responsibility of the PCC, with all the control and risk also residing with the PCC. To this end, all working capital is shown in the accounts of the PCC and the Group.

Accruals of income and expenditure

Activity is accounted for in the year that it takes place, not in the financial period in which cash payments are paid or received.

Cash and cash equivalents

Cash is cash in hand and deposits with any financial institution repayable without penalty on notice of not more than 24 hours. Cash equivalents are investments that mature in 3 months or less from the date of acquisition and that are readily convertible to known amounts of cash with insignificant risk of change in value.

Debtors and creditors

Revenue and capital transactions are included in the accounts on an accruals basis. Where goods and services are ordered and delivered by the year-end, the actual or estimated value of the order is accrued. With the exception of purchasing system generated accruals, a de-minimis level of £1,000 is set for year-end accruals of purchase invoices, except where they relate to grant funded items, where no de-minimis is used. Other classes of accrual are reviewed to identify their magnitude. Where the inclusion or omission of an accrual would not have a material impact on the Statement of Accounts, either individually or cumulatively, it is omitted.

Charges to the Comprehensive Income and Expenditure Statement (CIES) for Non-Current Assets

Net cost of policing of the PCC is debited with the following amounts to record the cost of holding non-current assets during the year:

- Depreciation attributable to the assets.
- Revaluation and impairment losses on assets where there are no accumulated gains in the Revaluation Reserve against which they can be written off.
- Amortisation of intangible assets.

The PCC is not required to raise council tax to fund depreciation, revaluation, impairment losses or amortisation. However, it is required to make an annual contribution from revenue, the Minimum Revenue Provision (MRP), towards the reduction in the overall borrowing requirement (represented by the Capital Financing Requirement) equal to an amount calculated on a prudent basis determined by the PCC in accordance with statutory guidance.

Depreciation, amortisation, and revaluation and impairment losses are reversed from the General Fund and charged to the Capital Adjustment Account via the Movement in Reserves Statement (MiRS). MRP is charged to the General Fund along with any Revenue Funding of Capital and credited to the Capital Adjustment Account via the MIRS.

Guidance issued under the Local Authorities (Capital Finance and Accounting) (England) (Amendment) Regulations 2008 enables authorities to calculate an amount of MRP, which they consider to be prudent. For capital expenditure incurred from 2008/09, the PCC has approved calculating the MRP using the Option 3 method, which results in MRP being charged over the related assets' useful life.

Property, plant and equipment

Assets that have physical substance and are held for use in the production or supply of goods or services, for rental to others, or for administrative purposes and that are expected to be used during more than one financial year are classified as property, plant and equipment.

Recognition

Expenditure on the acquisition, creation or enhancement of property, plant and equipment is capitalised on an accruals basis, provided that it is probable that the future economic benefits or service potential associated with the item will flow to the Group and the cost of the item can be measured reliably. Expenditure that maintains but does not add to an asset's potential to deliver future economic benefits or service potential (i.e. repairs and maintenance) is charged as an expense when it is incurred.

All expenditure on the acquisition, creation or enhancement and disposal of noncurrent assets is capitalised subject to a de-minimis threshold of £10,000. Expenditure below this amount on an individual asset is treated as revenue, with the following exceptions:

- Desktop and laptop computers and tablets
- Monitors
- Widespread replacement of communication devices
- Servers
- Software licences
- Radios
- Firearms including TASERs
- Vehicles with a life exceeding 12 months
- Annual Assets (projects incurring expenditure throughout the year which are not classified as assets under construction)
- Where government grant funding has been sought and received for specific expenditure on the assumption that both the grant and expenditure are treated as capital

Measurement

Assets are initially measured at cost, comprising:

- The purchase price
- Any costs attributable to bringing the asset to the location and condition necessary for it to be capable of operating in the manner intended by management

• The initial estimate of the costs of dismantling and removing the item and restoring the site on which it is located

The Group does not capitalise borrowing costs incurred on the acquisition or construction of non-current assets.

The cost of assets acquired other than by purchase is deemed to be fair value, unless the acquisition does not have commercial substance (i.e. it will not lead to a variation in the cash flows of the Group). In the latter case, where an asset is acquired via an exchange, the cost of the acquisition is the carrying amount of the asset given up by the Group.

Donated assets are measured initially at fair value. The difference between fair value and any consideration paid is credited to the Taxation and Non-Specific Grant Income line of the CIES, unless the donation has been made conditionally. Until conditions are satisfied, the gain is held in the Donated Assets Account. Where gains are credited to the CIES, they are reversed out of the General Fund Balance to the Capital Adjustment Account in the MIRS.

Assets are then carried in the Balance Sheet using the following measurement bases:

- Assets under construction historic cost until the asset is live (assets under construction are not depreciated).
- Surplus assets the current value measurement base is fair value, estimated at highest and best use from a market participant's perspective.
- All other assets fair value, determined as the amount that would be paid for the asset in its existing use (existing use value – EUV).
- Where there is no market-based evidence of fair value because of the specialist nature of an asset, depreciated replacement cost (DRC) is used as an estimate of fair value.
- Where non-property assets have short useful lives or low values (or both), depreciated historical cost basis is used as a proxy for fair value.

Assets included in the Balance Sheet at fair value are revalued sufficiently regularly to ensure that their carrying amount is not materially different from their fair value at the year-end, but as a minimum every five years. Increases in valuations are matched by credits to the Revaluation Reserve to recognise unrealised gains. Exceptionally, gains might be credited to the CIES where they arise from the reversal of a loss previously charged to a service.

Where decreases in value are identified, they are accounted for in the following way:

- Where there is a balance of revaluation gains for the asset in the Revaluation Reserve, the carrying amount of the asset is written down against that balance (up to the amount of the accumulated gains).
- Where there is no balance in the Revaluation Reserve, or an insufficient balance, the carrying amount of the asset is written down against the net cost of policing of the PCC in the CIES.

The Revaluation Reserve contains revaluation gains recognised since 1 April 2007 only, the date of its formal implementation. Gains arising before that date have been consolidated into the Capital Adjustment Account.

Impairment

Assets are assessed at each year-end as to whether there is any indication that an asset may be impaired. Where indications exist and any possible differences are estimated to be material, the recoverable amount of the asset is estimated and, where this is less than the carrying amount of the asset, an impairment loss is recognised for the shortfall.

Where impairment losses are identified, they are accounted for in the following way:

- Where there is a balance of revaluation gains for the asset in the Revaluation Reserve, the carrying amount of the asset is written down against that balance (up to the amount of the accumulated gains).
- Where there is no balance in the Revaluation Reserve or an insufficient balance, the carrying amount of the asset is written down against the relevant service line(s) in the CIES.

Where an impairment loss is reversed subsequently, the reversal is credited to the relevant service lines in the CIES, up to the amount of the original loss, adjusted for depreciation that would have been charged if the loss had not been recognised.

Depreciation

Depreciation is provided for on all property, plant and equipment assets by the systematic allocation of their depreciable amounts over their useful lives. An exception is made for assets without a determinable finite useful life (i.e., freehold land) and assets that are not yet available for use (i.e., assets under construction).

Depreciation is calculated on the following bases:

- Buildings straight-line allocation over the useful life of the property as estimated by the valuer.
- Vehicles, plant and equipment straight-line allocation over the useful life of the asset.

The Code requires that where a property, plant and equipment asset has major components whose cost is significant in relation to the total cost of the item, the components are depreciated separately, where the remaining asset life is significantly different for identifiable components, unless it can be proved that the impact on the Group's Statement of Accounts is not material. The Group has assessed the cumulative impact of component accounting. As a result, the Group applies component accounting prospectively to assets that have a valuation in excess of £2m unless there is clear evidence that this would lead to a material misstatement in the Group's Financial Statements.

Revaluation gains are also depreciated, with an amount equal to the difference between current value depreciation charged on assets and the depreciation that would have been chargeable based on their historical cost being transferred each year from the Revaluation Reserve to the Capital Adjustment Account.

Depreciation or amortisation is charged in both the year of acquisition and disposal of an asset on a pro rata basis. Depreciation or amortisation is charged once an asset is in service and consuming economic benefit.

Disposals and Non-Current Assets Held for Sale

When it becomes probable that the carrying amount of an asset will be recovered principally through a sale transaction rather than through its continuing use, it is reclassified as an Asset Held for Sale. The asset is revalued immediately before reclassification, on the basis relevant to the asset class prior to reclassification, and then carried at the lower of this amount and fair value less costs to sell. Where there is a subsequent decrease to fair value less costs to sell, the loss is posted to the Other Operating Expenditure line in the CIES. Gains in fair value are recognised only up to the amount of any previous losses recognised in the Surplus or Deficit on Provision of Services. Depreciation is not charged on Assets Held for Sale.

If assets no longer meet the criteria to be classified as Assets Held for Sale, they are reclassified back to non-current assets and valued at the lower of their carrying amount before they were classified as held for sale; adjusted for depreciation, amortisation or revaluations that would have been recognised had they not been classified as Held for Sale, and their recoverable amount at the date of the decision not to sell.

Assets that are to be abandoned or scrapped are not reclassified as Assets Held for Sale.

When an asset is disposed of or decommissioned, the carrying amount of the asset in the Balance Sheet (whether property, plant and equipment or Assets Held for Sale) is written off to the Other Operating Expenditure line in the CIES as part of the gain or loss on disposal. Receipts from disposals (if any) are credited to the same line in the CIES also as part of the gain or loss on disposal (i.e. netted off against the carrying value of the asset at the time of disposal). Any revaluation gains accumulated for the asset in the Revaluation Reserve are transferred to the Capital Adjustment Account.

Amounts received for a disposal are categorised as capital receipts and are to be credited to the Capital Receipts Reserve, and can then only be used for new capital investment, or set aside to reduce the PCC's underlying need to borrow (the capital financing requirement). Receipts are appropriated to the Reserve from the General Fund Balance in the MIRS.

The written-off value of disposals is not a charge against council tax, as the cost of non-current assets is fully provided for under separate arrangements for capital financing. Amounts are appropriated to the Capital Adjustment Account from the General Fund Balance in the MIRS.

Fair Value Measurement

The Group measures some of its non-financial assets such as surplus assets and investment properties at fair value on each reporting date. Fair value is the price that would be received to sell an asset or paid to transfer a liability in an orderly transaction between market participants at the measurement date. The fair value measurement assumes that the transaction to sell the asset or transfer the liability takes place either:

- a) In the principal market for the asset or liability, or
- b) In the absence of a principal market, in the most advantageous market for the asset or liability

The Group measures the fair value of an asset or liability using the assumptions that market participants would use when pricing the asset or liability, assuming that market participants act in their economic best interest.

When measuring the fair value of a non-financial asset, the Group takes into account a market participant's ability to generate economic benefits by using the asset in its highest and best use or by selling it to another market participant that would use the asset in its highest and best use.

The Group uses valuation techniques that are appropriate in the circumstances and for which sufficient data is available, maximising the use of relevant observable inputs and minimising the use of unobservable inputs.

Inputs to the valuation techniques in respect of assets and liabilities for which fair value is measured or disclosed in the Group's financial statements are categorised within the fair value hierarchy, as follows:

- Level 1 quoted prices (unadjusted) in active markets for identical assets or liabilities that the Group can access at the measurement date.
- Level 2 inputs other than quoted prices included within Level 1 that are observable for the asset or liability, either directly or indirectly.
- Level 3 unobservable inputs for the asset or liability.

Intangible assets

Expenditure on non-monetary assets that do not have physical substance but are controlled by the Group as a result of past events (e.g. software licences) is capitalised when it is expected that future economic benefits or service potential will flow from the intangible asset to the Group.

Internally generated assets are capitalised where it is demonstrable that the project is technically feasible and is intended to be completed (with adequate resources being available) and the Group will be able to generate future economic benefits or deliver service potential by being able to sell or use the asset. Expenditure is capitalised where it can be measured reliably as attributable to the asset and restricted to that incurred during the development phase. Research expenditure is not capitalised.

Expenditure on the development of websites is not capitalised if the website is solely or primarily intended to promote or advertise the PCC or Group's services.

Intangible assets are measured initially at cost. Amounts are only revalued where the fair value of the assets held by the Group can be determined by reference to an active market. In practice, no intangible asset held by the Group meets this criterion, and they are therefore carried at amortised cost.

The depreciable amount of a finite intangible asset is amortised over its useful life and charged to the net cost of policing of the PCC in the CIES. An asset is tested for impairment whenever there is an indication that the asset might be impaired – any losses recognised are posted to the net cost of policing of the PCC in the CIES. Any gain or loss arising on the disposal or abandonment of an intangible asset is posted to the Other Operating Expenditure line in the CIES.

Where expenditure on intangible assets qualifies as capital expenditure for statutory purposes, amortisation, impairment losses and disposal gains and losses are not permitted to have an impact on the General Fund Balance. The gains and losses are therefore reversed out of the General Fund Balance in the MIRS and posted to the Capital Adjustment Account and the Capital Receipts Reserve.

Council Tax

Billing authorities act as agents, collecting council tax on behalf of the major preceptors, which includes the PCC. Billing authorities are required by statute to maintain a separate fund (i.e. the Collection Fund) for the collection and distribution of amounts due in respect of council tax. Under the legislative framework for the Collection Fund, billing authorities and major preceptors share proportionately the risks and rewards that the amount of council tax collected could be less or more than predicted.

The council tax income included in the CIES is the PCC's share of accrued income for the year. However, regulations determine the amount of council tax that must be included in the PCC's General Fund. Therefore, the difference between the income included in the CIES and the amount required by regulation to be credited to the General Fund is taken to the Collection Fund Adjustment Account and included as a reconciling item in the MIRS. The Balance Sheet includes the PCC's share of the end of year balances in respect of council tax relating to arrears, impairment allowances for doubtful debts, overpayments and prepayments and appeals.

Where debtor balances for the above are identified as impaired because of a likelihood arising from a past event that payments due under the statutory arrangements will not be made, the asset is written down and a charge made to the Financing and Investment Income and Expenditure line in the CIES. The impairment loss is measured as the difference between the carrying amount and the revised future cash flows.

Employee benefits

Benefits payable during employment

Salaries, wages and employment-related payments are recognised in the period in which the service is received from employees. An accrual is made for the cost of annual leave entitlements earned by employees but not taken before the year end. The accrual is made at the most recent wage and salary rates applicable.

Termination benefits

Termination benefits are amounts payable as a result of a decision by the entity to terminate an employee's employment before the normal retirement date or an employee's decision to accept voluntary redundancy in exchange for those benefits and are charged on an accruals basis to the appropriate service segment or, where applicable, to a corporate service segment at the earlier of when the entity can no longer withdraw the offer of those benefits or when the entity recognises costs for a restructuring. Where termination benefits involve the enhancement of pensions, statutory provisions require the General Fund Balance to be charged with the amount payable by the entity to the pension fund or pensioner in the year, not the amount calculated according to the relevant accounting standards. In the MIRS, appropriations are required to and from the Pensions Reserve to remove the notional debits and credits for pension enhancement termination benefits and replace them with debits for the cash paid to the pension fund and pensioners and any such amounts payable but unpaid at the year-end.

Post-employment benefits

Officers have the option of joining the Police Pension Scheme 2015. Civilian employees have the option of joining the Local Government Pension Scheme (LGPS), administered by Norfolk County Council. All of the schemes provide defined benefits to members (retirement lump sums and pensions), earned as employees work for the Constabulary and the Office of the Police and Crime Commissioner, and all of the schemes are accounted for as defined benefit schemes.

The liabilities attributable to the Group of all four schemes are included in the Balance Sheet on an actuarial basis using the projected unit credit method, i.e. an assessment of the future payments that will be made in relation to retirement benefits (including injury benefits on the Police Schemes) earned to date by officers and employees, based on assumptions about mortality rates, employee turnover rates etc., and projections of earnings for current officers and employees.

Liabilities are discounted to their value at current prices, using a discount rate specified each year by the actuaries.

The assets of the LGPS attributable to the Group are included in the Balance Sheet at their fair value as follows:

- Quoted securities current bid price.
- Unquoted securities professional estimate.

- Unitised securities current bid price.
- Property market value.

All three of the police schemes are unfunded and therefore do not have any assets. Benefits are funded from the contributions made by currently serving officers and a notional employer's contribution paid from the general fund; any shortfall is partially topped up by a grant from the Home Office.

The change in the net pensions' liability is analysed into six components:

- Current service cost the increase in liabilities as a result of years of service earned this year, it is debited to the net cost of policing in the CIES. The current service cost is based on the latest available actuarial valuation.
- Past service cost the increase in liabilities arising from current year decisions whose effect relates to years of service earned in earlier years.
 Past service costs are debited to the net cost of policing in the CIES.
- Interest cost the expected increase in the present value of liabilities during the year as they move one year closer to being paid. It is charged to the Financing and Investment Income and Expenditure line in the CIES. The interest cost is based on the discount rate and the present value of the scheme liabilities at the beginning of the period.
- The return on plan assets excluding amounts included in net interest on the net defined benefit liability (asset) – charged to the Pensions Reserve as Other Comprehensive Income and Expenditure.
- Actuarial gains and losses changes in the net pensions liability that arise because events have not coincided with assumptions made at the last actuarial valuation or because the actuaries have updated their assumptions. They are charged to the Pensions Reserve as Other Comprehensive Income and Expenditure.
- Contributions paid to the four pension funds cash paid as employer's contributions to the pension fund in settlement of liabilities. These are not accounted for as an expense.

In relation to retirement benefits, statutory provisions require the General Fund Balance to be charged with the amounts payable by the Group to the pension fund or directly to pensioners in the year, not the amount calculated according to the relevant accounting standards. This means that in the MIRS there are appropriations to and from the Pensions Reserve to remove the notional debits and credits for retirement benefits and replace them with debits for the cash paid to the pension fund and pensioners and any such amounts payable but unpaid at the year-end. The negative balance that arises on the Pension Reserve

thereby measures the beneficial impact on the General Fund of being required to account for retirement benefits on the basis of cash flows rather than as benefits are earned by employees.

Discretionary Benefits

The Group has restricted powers to make discretionary awards of retirement benefits in the event of early retirements. Any liabilities estimated to arise as a result of an award to any member of staff (including injury awards for police officers) are accrued in the year of the decision to make the award and accounted for using the same policies as are applied to the Local Government Pension Scheme.

The Group makes payments to police officers in relation to injury awards, and the expected injury awards for active members are valued on an actuarial basis.

Events after the reporting period

Events after the reporting period are those events, both favourable and unfavourable, that occur between the end of the reporting period and the date when the Statement of Accounts is authorised for issue. Two types of events can be identified.

- Those that provide evidence of conditions that existed at the end of the reporting period. The Statement of Accounts is adjusted to reflect such events.
- Those that are indicative of conditions that arose after the reporting period. The Statement of Accounts is not adjusted to reflect such events. However, where a category of events would have a material effect, disclosure is made in the notes of the nature of the events and their estimated financial effect.

Events taking place after the date of authorisation for issue are not reflected in the Statement of Accounts.

Financial Instruments

Financial Liabilities

Financial liabilities are recognised on the Balance Sheet when the PCC becomes a party to the contractual provisions of a financial instrument and are initially measured at fair value and carried at their amortised cost. Annual charges to the CIES for interest payable are based on the carrying amount of the liability, multiplied by the effective rate of interest for the instrument. The effective interest

rate is the rate that exactly discounts estimated future cash payments over the life of the instrument to the amount at which it was originally recognised.

For the borrowings that the PCC has, this means that the amount presented in the Balance Sheet is the outstanding principal repayable (plus accrued interest) and interest charged to the CIES is the amount payable for the year according to the loan agreement.

Financial Assets

Financial assets are classified based on a classification and measurement approach that reflects the business model for holding the financial assets and their cashflow characteristics. There are three main classes of financial assets measured at:

- Amortised cost
- Fair value through profit or loss (FVPL), and
- Fair value through other comprehensive income (FVOCI)

The PCC's business model is to hold investments to collect contractual cash flows. Financial assets are therefore classified as amortised cost, except for those whose contractual payments are not solely payment of principal and interest (i.e. where the cash flows do not take the form of a basic debt instrument).

Financial Assets Measured at Amortised Cost

Financial assets measured at amortised cost are recognised on the Balance Sheet when the PCC becomes a party to the contractual provisions of a financial instrument and are initially measured at fair value. They are subsequently measured at their amortised cost. Annual credits to the Financing and Investment Income and Expenditure line in the CIES for interest receivable are based on the carrying amount of the asset multiplied by the effective rate of interest for the instrument. For most of the financial assets held by the PCC, this means that the amount presented in the Balance Sheet is the outstanding principal receivable (plus accrued interest) and interest credited to the CIES is the amount receivable for the year in the loan agreement.

Any gains and losses that arise on the derecognition of an asset are credited or debited to the Financing and Investment Income and Expenditure line in the CIES.

Expected Credit Loss Model

The PCC recognises expected credit losses on all of its financial assets held at amortised cost, either on a 12-month or lifetime basis. The expected credit loss model also applies to lease receivables and contract assets. Only lifetime losses are recognised for trade receivables (debtors) held by the PCC.

Impairment losses are calculated to reflect the expectation that the future cash flows might not take place because the borrower could default on their obligations. Credit risk plays a crucial part in assessing losses. Where risk has increased significantly since an instrument was initially recognised, losses are assessed on a lifetime basis. Where risk has not increased significantly or remains low, losses are assessed on the basis of 12-month expected losses.

Government grants and contributions

All government grants are received in the name of the PCC. However, where grants and contributions are specific to expenditure incurred by the Chief Constable, they are recorded as income within the Chief Constable's accounts. Whether paid on account, by instalments or in arrears, government grants and third-party contributions and donations are recognised as due to the Group when there is reasonable assurance that:

- The Group will comply with the conditions attached to the payments, and
- The grants or contributions will be received.

Amounts recognised as due to the Group are not credited to the CIES until conditions attaching to the grant or contribution have been satisfied. Conditions are stipulations that specify that the future economic benefits or service potential embodied in the asset acquired using the grant or contribution are required to be consumed by the recipient as specified, or future economic benefits or service potential must be returned to the transferor.

Monies advanced as grants and contributions for which conditions have not been satisfied are carried in the Balance Sheet within creditors as government grants received in advance. When conditions are satisfied, the grant or contribution is credited to the relevant service line (attributable revenue grants / contributions) or Taxation and Non-Specific Grant Income (non-ring-fenced revenue grants and all capital grants) in the CIES.

Where capital grants are credited to the CIES, they are reversed out of the General Fund balance in the MIRS. Where the grant has yet to be used to finance capital expenditure, it is posted to the Capital Grants Unapplied Account. Where it has been applied, it is posted to the Capital Adjustment Account.

Investment policy

The PCC works closely with its external treasury advisors Link Treasury Services to determine the criteria for high quality institutions. The criteria for providing a pool of high-quality investment counterparties for inclusion on the PCC's 'Approved Authorised Counterparty List' is provided below:

• UK Banks which have the following minimum ratings from at least one of the three credit rating agencies:

UK Banks	Fitch	Standard & Poors	Moody's
Short Term Ratings	F1	A-1	P-1
Long Term Ratings	A-	A-	A3

 Non-UK Banks domiciled in a country which has a minimum sovereign rating of AA+ and have the following minimum ratings from at least one of the three credit rating agencies:

Non-UK Banks	Fitch	Standard & Poors	Moody's
Short Term Ratings	F1+	A-1+	P-1
Long Term Ratings	AA-	AA-	Aa3

- Part Nationalised UK Banks;
- The PCC's Corporate Banker (Barclays Bank) if the credit ratings of the PCC's Corporate Banker fall below the minimum criteria for UK Banks above, then cash balances held with that bank will be for account operation purposes only and balances will be minimised in terms of monetary size and time;
- Building Societies (which meet the minimum ratings criteria for UK Banks);
- Money Market Funds (which are rated AAA by at least one of the three major rating agencies);
- UK Government:
- Local Authorities, PCCs etc.

All cash invested by the PCC in 2023/24 was in Sterling deposits invested with banks and other institutions in accordance with the Approved Authorised Counterparty List.

Joint operations and joint assets

Joint operations are activities undertaken by the PCC or the Chief Constable in conjunction with other bodies, which involve the use of the assets and resources

of the Group or the other body, rather than the establishment of a separate entity. The Group recognises on the PCC Balance Sheet the assets that it controls and the liabilities that it incurs and debits and credits the relevant CIES with its share of the expenditure incurred and income earned from the activity of the operation.

Joint assets are items of property, plant and equipment that are jointly controlled by the Group and other bodies, with the assets being used to obtain benefits for these bodies. The joint operation does not involve the establishment of a separate entity. The Group accounts for only its share of the joint assets, and the liabilities and expenses that it incurs on its own behalf or jointly with others in respect of its interest in the arrangement.

Leases

Leases are classified as finance leases where the terms of the lease transfer substantially all the risks and rewards incidental to ownership of the property, plant or equipment from the lessor to the lessee. All other leases are classified as operating leases.

Where a lease covers both land and buildings, the land and buildings elements are considered separately for classification.

Arrangements that do not have the legal status of a lease but convey a right to use an asset in return for payment are accounted for under this policy where fulfilment of the arrangement is dependent on the use of specific assets.

The PCC as Lessee

Finance Leases

Property, plant and equipment held under finance leases is recognised on the Balance Sheet at the commencement of the lease at its fair value measured at the lease's inception (or the present value of the minimum lease payments, if lower). The asset recognised is matched by a liability for the obligation to pay the lessor. Initial direct costs of the PCC are added to the carrying amount of the asset. Premiums paid on entry into a lease are applied to writing down the lease liability. Contingent rents are charged as expenses in the periods in which they are incurred.

Lease payments are apportioned between:

- A charge for the acquisition of the interest in the property, plant or equipment – applied to write down the lease liability, and
- A finance charge (debited to the Financing and Investment Income and Expenditure line in the CIES).

Property, plant and equipment recognised under finance leases is accounted for using the policies applied generally to such assets, subject to depreciation being charged over the lease term if this is shorter than the asset's estimated useful life (where ownership of the asset does not transfer to the PCC at the end of the lease period).

The PCC is not required to raise council tax to cover depreciation or revaluation and impairment losses arising on leased assets. Instead, a prudent annual contribution is made from revenue funds toward the deemed capital investment in accordance with statutory requirements. Depreciation and revaluation and impairment losses are therefore substituted by a revenue contribution in the General Fund Balance, by way of an adjusting transaction with the Capital Adjustment Account in the MIRS for the difference between the two.

Operating Leases

Rentals paid under operating leases are charged to the CIES as an expense of the services benefiting from use of the leased property, plant or equipment.

The PCC as Lessor

Where the PCC grants an operating lease over a property or an item of plant and equipment, the asset is retained in the Balance Sheet. Rental income is credited to the net cost of policing line in the CIES. Initial direct costs incurred in negotiating and arranging the lease are added to the carrying amount of the relevant asset and charged as an expense over the lease term on the same basis as rental income.

Private Finance Initiative (PFI) and similar contracts

PFI and similar contracts are agreements to receive services, where the responsibility for making available the property, plant and equipment needed to provide the services passes to the PFI contractor. As the Group is deemed to control the services that are provided under its PFI schemes, and for the Police Investigation Centres (PICs) ownership of the property, plant and equipment will pass to the Group at the end of the contracts for no additional charge, the Group carries the assets used under the contracts on its Balance Sheet as part of Property, Plant and Equipment.

The original recognition of these assets at fair value (based on the cost to purchase the property, plant and equipment) was balanced by the recognition of a liability for amounts due to the scheme operator to pay for the capital investment. The liability was written down by the initial contribution.

Non-current assets recognised on the Balance Sheet are revalued and depreciated in the same way as property, plant and equipment owned by the Group.

The amounts payable to the PFI operators each year are analysed into five elements:

- Fair value of the services received during the year debited to the Chief Constable's net cost of policing in the CIES.
- Finance cost an interest charge on the outstanding Balance Sheet liability, debited to the Financing and Investment Income and Expenditure line in the CIES.
- Contingent rent increases in the amount to be paid for the property arising during the contract, debited to the Financing and Investment Income and Expenditure line in the CIES.
- Payment towards liability applied to write down the Balance Sheet liability towards the PFI operator (the profile of write-downs is calculated using the same principles as for a finance lease).
- Lifecycle replacement costs these are included as part of the unitary payment such that the supplier absorbs any peaks and troughs throughout the life of the contract.

Provisions

Provisions are made where an event has taken place that gives the Group a legal or constructive obligation that probably requires settlement by a transfer of economic benefits or service potential, and a reliable estimate can be made of the amount of the obligation. For instance, the Group may be involved in a court case that could eventually result in the making of a settlement or the payment of compensation.

Provisions are charged as an expense to the appropriate service line in the CIES in the year that the Group becomes aware of the obligation, and are measured at the best estimate at the balance sheet date of the expenditure required to settle the obligation, taking into account relevant risks and uncertainties.

When payments are eventually made, they are charged to the provision carried in the Balance Sheet. Estimated settlements are reviewed at the end of each financial year – where it becomes less than probable that a transfer of economic benefits will now be required (or a lower settlement than anticipated is made), the provision is reversed and credited back to the relevant service line.

Where some or all of the payment required to settle a provision is expected to be recovered from another party (e.g. from an insurance claim), this is only recognised as income for the relevant service if it is virtually certain that reimbursement will be received if the Group settles the obligation.

The insurance claims provision is maintained to meet the liabilities for claims received but for which the timing and/or the amount of the liability is uncertain. The Group self-insures part of the third party, motor and employer's liability risks. External insurers provide cover for large individual claims and to cap the total claims which have to be met from the provision in any insurance year. Charges are made to revenue to cover the external premiums and the estimated liabilities which will not be met by external insurers. Liability claims may be received several years after the event and can take many years to settle.

Contingent Liabilities

A contingent liability arises where an event has taken place that gives the Group a possible obligation whose existence will only be confirmed by the occurrence or otherwise of uncertain future events not wholly within the control of the Group. Contingent liabilities also arise in circumstances where a provision would otherwise be made but either it is not probable that an outflow of resources will be required or the amount of the obligation cannot be measured reliably.

Contingent liabilities are not recognised in the Balance Sheet but disclosed in a note to the accounts.

Reserves

The Group sets aside specific amounts as reserves for future policy purposes or to cover contingencies. Reserves are created by appropriating amounts out of the General Fund Balance in the MIRS. When expenditure to be financed from a reserve is incurred, it is charged to the appropriate service in that year to score against the Surplus or Deficit on the Provision of Services in the CIES. The reserve is then appropriated back into the General Fund Balance in the MIRS so that there is no net charge against council tax for the expenditure.

Certain reserves are kept to manage the accounting processes for non-current assets, financial instruments, retirement and employee benefits and do not represent usable resources for the PCC – these reserves are explained in the following paragraphs:

Revaluation Reserve

This reserve records the accumulated gains on non-current assets arising from increases in value, as a result of inflation or other factors (to the extent that these gains have not been consumed by subsequent downward movements in value). The reserve is also debited with amounts equal to the part of depreciation

charges on assets that has been incurred, only because the asset has been revalued. The balance on this reserve for assets disposed is written out to the Capital Adjustment Account. The overall balance on this reserve thus represents the amount by which the current value of non-current assets carried in the Balance Sheet is greater because they are carried at revalued amounts rather than depreciated historic cost.

Capital Adjustment Account

This account accumulates (on the debit side) the write-down of the historical costs of non-current assets as they are consumed by depreciation and impairments or written off on disposal. It accumulates (on the credit side) the resources that have been set aside to finance capital expenditure. The balance on this account represents timing differences between the amount of the historical cost of the non-current assets that have been consumed and the amount that has been financed in accordance with statutory requirements.

Pension Reserve

The Pension Reserve absorbs the timing differences arising from the different arrangements for accounting for post-employment benefits and for funding benefits in accordance with the statutory provisions. The PCC accounts for post-employment benefits in the CIES as the benefits are earned by employees accruing years of service, updating the liabilities recognised to reflect inflation, changing assumptions and investment returns on any resources set aside to meet the costs. However, statutory arrangements require benefits earned to be financed as the PCC and Chief Constable make employer's contributions to pension funds or eventually pay any pensions for which they are directly responsible. The debit balance on the Pensions Reserve therefore shows a substantial shortfall between the benefits earned by past and current employees and the resources the PCC and Chief Constable have set aside to meet them. The statutory arrangements will ensure that funding will have been set aside by the time the benefits come to be paid.

Value Added Tax

VAT payable is included as an expense or capitalised only to the extent that it is not recoverable from Her Majesty's Revenue and Customs. VAT receivable is excluded from income. Where the VAT is irrecoverable it is included in the relevant service line of the Group's CIES, or if the expenditure relates to an asset, is capitalised as part of the value of that asset. Irrecoverable VAT is VAT charged which under legislation is not reclaimable (e.g., purchase of command platform vehicles).

Going Concern

The Code stipulates that the financial statements of local authorities can only be discontinued under statutory prescription and therefore shall be prepared on a going concern basis. This assumption is made because local authorities carry out functions essential to the local community, and cannot be created or dissolved without statutory prescription. Transfers of services under combinations of public sector bodies do not negate the presumption that the financial statements shall be prepared on a going concern basis of accounting. However, in order to assist External Audit with establishing their going concern conclusion, a review of going concern is carried out by management. Refer to section 7 of the narrative report and Note 32 for detail of this review.

2. Accounting Standards That Have Been Issued But Have Not Yet Been Adopted

The Financial Statements have been prepared in accordance with the Code, which is based on International Financial Reporting Standards (IFRSs).

The amendments required to be adopted under the 2024/25 Code are:

- **IFRS 16** *Leases* issued in January 2016
- Classification of Liabilities as Current or Non-current (Amendments to IAS 1) issued in January 2020. The amendments:
 - Specify that an entity's right to defer settlement must exist at the end of the reporting period
 - Clarify that classification is unaffected by management's intentions or expectations about whether the entity will exercise its right to defer settlement
 - o Clarify how lending conditions affect classification, and
 - Clarify requirements for classifying liabilities an entity will or may settle by issuing its own equity instruments
- Lease Liability in a Sale and Leaseback (Amendments to IFRS 16) issued in September 2022. The amendments to IFRS 16 add subsequent measurement requirements for sale and leaseback transactions.
- Non-current Liabilities with Covenants (Amendments to IAS 1) issued in October 2022. The amendments improved the information an entity provides when its right to defer settlement of a liability for at least 12 months is subject to compliance with covenants.
- International Tax Reform: Pillar Two Model Rules (Amendments to IAS
 12) issued in May 2023. Pillar Two applies to multinational groups with a minimum level of turnover. The amendments introduced:
 - A temporary exception to the requirements to recognise and disclose information about deferred tax assets and liabilities related to Pillar Two income taxes, and
 - o Targeted disclosure requirements for affected entities.

- Supplier Finance Arrangements (Amendments to IAS 7 and IFRS 7)
 issued in May 2023. The amendments require an entity to provide additional
 disclosures about its supplier finance arrangements. The IASB developed the
 new requirements to provide users of financial statements with information to
 enable them to:
 - Assess how supplier finance arrangements affect an entity's liabilities and cash flows, and
 - Understand the effect of supplier finance arrangements on an entity's exposure to liquidity risk and how the entity might be affected if the arrangements were no longer available to it.

Note that this is based on the current position as agreed by CIPFA/LASAAC but the Code has not yet been subject to full due process so this might be subject to change.

Application of the Standards referred to above, as adopted by the Code, is required by 1 April 2024, and these standards will be initially adopted as at 1 April 2024, where applicable. The Code requires changes in accounting policy to be applied retrospectively unless alternative transitional arrangements are specified in the Code.

Aside from the first item, **IFRS 16 Leases**, it is not expected that the adoption of any of the standards listed above will have a material effect on the 2024/25 financial statements. The next three items provide clarifications but are not likely to have a significant impact on the amounts anticipated to be reported in the financial statements. There will be limited application of the last two items.

The adoption of IFRS 16 from 1 April 2024 will result in changes to the accounting treatment of a number of leases. It is estimated that there will be the following additions to the balance sheet:

- £1,104k Property, plant and equipment land and buildings (right of use assets)
- £153k current creditors (lease liabilities)
- £575k non-current creditors (lease liabilities)
- £376k non-current provision (lease dismantling costs)

3. Critical Judgements in Applying Accounting Policies

In applying the accounting policies set out in Note 1, the PCC has had to make certain judgements about complex transactions or those involving uncertainty about future events. The critical judgements made in the statement of accounts are:

- The budget is set by the PCC and provides the Chief Constable with the authority to incur expenditure. There are still uncertainties about the future funding beyond 2024/25 in regard of what the PCC will receive from the government and the limitations around the precept. The PCC and the Chief Constable are working together to mitigate the impact of the funding gap emerging over the period of the Medium-Term Financial Plan, the impact of which will be realised in the budget set by the PCC.
- The allocation of transactions and balances between the PCC and the Chief Constable has been set out in the Narrative Report to these accounts.
- The PCC has taken over the obligations arising from the PFI contracts entered into by the former Police Authority. One 30-year PFI contract was for the provision of newly built Police Investigation Centres, title to the assets will be retained by the PCCs of both Norfolk and Suffolk on completion of the contract. The other 35-year contract was for the provision of the Operations and Communications Centre at Wymondham. Associated assets have been capitalised and treated "on Balance Sheet" as required by IFRS.
- The PCC for Norfolk has a significant number of assets including those under Private Finance Initiatives (PFI) arrangements. The PCC has the responsibility, control and risk in terms of the provision of those assets. Consequently, a critical judgement has been made to show any connected grant funding (e.g. for the PFI), and the capital and financing costs of the provision of those assets in the PCC accounts. As the Chief Constable utilises the assets on a day-to-day basis, the officers and staff of the Chief Constable have responsibility for the consumables, heating and lighting and so forth. Consequently, these costs are shown in the Chief Constable accounts including the service charges element of the PFI.

- Costs of pension arrangements require estimates assessed by independent qualified actuaries regarding future cash flows that will arise under the scheme liabilities. The assumptions underlying the valuation used for IAS19 reporting are the responsibility of the Group as advised by the actuaries. The financial assumptions are largely prescribed at any point and reflect market expectations at the reporting date. Assumptions are also made around the life expectancy of the UK population.
- In respect of the LGPS police staff pension costs, separate actuarial valuations have been carried out to provide the accounting entries for the PCC and the Chief Constable in 2023/24 and are reflected in the financial statements.
- Under accounting standards, an asset ceiling may be applied to the surplus on the pension fund. This limits the surplus recognised in the accounts to the present value of any economic benefits available in the form of either refunds from the plan or reductions in future contributions to the plan. However, as the Employer has no unconditional right to a refund from the Fund, there is therefore no economic benefit available as a refund, so a judgment has been made to limit the surplus recognised in the accounts to the present value of reductions in future contributions.
- Establishing the valuation of operational and residential properties. Depreciation is a calculation based on asset value and expected useful lives of the assets. If the useful life of an asset is reduced then the depreciation charge to the CIES will increase. The PCC monitors the useful life of assets to identify where any changes to the depreciation charge are required during the year.
- To improve the efficient use of publicly owned buildings, the PCC and other local government bodies engage in the shared use of key sites. This includes fire stations, where sites have been redeveloped to accommodate police stations and offices. The PCC has made significant financial contributions to these development projects. Rights to access the land and shared areas are granted through leasehold arrangements. Many of the leases contain options to break by both parties at regular dates throughout the lease terms and as such are classified as operating leases for accounting purposes. The capital contributions made by the PCC are however protected by clauses that require the lessor to repay to the lessee the capital contributions made, less depreciation, in the event of the lessor issuing a break notice. The PCC therefore receives the full benefit of the contributions made, either by use of the asset

PCC for Norfolk 40 Notes to the Financial Statements

throughout the full term of the lease or by way of a repayment of the contribution made. As such the contributions to the redevelopments made are de facto assets and have been capitalised and depreciated over the full lease term as there is no current intention by the PCC to issue an early option to break notice. As the value and associated cash flow of these assets are linked to the depreciated historic cost, the valuers consider depreciated historic cost as an appropriate proxy for current value.

4. Assumptions Made About the Future and Other Major Sources of Estimation Uncertainty

Pensions Liability

Estimation of the net liability to pay pensions depends on a number of complex judgements relating to the discount rate used, the rate at which salaries are projected to increase, changes in retirement ages, mortality rates and expected returns on pension fund assets. A firm of consulting actuaries is engaged to provide the PCC with expert advice about the assumptions to be applied. The effects on the net pensions liability of changes in individual assumptions can be measured. For instance, a 0.5% decrease in the discount rate assumption would result in an increase in the pension liability of £144.8m.

The value of the LGPS pension fund assets is calculated by the actuary as part of the formal triennial valuation process, and rolled forward to the balance sheet date, allowing for any movements in the year. These movements include investment returns, which may be estimated where necessary. However, the figure incorporates actual returns for the year ending March 2024.

Property, Plant and Equipment

The value of land and property together with the asset lives are obtained from the PCC's appointed external valuers (NPS). The PCC relies upon the experience and knowledge of the valuer using the Royal Institute of Chartered Surveyors (RICS) *Appraisal and Valuation Manual* to provide a fair value under IAS16. The carrying value of land and buildings (excluding assets under construction and held for sale) at the Balance Sheet date was as follows:

Land £18.3m Property £69.4m

Property valuations are prepared on a five year rolling basis, however to ensure there is no material difference between the carrying value and current value, major assets are valued on an annual basis.

Properties are not held for profit or sale, nor are they held as security against financial borrowing, therefore valuation uncertainty around estimates does not result in significant risk to the Constabulary.

Although the valuation estimate is based on the valuer's professional judgement, the following table shows the impact of an overall percentage fall in asset valuations on the balance sheet and CIES.

	-	Impact of a percentage drop in asset valuations				
	1% £000	20% £000				
Change in the carrying value of assets	(876)	(8,761)	(17,522)			
Change in the revaluation reserve	(777)	(7,488)	(14,440)			
Additional charge to Other Comprehensive Income and Expenditure in the CIES	99	1,274	3,083			

Insurance Provisions

Insurance provisions are made where there is an expected financial settlement or an incurrence of cost. Estimations are predicated on a worse case basis on information to hand at 31 March 2024. In many cases, actual costs turn out less than the carrying provision, however in some cases settlement and costs turn out to be higher than the carrying provision as more information regarding an event becomes available.

PCC for Norfolk 42 Notes to the Financial Statements

5. Intra group Funding Arrangement Between the PCC and Chief Constable

The background and principles that underpin the accounting arrangements and create the need for an intra-group adjustment have been set out in the Narrative Report.

The PCC received all funding on behalf of the Group; at no time, under the current arrangements, does the Chief Constable hold any cash or reserves. However, it is felt that to accurately represent the substance of the financial impact of the day-to-day control exercised by the Chief Constable over policing it is necessary to capture the costs associated with this activity in the Chief Constable's CIES. A consequence of this is that the employment liabilities associated with police officers and police staff are also contained in the Chief Constable's CIES and the accumulative balances are held on the Chief Constable's Balance Sheet. All other assets and liabilities are held on the PCC's Balance Sheet.

Whilst no actual cash changes hands the PCC has undertaken to fund the resources consumed by the Chief Constable. The PCC effectively makes all payments from the Police Fund. To reflect this position in the Accounts, funding from the PCC offsets cost of service expenditure contained in the Chief Constable's CIES. This intra-group adjustment is mirrored in the PCC's CIES. The financial impact associated with the costs of the employment liabilities are carried on the balance sheet in accordance with the Code and added to the carrying value of the Pensions Liability and Accumulated Absences Liability.

PCC for Norfolk

Notes to the Financial Statements

6. Notes to the Expenditure and Funding Analysis

Adjustments between the CIES and the General Fund – Group

Adjustment N for Capital	_	Other	Total diustments	Adjustment for Capital	Net Change for the	Other Differences	Total Adjustments
Purposes	Pensions djustments		2022/23	Purposes			2023/24
£000	£000	£000	£000 Group Position	£000	£000	£000	£000
- 17.691	27,940 234	(117)	27,823 Constabulary 17,925 Office of the PCC	- 8.954	(12,563) (41)	55	(12,508) 8,913
17,691	28,174	(117)	45,748 Net Cost of Police Services	8,954	(12,604)	55	(3,595)
(5,913)	33,883	(321)	27,649 Other income and expenditure	(8,017)	41,833	(137)	33,680
11,778	62,058	(438)	Difference between General Fund Deficit/(Surple 73,398 & CIES Deficit/(Surplus)	us) 937	29,230	(82)	30,085

Adjustments between the CIES and the General Fund – PCC

Adjustment for Capital	•	Other Differences	Total Adjustments		Adjustment for Capital	Net Change for the	Other Differences	Total Adjustments
Purposes	Pensions		2022/23		Purposes	Pensions		2023/24
4	Adjustments					Adjustments		
£000	£000	£000	£000 (Office of the PCC	£000	£000	£000	£000
17,691	234	-	17,925 (Office of the PCC	8,954	(41)	-	8,913
17,691	234	-	17,925 I	Net Cost of Police Services	8,954	(41)	-	8,913
(5,913)	68	(321)	(6,166)	Other income and expenditure	(8,017)	-	(137)	(8,154)
				Difference between General Fund Deficit/(Surplus)				
11,778	302	(321)		& CIES Deficit/(Surplus)	937	(41)	(137)	760

Expenditure and Income Analysed by Nature

Total Constab' £000	Total Office of the PCC £000	Total PCC's Comm' £000	Total Group 2022/23 £000	PCC		Total Constab' £000	Total Office of the PCC £000	Total PCC's Comm' £000	Total Group 2023/24 £000	
					Expenditure					
202,836	1,022	698	204,556	1 720	Employee benefits expenses	176,220	870	855	177,945	1,725
39,400	3,330	3,119	45,849	•	Other service expenditure	43,954	3,984	3,983	51,921	7,967
-	17,691	-	17,691	•	Depreciation, amortisation & impairment		8,954	-	8,954	8,954
54,122	44	_	54,166	•	Net pensions interest cost	63,763	-	_	63,763	-
-	6,926	_	6,926		Interest payments	-	7,008	_	7,008	7,008
	0,020		0,020	0,020	(Gains) / losses from derecognition of financial		7,000		1,000	7,000
_	_	_	_	_	assets carried at amortised cost	_	_	_	_	_
_	_	_	_	_	Impairment losses on financial instruments	_	_	_	_	_
_	126	_	126	126	Loss on the disposal of assets	_	189	_	189	189
	120	_	-	-	Intra Group Funding		100	_	-	-
296,359	29,138	3,817	329,314		Total Expenditure	283,937	21,005	4,837	309,779	25,842
•	,	,	ŕ	•	Income	,	,	,	,	,
(10,681)	(268)	(491)	(44 444)	(760)		(10 504)	(420)	(962)	(42 044)	(1,290)
(10,001)	` ,	(491)	(11,441) (454)	` '	Fees, charges and other service income	(12,524)	(428)	(862)	(13,814)	` '
-	(454)	-	` ,		Interest and investment income Income from council tax	-	(1,082)	-	(1,082)	(1,082)
- (17 E11)	(88,437)	- (1,817)	(88,437)	. , ,		(20,960)	(94,054)	(2.496)	(94,054)	(94,054)
(17,544)	(135,490)	, ,			Government grants and contributions	, ,	(142,959)	(2,486)		(145,445)
, ,	(224,650)		(255,184)		Total Income		(238,523)	(3,348)		(241,871)
268,133	(195,512)	1,508	74,130	(194,004)	Deficit/(Surplus) on the Provision of Services	250,453	(217,518)	1,489	34,424	(216,029)
	206,493			206,493	Intra Group Funding		221,127			221,127
					Deficit/(Surplus) on the Provision of Services					·
	10,981	1,508		12,489	after Intra Group Funding (Total PCC Only)		3,609	1,489		5,098

7. Government Grants

The following grants and contributions were credited to the CIES during the year:

	Gro	up	ıр РС(
	Amount	Amount	Amount	Amount		
	Receivable F	Receivable	Receivable F	Receivable		
	for 23/24	for 22/23	for 23/24	for 22/23		
	£000	£000	£000	£000		
Credited to Taxation and Non Specific Gra	nt Income					
General police grant	62,021	61,806	62,021	61,806		
Council tax support grant	7,877	7,877	7,877	7,877		
Council tax freeze grant	1,428	1,428	1,428	1,428		
Council tax compensation grant	-	-	-	-		
Capital grants and contributions	20	13	20	13		
Former DLUHC funding (i)	34,611	34,492	34,611	34,492		
Precepts	94,054	88,437	94,054	88,437		
	200,011	194,052	200,011	194,052		
Credited to Other Operating Expenditure						
Home Office contribution to police pensions	21,930	20,307	21,930	20,307		
	21,930	20,307	21,930	20,307		
Credited to Services						
Police incentivisation	339	269	-	-		
PFI grants (OCC and PICs)	6,758	6,758	6,758	6,758		
Specific grant for police pensions	1,565	1,565	-	-		
Vulnerability Coordination Centre	1,401	1,604	-	-		
Serious Violence Duty	293	30	-	-		
Other specific grants	28,147	18,633	10,491	4,526		
	38,504	28,859	17,250	11,285		

(i) DLUHC now known as MHCLG.

Other specific grants credited to services for the Group include £1.8m Operation Hydrant, Specific Home Office grants of £10.6m, £4.6m Operation Uplift, Police special grant – pay award £3.7m and a £1.6m Ministry of Justice Grant, the latter was wholly credited to services for the PCC.

8. Employees' Remuneration

The numbers of employees and senior police officers (Chief Superintendent and above) whose remuneration exceeded £50k in 2023/24 were as follows:

Gr	oup		0	PCC
2023/24	2022/23		2023/24	2022/23
		Remuneration		
27	22	£50,000 - £54,999	3	1
26	11	£55,000 - £59,999	2	1
5	8	£60,000 - £64,999	-	-
9	3	£65,000 - £69,999	1	1
6	8	£70,000 - £74,999	2	-
3	4	£75,000 - £79,999	1	2
-	3	£80,000 - £84,999	-	-
2	1	£85,000 - £89,999	-	-
5	4	£90,000 - £94,999	-	-
2	4	£95,000 - £99,999	-	-
3	-	£100,000 - £104,999	-	-
2	1	£105,000 - £109,999	-	-
1	2	£115,000 - £119,999	-	-
1	-	£120,000 - £124,999	-	-
-	1	£125,000 - £129,999	-	1
1	2	£130,000 - £134,999	-	-
3	-	£135,000 - £139,999	1	-
-	1	£170,000 - £174,999	-	-
1	-	£175,000 - £179,999	-	_

In addition to the above the Accounts and Audit Regulations 2015 require a detailed disclosure of employees' remuneration for relevant police officers, those holding statutory office and other persons with a responsibility for management of

the PCC. Officers listed in the table below are also included in the above banding disclosure note.

	Salaries Fees and Allowances £000	Employers Pension Contributions £000	Benefits in Kind £000	Total £000
2023/24				
Position held				
Chief Constable - Paul Sanford	176	50	-	226
Deputy Chief Constable	139	41	1	181
Assistant Chief Constable	139	39	-	178
Temporary Assistant Chief Constable	131	34	-	165
Assistant Chief Officer	119	23	-	142
Police and Crime Commissioner	73	13	-	86
Chief Executive (PCC)	137	27	-	164
• CFO (PCC) - 0.6 FTE	66	12	-	78
2022/23				
Position held				
Chief Constable - Paul Sanford	172	48	-	220
Deputy Chief Constable (from 28.4.22)	133	39	1	173
Temporary Deputy Chief Constable (to 28.4.22)				
Assistant Chief Constable	131	34	-	165
 Temporary Assistant Chief Constable (from 5.9.22) 	107	29	-	136
• Temporary Assistant Chief Constable (from 1.1.23 to 1.2.23	98	29	-	127
Assistant Chief Officer	116	19	-	135
Police and Crime Commissioner	77	13	-	90
Chief Executive (PCC)	126	22	-	148
• CFO (PCC) - 0.6 FTE	59	10	-	69

"Remuneration" is defined, by regulation, as "all amounts paid to or receivable by an employee and includes sums due by way of expenses allowance (so far as those sums are chargeable to United Kingdom income tax) and the estimated money value of any other benefits received by an employee otherwise than in cash."

During 2023/24, a chief officer from Norfolk Constabulary acted as an Assistant Chief Constable (ACC) in a joint capacity, Suffolk Constabulary contributed 43.6% towards the cost of this post.

The Regulations also require disclosure of compensation for loss of employment and other payments to relevant police officers. No amounts were paid to the above officers in respect of these categories.

The number of exit packages with total cost per band are set out in the table below.

Exit Package								
Cost	Numb	er of	Number	of Other				
Band including	Comp	ulsory	Agre	eed	Total Nu	mber of	Total Valu	e of Exit
Special	Redund	lancies	Depar	tures	Exit Pa	ckages	Packa	iges
Payments	2023/24	2022/23	2023/24	2022/23	2023/24	2022/23	2023/24	2022/23
£000							£000	£000
0-20	2	-	1	1	3	1	35	5
20-40	1	2	-	-	1	2	28	71
	3	2	1	1	4	3	63	75

Actual expenditure in the year includes the differences between actual expenses paid and values accrued in 2022/23, including values where employees were projected to be made redundant but were subsequently found employment within the Constabulary.

9. Related Party Transactions

The PCC is required to disclose material transactions with bodies or individuals that have the potential to control or influence the PCC or to be controlled or influenced by the PCC.

During 2023/24 there were no material related party transactions involving officers of the PCC or senior officers of the Constabulary, other than those included under employee's remuneration set out in Note 8 of these financial statements. The PCC and other senior officers have been written to requesting details of any related party transactions and there are no disclosures.

Central Government has effective control over the general operations of the PCC, it is responsible for providing the statutory framework within which the PCC operates, provides the majority of its funding and prescribes the terms of many of the transactions that the PCC has with other parties. Income from central government is set out in Note 7 of these financial statements.

Norfolk and Suffolk Constabularies have implemented significant collaborative arrangements, these are fully disclosed in Note 10.

No other material transactions with related parties have been entered into except where disclosed elsewhere in the accounts.

10. Collaborative Arrangements

Local Collaboration

Both Norfolk and Suffolk Constabularies are collaborating extensively across a range of service areas. At the point where collaborative opportunities are identified as able to deliver efficiencies, savings or improved service then the PCC is required to give their approval to collaborate. This is recognised by Norfolk and Suffolk alike.

The PCCs consider issues of mutual interest and discharge their governance responsibilities in line with the Scheme of Governance and Consent. The agreed shared costs of fully collaborated units that arose during the year were as follows:

	Business	Justice Protective		County	
	Support	Services	Services	Policing	Total
	£000	£000	£000	£000	£000
2023/24					
Suffolk PCC	23,917	12,866	18,306	516	55,606
Norfolk PCC	30,939	16,644	23,680	668	71,931
Total shared running costs	54,856	29,510	41,987	1,184	127,537
2022/23					
Suffolk PCC	21,714	12,966	17,351	539	52,570
Norfolk PCC	28,089	16,773	22,444	697	68,003
Total shared running costs	49,803	29,739	39,795	1,236	120,573

Regional Collaboration

Collaboration within the region has been pursued for a number of years. Since April 2023, the six PCCs from the region have met annually as a group with their Chief Constables and Chief Executives. All collaborations that have been entered into have a collaboration agreement which specifies the formalities of the collaboration arrangements in relation to specific collaborations.

Since October 2015 the six police areas in the region have been joined by Kent in the 7Force Strategic Collaboration Programme. This has been formalised in a collaboration agreement entered into between the PCCs and Chief Constables of the seven police areas. The agreement is for an indefinite duration.

The net expenditure incurred by each force in relation to ERSOU (Eastern Region Specialist Operation Unit) is as follows:

	Total 2023/24 £000	Total 2022/23 £000
Operating costs	34,649	30,057
Specific Home Office grant	(8,627)	(10,479)
Total deficit/ (surplus) for the year	26,022	19,578
Contributions from forces:		
Bedfordshire	(2,774)	(2,112)
Cambridgeshire	(3,505)	(2,655)
Essex	(3,637)	(2,661)
Hertfordshire	(5,015)	(3,788)
Kent	(4,080)	(3,044)
Norfolk	(3,952)	(3,001)
Suffolk	(3,059)	(2,317)
	_	-

7F Collaboration

The Business Case to collaborate 7F Commercial Services was agreed at the Eastern Region Summit on 10 July 2018.

During 2019/20, procurement services across the Seven Forces; Bedfordshire, Cambridgeshire, Essex, Hertfordshire, Kent, Norfolk and Suffolk were collaborated to a single 7F Commercial Services function.

As a partnership of seven forces, this created the second largest contracting body in police procurement nationally. This provides greater economies of scale and better presence and 'buying power' for value for money contracts in the market place.

The 7F Commercial Service vision is to enable the delivery of an effective police service and provide support for victims of crime in the eastern region by procuring and managing a high quality, value for money supply chain.

The net expenditure incurred by each force is as follows:

	Total 2023/24 £000	Total 2022/23 £000
Operating costs	4,139	3,869
Contributions from force	es:	
Bedfordshire	353	339
Cambridgeshire	448	427
Essex	879	798
Hertfordshire	639	608
Kent	927	844
Norfolk	504	482
Suffolk	390	372
	4,139	3,869

National Collaboration

West Yorkshire Police is the lead force for the National Police Air Service (NPAS). Police staff engaged in provision of the service were employed by the Commissioner and police officers were seconded to West Yorkshire Police. Expenditure relating to NPAS incurred by forces will be charged to West Yorkshire and they will charge forces for the service. The Home Office provides a capital grant to cover the capital investment required.

The service is governed by a section 22A collaboration agreement and is under the control of a Strategic Board made up of Commissioners and Chief Constables from each region. The Board determines the budget and the charging policy and monitors performance.

During the year £227k was payable to West Yorkshire PCC in respect of the NPAS service provided.

11. Council Tax

The Norfolk district, city and borough councils are required to collect the amount of council tax determined by the PCC for policing the county. In 2023/24 the precept, including the estimated 2022/23 collection fund surplus / (deficit), was paid to the PCC during the year and amounted to £93.9m distributed as shown below. The Code requires that Council Tax income included in the CIES for the year should be prepared on an accruals basis. The cash received from the billing authorities is therefore adjusted for the PCC's share of the outturn opening and closing balances on the Collection Fund. These adjustments are however then taken to the Collection Fund Adjustment Account and included as a reconciling item in the MiRS to ensure that only the statutory amount is credited to the General Fund. The figures credited to the CIES are broken down as follows:

	Received from Billing	Outt surplus/(d Collection	Total	
	Authority	31 March		
2022/23		2023	2024	2023/24
£000	£000	£000	£000	£000
13,148 Breckland	14,104	251	193	14,047
13,720 Broadland	14,635	118	75	14,592
15,195 Kings Lynn & West Norfolk	16,035	(12)	44	16,092
11,001 Norwich	11,620	168	319	11,771
8,477 Great Yarmouth	9,094	8	15	9,102
11,921 North Norfolk	12,468	125	237	12,580
14,975 South Norfolk	15,961	240	151	15,872
88,437	93,918	898	1,035	94,054

The Code of Practice also requires the PCC to account for its share of net council tax arrears and prepayments within the Balance Sheet. This is offset within the Balance Sheet by an associated balance that reflects the difference between the net attributable share of cash received by the billing authorities from council tax debtors / creditors and the amounts paid to the PCC. The amounts owed to / from billing authorities in respect of council tax at the year-end were as follows:

Balance at		Collection	Net	Pre-	Balance at
31 March		Fund	Arrears	payments	31 March
2023					2024
£000		£000	£000	£000	£000
180	Breckland	(193)	761	(218)	350
(127)	Broadland	(75)	329	(187)	67
375	Kings Lynn & West Norfolk	(44)	759	(256)	459
(55)	Norwich	(319)	522	(342)	(139)
396	Great Yarmouth	(15)	659	(234)	409
2	North Norfolk	(237)	324	(196)	(109)
(67)	South Norfolk	(151)	556	(214)	192
703		(1,035)	3,910	(1,646)	1,229

12. External Audit Fees

The Group fees payable in respect of external audit services were as follows:

2022/23 £000	2023/24 £000
The Group has incurred the following costs in relation to the audit of the Statement of Accounts	
34 The PCC for Norfolk	96
- The PCC for Norfolk scale fee variation 2021/22	26
16 The Chief Constable of Norfolk	45
The Chief Constable of Norfolk scale fee	
- variation 2021/22	26
51	192

The PCC fees payable in respect of external audit services are identified separately in the above table.

The scale fee set by PSAA in 2022/23 was reduced by £2.6k (£1.7k for the PCC and £0.8k for the Chief Constable), this was not received as a cash rebate. The net value was payable to the external auditors. There was no equivalent reduction in 2023/24.

No audit fees have been payable for non-audit work.

13. Non-Current Assets

Land and buildings	Vehicles plant and	Assets under con-	Surplus Assets	Total		Land and buildings	Vehicles plant and	Assets under con-	Surplus Assets	Total
	equipment	struction		2022/23			equipment	struction		2023/24
£000	£000	£000	£000	£000		£000	£000	£000	£000	£000
					Property, Plant & Equipment					
					Historic cost or revaluation					
81,311	36,338	8,228	-	125,877	Balance at 1 April	93,852	38,171	796	100	132,919
12,504	138	(12,892)	49	(202)	Reclassifications	(90)	-	(168)	-	(258)
955	4,556	5,460	-	10,971	Additions	1,151	4,204	2,467	-	7,822
(287)	(2,861)	-	-	(3,148)	Derecognition - disposals	-	(4,128)	-	-	(4,128)
(631)	-	-	51	(580)	Revaluation gains / losses	(4,842)	-	-	-	(4,842)
93,852	38,171	796	100	132,919	Balance at 31 March	90,071	38,248	3,094	100	131,512
					Depreciation and impairments					
2,163	22,171	-	-	24,334	Balance at 1 April	3,081	23,614	-	-	26,694
(7)	14	(18)	7	(4)	Reclassifications	-	-	-	-	-
(2,345)	-	-	(7)	(2,351)	Depreciation written out on revaulation	(3,608)	-	-	-	(3,608)
(9)	(2,743)	-	-	(2,752)	Derecognition - disposals	-	(3,821)	-	-	(3,821)
3,277	4,172	18	-	7,467	Depreciation for the year	2,987	4,530	-	-	7,517
3,081	23,614	-	-	26,694	Balance at 31 March	2,459	24,322	-	-	26,781
79,148	14,167	8,228	-	101,543	Opening net book value	90,771	14,557	796	100	106,225
90,771	14,557	796	100	106,225	Closing net book value	87,611	13,926	3,094	100	104,731
					Revaluation movements above are reflected in the	CIES as foll	lows:			
				9,710	Charged/(credited) to the Net Cost of Services					560
(11,481) Charged/(credited) to Other Comprehensive Income and Expenditure 67							674			
			_	(1,771)	•	•			_	1,234
			-						_	

Assets under construction are assets that are not yet operationally complete, the balance relates to expenditure on land and buildings.

Included in land and buildings is land at Bury St Edmunds on which a Police Investigation Centre (PIC) has been built. Suffolk PCC has legal title to this land; however, Norfolk PCC owns 30% of the beneficial interest in the land, with the remaining 70% owned by Suffolk PCC, who is co-occupier of the centre. Therefore only 30% of the current value of the land is included in the table above, amounting to £416k. The PCC also holds legal title to land at Great Yarmouth on which a PIC has been built, however 50% of the beneficial interest of this land is held by Suffolk PCC. The current value of this land in the balance sheet amounts to £315k. The depreciation and amortisation policy is set out in Note 1. Assets have been depreciated on a straight-line basis over their economic useful lives.

Intangible Assets

Software licences and IT systems 31 March 2023 £000		Software licences and IT systems 31 March 2024 £000
	Purchased intangible assets Historic cost or revaluation	
7,661		8,056
•	Reclassifications	168
220	Additions	995
(27)	Derecognition - disposals	(85)
8,056	Balance at 31 March	9,134
	Amortisation	
5,507	Balance at 1 April	5,998
514	Amortisation for the year	878
4	Reclassifications	-
(27)	Derecognition - disposals	(85)
5,998	Balance at 31 March	6,791
2,154	Opening net book value	2,058
2,058	Closing net book value	2,343

Valuations

Land and Buildings

The freehold and leasehold properties of the PCC's property portfolio are individually valued as part of a rolling 5-year programme, significant properties are valued annually. The valuations carried out by the PCC's professional advisors, NPS Property Consultants, are in accordance with their appraisal and valuation manual. Their valuer is a qualified member of the Royal Institute of Chartered Surveyors (RICS).

In order to calculate buildings depreciation, the valuers have provided separate valuations for the land and building elements of each property valuation. The valuers also provide an estimate of the remaining economic useful life of the assets. They are also asked to carry out an annual review of the remaining properties on which no formal valuation was carried out in the year.

Plant and machinery which are part of the building or property (for example, central heating systems) have been included in valuations. This is in accordance with appendices to Practice Statements of the RICS appraisal valuation manual. Moveable plant, machinery, fixtures and fittings, which do not form part of the building, have been excluded from the valuations of land and buildings.

Non-specialised operational properties were valued on the basis of existing use value (EUV). Specialised operational properties should also be valued on an EUV basis, or where this could not be assessed because there was no market for the subject asset, they were valued according to the depreciated replacement cost.

Vehicles, Plant and Equipment and Software Licences

Vehicles, plant and equipment and software licences are valued at depreciated historic cost as a proxy for current value. The breakdown of the current value of property, plant and equipment by valuation basis at the year-end is as follows:

	Other land and buildings	Vehicles plant and equipment	Assets under con-	Surplus Assets	Total
	£000	£000	£000	£000	£000
Carried at historical cost	737	13,926	3,094	-	17,756
Valued at fair value during year ended: 31 March 2024	81.181			_	81.181
31 March 2023	1,815	-	-	100	1,915
31 March 2022	1,979	-	-	-	1,979
31 March 2021	1,377	-	-	-	1,377
31 March 2020	523	-	-	-	523
Balance at 31 March 2024	87,611	13,926	3,094	100	104,731

14. Financing of Capital Expenditure

Capital financing is accounted for on an accruals basis. The sources of capital finance in 2023/24 are set out below:

2022/23		2023/24
£000		£000
96,107	Opening capital financing requirement	100,904
	Capital investment	
220	Intangible fixed assets	995
5,512	Operational assets	5,355
5,460	Non operational assets	2,467
	Sources of finance	
(270)	Capital receipts	(118)
(201)	Government grants and other contributions	(42)
(3,310)	Direct revenue contributions	(5,184)
(2,614)	Revenue provision including MRP	(2,986)
100,904	Closing capital financing requirement	101,391
	Explanation of movements in year	
4,796	Increase/(decrease) in underlying need to borrow	487
4,796	Increase/(decrease) in capital financing requirement	487

The Minimum Revenue Provision (MRP) is a mechanism to set aside revenue funds for the redemption of debt. The Local Authorities (Capital Finance and Accounting) Regulations 2015 are issued under Section 21 of the Local Government Act 2003 and now allow authorities a variety of options in calculating their MRP. The options chosen were that MRP calculated using Option 2 be used for capital expenditure up to and including 31 March 2008 and Option 3 for all capital expenditure thereafter. Option 3 results in MRP being charged over the asset's remaining useful life. Accounting for PFIs and Finance Leases require that on balance sheet assets are also funded through MRP, the amount charged is equivalent to the capital element of the liability repaid during the year. The total amount charged to MRP in 2023/24 was £2,986k (2022/23 - £2,614k).

PCC for Norfolk 56 Notes to the Financial Statements

15. Private Finance Initiative

Operations and Communications Centre at Wymondham

The PCC is committed to making payments under a contract with a consortium for the use of Jubilee House, Operations and Communications Centre at Wymondham until 2037. The actual level of payments is dependent on availability of the site and provision and delivery of services within. The estimated cost covers the contract standard facilities management provision. The contract, which is for a period of 35 years starting from 2001, has an option at contract end date to purchase the property at open market value or to negotiate with the PFI provider to extend the contract for up to a further 2 periods of 15 years, or of terminating the contract. The PCC makes an agreed payment each year which is increased by inflation and can be reduced if the contract fails to meet availability and performance standards in any year but which is otherwise fixed. The payment recognised in the Chief Constable accounts for the services element during 2023/24 was £1.575m (£1.541m in 2022/23). Payments remaining to be made under the PFI contract at 31 March 2024 (excluding any estimation of inflation and availability / performance deductions) are as follows:

	Revenue Services	Capital Payments	Interest	Total
	£000	£000	£000	£000
Payable in 2024/25	1,613	863	2,525	5,001
Payable within two to five years	6,169	4,566	8,985	19,720
Payable within six to ten years	8,436	9,367	7,571	25,374
Payable within eleven to fifteen years	5,021	7,111	1,472	13,604
	21,239	21,906	20,553	63,698

Although the payments made to the contractor are described as unitary payments, they have been calculated to compensate the contractor for the fair value of the services they provide, the capital expenditure incurred and the interest payable whilst the capital remains to be reimbursed.

Police Investigation Centres (PIC)

During the financial years 2010/11 to 2040/41 the Norfolk and Suffolk PCCs are committed to making payments under a contract with a consortium for the use of the six PICs. The actual level of payments will be dependent on the availability of the site and provision and delivery of services within. The contract is for 30 years. As the end of this term the properties revert to the two Groups.

Norfolk and Suffolk PCCs have agreed to pay for these services on an agreed percentage in accordance with the total number of cells within the 6 properties located in the two Counties – this being Norfolk 58.2% and Suffolk 41.8%. The payment recognised in the Chief Constable accounts is for the net services element which during 2023/24 amounted to £1.193m (£1.104m in 2022/23). This figure includes a credit received from Cambridgeshire Police for £0.577m in respect of services provided at the Kings Lynn PIC.

A summary of the sites, their initial contract capital value and the respective PCC interest in each site is shown in the table below:

				Capital	Norfolk His	toric Cost
		(Cambridge	Contract	31 March	31 March
	Norfolk	Suffolk	-shire	Value	2024	2023
Sites and opening dates	Cells	Cells	Cells	£000	£000	£000
Aylsham - 28.2.11	8	-	-	6,967	6,967	6,967
Wymondham - 4.4.11	30	-	-	11,398	11,398	11,398
Kings Lynn - 25.4.11	16	-	8	10,749	10,749	10,749
lpswich - 6.6.11	-	30	-	12,012	-	-
Bury St Edmunds - 4.7.11	8	16	-	10,621	3,540	3,540
Gt Yarmouth - 7.11.11	15	15	-	12,680	6,340	6,340
	77	61	8	64,427	38,994	38,994

The PCC makes an agreed payment each year which is increased by inflation and can be reduced if the contractor fails to meet availability and performance standards in any year but which is otherwise fixed. Payments remaining to be made under the PFI contract at 31 March 2024 (which exclude any availability / performance deductions or amounts receivable from Cambridgeshire Police), are shown in the following table.

	Revenue	Capital	Contingent		
	Services	Payments	Interest	Rent	Total
	£000	£000	£000	£000	£000
Payable in 2024/25	2,036	1,095	2,406	86	5,623
Payable within two to five years	10,753	3,692	8,931	(288)	23,087
Payable within six to ten years	13,847	7,562	8,936	(35)	30,310
Payable within eleven to fifteen years	13,773	12,139	5,297	910	32,119
Payable within sixteen to twenty years	8,167	5,146	568	(1,049)	12,832
	48,576	29,634	26,138	(377)	103,971

Although the payments made to the contractor are described as unitary payments, they have been calculated to compensate the contractor for the fair value of the services they provide, the capital expenditure incurred and the interest payable whilst the capital remains to be reimbursed.

The movement in the capital liability on the Norfolk PCC Balance Sheet during the year is shown in the following table:

	31 March 2024 £000	31 March 2023 £000
PFI - PICs		
Balance outstanding at the beginning of the year	30,771	31,848
Capital repayments during the year	(1,137)	(1,076)
Balance outstanding at year end	29,634	30,771
PFI - OCC Balance outstanding at the beginning of the year Capital repayments during the year Balance outstanding at year end	22,679 (773) 21,906	23,373 (693) 22,679
Total balance outstanding at year end	51,540	53,451
Made up as follows: Due in less than one year Due in more than one year	2,042 49,499 51,540	1,910 51,540 53,451

The net book value of the assets capitalised as part of the OCC and PIC PFI contracts is made up as follows:

	31 March 2024 £000	31 March 2023 £000
Net book value at the beginning of the year	51,747	45,507
Additions	-	-
Revaluations during the year	533	8,803
Depreciation during the year	(2,313)	(2,563)
Net book value at the end of the year	49,966	51,747

16. Retirement Benefits

Participation in pension schemes

Pension and other benefits are available to all PCC and Constabulary personnel under the requirements of statutory regulations. Four defined benefit pension schemes are operated:

a) The Local Government Pension Scheme (LGPS) for PCC and Constabulary police staff, administered by Norfolk County Council – this is a funded defined benefit scheme, meaning that the employers and employees pay contributions into a fund. Contributions are calculated at a level intended to balance the pension liabilities with investment assets.

From April 2014 the LGPS changed to a career average defined benefit scheme, so that benefits accrued are worked out using the employee's pay each scheme year rather than the final salary. This applies to all membership which builds up from 1 April 2014, but all pensions in payment or built up before April 2014 are protected. Employee contributions are determined by reference to actual pensionable pay and are tiered between 5.5% and 12.5%.

- b) The Police Pension Scheme (PPS) for police officers who joined before April 2006 is now closed and all active members have been transferred to the CARE scheme.
- c) The New Police Pension Scheme (NPPS) for police officers who either joined from April 2006 or transferred from the PPS is now closed and all active members have been transferred to the CARE scheme.
- d) The Police Pension 2015 Scheme for police officers is a Career Average Revalued Earnings (CARE) scheme for those who either joined from April 2015 or transferred from PPS or NPPS. The employee contributions are 12.44%-13.78% of salary and the Normal Pension Age is 60 although there are protections for eligible officers to retire earlier. Contribution rates are dependent on salary.

All police pension schemes are unfunded defined benefit schemes, meaning that there are no investment assets built up to meet pension liabilities. Employees'

and employer's contribution levels are based on percentages of pensionable pay set nationally by the Home Office and are subject to triennial revaluation by the Government Actuary's Department. The actuarial valuation has set the employer contribution rate for all three police pension schemes from 1 April 2019 as 31% of pensionable pay. A pensions top-up grant from the Home Office is received which funds contributions to a level of 21.3% and in 2023/24 a specific grant of £1.6m was received to part fund the cost of the 2019 change in contribution rates. The CIES meets the costs of injury awards and the capital value of ill-health benefits.

The PCC is also required to maintain a Police Pension Fund Account. Employer and employee contributions are credited to the account together with the capital value of ill-health retirements and transfer values received. Pensions and other benefits (except injury awards) and transfer values paid are charged to this account. If the account is in deficit at 31 March in any year, the Home Office pays a top-up grant to partially cover it. If there is a surplus on the account, then that has to be paid to the Home Office.

Transactions relating to post-employment benefits

The cost of retirement benefits is recognised in the Net Cost of Services when they are earned by employees, rather than when the benefits are eventually paid as pensions. However, the charge required against council tax is based on the cash payable in the year, so the real cost of retirement is reversed out of the General Fund in the MiRS.

PCC for Norfolk 59 Notes to the Financial Statements

The note below contains details of the Group's operation of the Local Government Pension Scheme (administered by Norfolk County Council) and the Police Pension Schemes in providing police staff and police officers with retirement benefits. In addition, the Group has arrangements for the payment of discretionary benefits to certain retired employees outside of the provisions of the schemes.

The following transactions have been made in the CIES and the General Fund via the MiRS during the year:

	Group LGPS Police Pensions Schemes				PC LGI	_
	2023/24 £000	2022/23 £000	2023/24 £000	2022/23 £000	2023/24	2022/23 £000
Comprehensive Income and Expenditure Statement	2000	2000	2000	2000	2000	2000
Cost of services						
Current service costs	10,122	20,744	13,210	39,970	227	453
Past service costs	46	184	(30)	-	_	-
(Gain)/loss from settlement	-	-	-	-		
Financing and investment income and expenditure						
Net interest expense	(550)	3,490	63,760	50,700	-	68
Total post employment benefit charges to the surplus or deficit on the provision of service	9,618	24,418	76,940	90,670	227	521
Other post employment benefit charged to the CIES						
- Return on plan assets (excluding the amount included in the net interest expense)	(15,788)	11,562	-	-	(244)	174
- Actuarial gains/losses arising from changes in demographic assumptions	(1,708)	(2,290)	-	(33,820)	(27)	(36)
- Actuarial gains/losses arising from changes in financial assumptions	(20,628)	(180,898)	(29,340)	(645,140)	(367)	(3,180)
- Other	38,318	35,411	14,840	105,311	675	391
	194	(136,215)	(14,500)	(573,649)	37	(2,651)
Total post employment benefit charged to the CIES	9,812	(111,797)	62,440	(482,979)	264	(2,130)
Movement in Reserves Statement (MIRS):						
Reversal of net charges made to the CIES for post employment benefits in accordance with the Code	(9,812)	111,797	(62,440)	482,979	(264)	2,130
Actual amount charged against the General Fund Balance for pensions in the year:						
Employers' contributions payable to scheme	10,372	9,379	47,510	43,651	268	219
Memo				·		
Retirement benefits payable to pensioners	(7,598)	(6,091)	(57,540)	(53,071)	(64)	(58)

PCC for Norfolk 60 Notes to the Financial Statements

Assets and liabilities in relation to retirement benefits

	Group F							
	Local Gover	Local Government		Police		Total		ment
	Pension So	Pension Scheme		Pension Schemes		Pension Schemes		me
	2023/24	2022/23	2023/24	2022/23	2023/24	2022/23	2023/24	2022/23
Present value of liabilities	(292,875)	(286,493)	(1,404,220)	(1,389,290)	(1,697,095)	(1,675,783)	(4,745)	(4,532)
Fair value of plan assets	334,022	297,955	-	-	334,022	297,955	5,245	4,528
Sub total	41,147	11,462	(1,404,220)	(1,389,290)	(1,363,073)	(1,377,828)	500	(4)
Other movements on the asset	(41,319)	(11,641)	-	-	(41,319)	(11,641)	(500)	-
Total net liabilities	(172)	(179)	(1,404,220)	(1,389,290)	(1,404,392)	(1,389,469)	-	(4)

Reconciliation of present value of the scheme liabilities

	Group				PCC		
	Local Gov	ernment	Polic	e	Local Government		
	Pension S	Scheme	Pension Se	chemes	Pension S	Scheme	
	2023/24	2022/23	2023/24	2022/23	2023/24	2022/23	
	£000	£000	£000	£000	£000	£000	
Opening balance at 1 April	286,493	416,313	1,389,290	1,915,920	4,532	6,705	
Current service cost	10,122	20,744	13,210	39,970	227	453	
Interest cost	13,743	11,683	63,760	50,700	221	191	
Contributions by scheme participants	3,178	2,925	10,030	9,420	80	77	
Remeasurement (gains) and losses:							
- Actuarial gains/losses arising from changes in financial assumptions	(20,628)	(180,898)	(29,340)	(645,140)	(367)	(3,180)	
- Actuarial gains/losses arising from changes in demographic assumptions	(1,708)	(2,290)	-	(33,820)	(27)	(36)	
- Other	9,227	23,923	14,840	105,311	143	380	
Past service costs	46	184	(30)	-	-	-	
Benefits paid	(7,598)	(6,091)	(57,540)	(53,071)	(64)	(58)	
Closing balance at 31 March	292,875	286,493	1,404,220	1,389,290	4,745	4,532	

Reconciliation of fair value of scheme assets

	Group				PCC	
	Funded Assets		Unfunded Assets		Funded Assets	
	Local Gove	rnment	Police)	Local Gover	rnment
	Pension So	cheme	Pension Schemes		Pension Scheme	
	2023/24	2022/23	2023/24	2022/23	2023/24	2022/23
	£000	£000	£000	£000	£000	£000
Opening fair value of scheme assets at 1 April	297,955	294,958	-	-	4,528	4,352
Interest income	14,293	8,193	-	-	221	123
Remeasurement gain/(loss):						
- the return on plan assets, excluding the amount included in the net interest expense	15,788	(11,562)	-	-	244	(174)
- other	34	153	-	-	(32)	(11)
Contributions from employer	10,372	9,379	47,510	43,651	268	219
Contributions from employees into the scheme	3,178	2,925	10,030	9,420	80	77
Benefits paid	(7,598)	(6,091)	(57,540)	(53,071)	(64)	(58)
Closing fair value of scheme assets at 31 March	334,022	297,955	-	-	5,245	4,528

The total net pensions liabilities of £1,404m represent the long run commitments in respect of retirement benefits and results in the balance sheet showing net overall liabilities of £1,381m. However, the financial position of the PCC remains sound as the liabilities will be spread over many years as follows:

- The net liability on the local government scheme will be covered by contributions over the remaining working life of employees, as assessed by the scheme actuary.
- The net costs of police pensions which are the responsibility of the PCC will be covered by provision in the revenue budget and any costs above that level will be funded by the Home Office, under the change which came into effect from April 2006.

Actuarial losses on scheme assets represent the difference between the actual and expected return on assets, actuarial gains on scheme liabilities arise from more favourable financial assumptions. Because of the March 2022 triennial revaluation of the LGPS, there was a swing from the pension fund being in a net liability position to being in a net asset position which has resulted in an asset ceiling adjustment being made. IFRIC 14 states where there is a pension net asset an asset ceiling may be applied to the surplus on the pension fund. This limits the surplus recognised to the present value of any economic benefits available in the form of either refunds from the plan or reductions in future contributions. As the employer has no unconditional right to a refund from the Fund, there is no economic benefit available as a refund therefore the PCC has made a judgement to limit the surplus recognised in the accounts to the present value of reductions in future contributions. This adjustment is shown in the asset and liabilities table above as other movements on the asset.

The County Council is required to have a funding strategy for elimination of deficits, under regulations effective from 1 April 2005. The strategy allows deficits to be cleared over periods up to 20 years.

PCC for Norfolk 62 Notes to the Financial Statements

The Police Pension Schemes have no assets to cover their liabilities, the Group's share of the assets in the County Council Pension Fund are valued at fair value, principally market value for investments and consist of the categories in the following table.

		heme Ass			PCC Fair Value of Scheme Assets			
31 Marc 2024	cn	31 Mar 2023	_		31 Ma 202	-	31 Mar 2023	_
£000	%	£000	, %		£000	 %	£000	, %
5,196	1.56	4,975		Cash and cash equivalents	195	3.71	76	1.67
				Bonds - by sector				
85		0		- Corporate	85		0	
8,921		2,561		- Government	705		39	
91		2,001		- Other	91		0	
9,096	2.72	2,561	0.86	Sub total bonds	881	16.79	39	0.86
				Property - by type				
24,867		25,785		- UK property	268		392	
3,730		4,429		- Overseas property	18		67	
28,597	8.56	30,214	10.14	Sub total property	286	5.45	459	10.14
41,445	12.41	28,467	9.55	Private equity - all:	48	0.92	433	9.55
				Other investment funds:				
142,688		141,699		- Equities	2,854		2,153	
62,810		57,473		- Bonds	133		873	
38,282		33,470		- Infrastructure	791		509	
58		0		- Commodities	58		0	
243,837	73.00	232,642	78.08	Sub total other investment funds	3,836	73.14	3,535	78.08
				Derivatives:				
5,851		(904)		- Foreign exchange	(1)		(14)	
5,851	1.75	(904)	-0.30	Sub total derivatives	(1)	-0.02	(14)	-0.30
334,022	100	297,955	100	Total Assets	5,245	100	4,528	100

Basis for estimating assets and liabilities

Liabilities have been assessed on an actuarial basis using the projected unit credit method, an estimate of the pensions that will be payable in future years dependent on assumptions about mortality rates, salary levels etc. Within the police schemes, the age profile of the active membership is not rising significantly, which means that the current service cost in future years will not rise significantly as a result of using the projected unit credit method.

The police officer schemes liabilities have been assessed by the Government Actuary's Department and the LGPS fund liabilities have been assessed by Hymans Robertson, an independent firm of actuaries. The actuary has confirmed that for police staff, there is no reason to believe that the age profile is rising significantly. The main assumptions used in their calculations are shown in this table.

The estimation of the defined benefit obligations is sensitive to the actuarial assumptions set out in this table. The sensitivity analyses have been determined based on reasonably possible changes of the assumptions occurring at the end of the reporting period and assumes for each change that the assumption analysed changes while all others remain constant. The assumptions of longevity, for example, assume that the life expectancy increases or decreases for men and women. In practice, this is unlikely to occur and changes in some of the assumptions may be interrelated. The estimations in the sensitivity analyses have followed the accounting policies for the scheme, i.e. on an actuarial basis using the projected unit credit method. The methods and types of

assumptions used in preparing the following sensitivity analyses did not change from those used in the previous period.

	Group				PCC		
	Local Government		Police)	Local Government Pension Scheme		
	Pension Scl	heme	Pension Schemes				
	2023/24	2022/23	2023/24	2022/23	2023/24	2022/23	
Mortality assumptions:							
Longevity at 65 for current pensioners							
Men	21.1	21.2	21.9	21.9	21.0	21.1	
Women	24.1	24.3	23.6	23.5	24.7	24.9	
Longevity at 65 for future pensioners							
Men	22.5	22.7	23.6	23.5	23.3	23.4	
Women	25.9	26.1	25.1	25.0	25.7	26.0	
Rate of inflation (CPI)	2.75%	2.95%	2.60%	2.60%	2.75%	2.95%	
Rate of increases in salaries	3.45%	3.65%	3.85%	3.85%	3.45%	3.65%	
Rate of increase in pensions	2.75%	2.95%	2.60%	2.60%	2.75%	2.95%	
Rate for discounting scheme liabilities	4.85%	4.75%	4.75%	4.65%	4.85%	4.75%	
Rate of CARE revaluation	n/a	n/a	3.85%	3.85%	n/a	n/a	

		Gro	PCC			
	Local Gove Pension S			lice Schemes	Local Government Pension Scheme	
	Approximate Increase to Employers Liability	Approximate Monetary Amount	Approximate Increase to Employers Liability	Approximate Monetary Amount	Approximate Increase to Employers	Approximate Monetary Amount
0.5% (PPS), 0.1% (LGPS) decrease in real	%	£000	%	£000	%	£000
discount rate	2.0%	6,577	8.0%	112,000	2.0%	117
1 year increase in member life expectancy	4.0%	11,715	2.5%	35,000	4.0%	190
0.5% (PPS), 0.1% (LGPS) increase in the salary increase rate	0.0%	246	1.0%	13,000	0.0%	5
0.5% (PPS), 0.1% (LGPS) increase in the pension increase rate	2.0%	6,452	8.0%	111,000	2.0%	113

Unlawful discrimination

Police Pension Scheme

The protection provided to some members when PPS 2015 was introduced (resulting in members closest to their normal pension age remaining in their legacy scheme) was found to be age discriminatory, further to the case of McCloud / Sargeant.

The practical effects of McCloud / Sargeant are set out below.

Remedy

The Public Service Pensions and Judicial Offices Act 2022 (PSPJOA 2022) and The Police Pensions (Remediable Service) Regulations 2023 legislate for how the government will remedy the discrimination identified.

As a result, all members were moved to PPS 2015 from 1 April 2022, which ensures equal treatment from that point onwards. Eligible members have a choice of the benefits they wish to take for the "remedy period" of April 2015 to 31 March 2022. When this choice can be made depends on whether or not the member has already retired and if not, when they intend to retire.

In addition, The Public Service Pensions Valuations and Employer Cost Cap Amendment Directions 2021 ensure there are no reductions to member benefits as a result of the 2016 cost control valuations.

Impact on pension liability

Allowing for all eligible members to accrue benefits from their legacy scheme during the remedy period has led to an increase in the Police Pension Scheme liabilities.

The impact of an increase in scheme liabilities arising from McCloud / Sargeant judgement is measured through the pension valuation process, which determines employer and employee contribution rates. The next Police Pension valuation was due to be reported in 2023/24, although at the time of publication of these accounts the report had yet to be published.

The impact of an increase in annual pension payments arising from McCloud / Sargeant is determined through the Police Pension Fund Regulations 2007. These require a police body to maintain a pension fund into which officer and employer contributions are paid and out of which pension payments to retired officers are made. If the police pension fund does not have sufficient funds to meet the cost of pensions in year, the amount required to meet the deficit is then

paid by the Secretary of State to the police body in the form of a central government top-up grant.

Employment Tribunal claims

Claimants have lodged claims for compensation for the discrimination within three groups; Aarons & Ors, Roderick & Ors and Slade & Ors. The compensation can be broken down in to two elements; injury to feelings and financial loss.

Aarons & Ors

The Government Legal Department (GLD) settled the injury to feelings claims for the claimants represented by Leigh Day on behalf of Chief Officers without seeking any financial contributions, which sets a helpful precedent. Pecuniary loss claims were stayed until the remedy was bought into force (from 1 October 2023), on the basis that the losses could not be calculated before then. As at 31 March 2024, the claims remain stayed, therefore no liability in respect of compensation claims is recognised in these accounts.

Roderick & Ors and Slade & Ors

These claims, represented by Penningtons, have been stayed since 2022 behind the Aarons claims, although it is hoped / anticipated that GLD will settle the injury to feelings claims as they did in Aarons. As at 31 March 2024, it is not possible to reliably estimate the extent or likelihood of these claims being successful, and therefore no liability in respect of compensation claims is recognised in these accounts.

Valuations

Scheme liabilities will be measured through the pension valuation process, which determines employer and employee contribution rates. The last LGPS valuation took place in 2022 and the police pension valuation took place in 2020. Implementation of the latter valuation is planned for 2024 and forces will need to plan for the impact of this on employer contribution rates alongside other changes identified through the valuation process.

Impact on the Group's cashflow

The objectives of the LGPS scheme, as set out in the funding strategy statement, are to keep employer's contributions at as constant a rate as possible. Norfolk County Council has agreed a strategy with the scheme's actuary to achieve a funding level of 100% over the next 20 years. The minimum employer contributions payable over the next year for the PCC for Norfolk Group is 20.7% (21.2% 2022/23).

Estimated employer's contributions for 2024/25 amount to £9.367m on the LGPS and £26.1m on the Police schemes.

The weighted average duration of the defined benefit obligation for the LGPS is Group 21.0 years and PCC 23.0 years, 2023/24 (Group 21.0 years, PCC 23.0 years, 2022/23) and for the Police schemes is 17.0 years, 2023/24 (17.0 years, 2022/23).

17. Short-Term Investments

Surplus cash is invested for periods of up to one year in accordance with the approved treasury management policy. At 31 March 2024 temporary lending comprised:

	31 March 2024	31 March 2023
	£000	£000
Money market and temporary cash deposits	2000	2000
Banks	-	2,000
Total temporary lending	-	2,000
Represented by:		
Short term investments	-	2,000

PCC for Norfolk 66 Notes to the Financial Statements

18. Debtors, Prepayments and Deferred Costs

	31 March 2024 £000	31 March 2023 £000
Short term debtors:		
Trade receivables	1,505	1,411
Prepayments & deferred costs	7,300	8,700
Accrued income	11,672	9,471
Debtors relating to local taxation	4,157	3,555
Other receivable amounts	2,988	4,119
Balance at 31 March	27,623	27,256

19. Cash and Cash Equivalents

	31 March	31 March
	2024	2023
	£000	£000
Imprest accounts	68	68
Bank current accounts	(1,033)	(459)
Instant access deposits with banks	7,074	1,566
Balance at 31 March	6,109	1,175

PCC for Norfolk 67 Notes to the Financial Statements

20. Assets Held for Sale

	Curre	nt	Non-current		
	2023/24	2022/23	2023/24	2022/23	
	£000	£000	£000	£000	
Balance at 1 April	492	492	-	-	
Assets newly classified as held for sale	e :				
Property, plant and equipment	90	-	-	-	
Assets sold	-	-	-	-	
Balance at 31 March	582	492	-	-	

21. Creditors

	Grou	р	PCC	С
	31 March 31 March 2024 2023		31 March 2024	31 March 2023
	£000	£000	£000	£000
Short term creditors:				
Trade payables	3,366	4,660	3,366	4,660
Accruals and receipts in advance	12,620	10,995	11,107	9,537
Creditors relating to local taxation	3,123	2,658	3,123	2,658
Other payables	6,803	5,348	6,803	5,348
Balance at 31 March	25,911	23,661	24,398	22,202

PCC for Norfolk 68 Notes to the Financial Statements

22. Reconciliation of Revenue Cash Flow

Grou 2022/2	•	PC0 2022/			Grou 2023/	•	PC0 2023/	
£000	£000	£000	£000		£000	£000	£000	£000
				Adjustment for non cash or cash equivalent items within deficit on provision of services:				
17,691		17,691		Depreciation and impairments		8,954		8,954
126		126		Profit and loss on disposal of fixed assets		189		189
62,058		302		Movements on pension liability		29,230		(41)
79,874		18,119				38,373		9,102
	2,408		2,525	Increase/(decrease) in revenue creditors	2,039		1,984	
	(5,610)		(5,610)	Decrease/(increase) in revenue debtors	(367)		(367)	
	(115)		(115)	Decrease/(increase) in stocks	24		24	
	(11)		(11)	Increase/(decrease) in revenue provisions	712		712	
(3,327)		(3,210)				2,408		2,353
76,547		14,908				40,780		11,455
				The total cash flows for operating activities include	e:			
6,946		6,946		Interest paid and similar charges		6,749		6,749
(509)		(509)		Interest received		(1,090)		(1,090)

23. Reconciliation of Liabilities Arising from Financing Activities

	1 April	Financing	Other	31 March
	2023	cash flows	Non-cash	2024
			changes	
	£000	£000		£000
Long term borrowings	30,453	(1,278)	(1,039)	28,136
Short term borrowings	1,402	8,000	1,298	10,700
On balance sheet PFI liabilities	53,451	(1,910)	-	51,540
Total liabilities from financing activities	85,306	4,811	259	90,376

24. Contingent Liabilities

MMI Ltd

The insurance company Municipal Mutual Insurance Limited (MMI) ceased trading in 1992 and ceased to write new or renew policies. Potentially claims can still be received as the company continues to settle outstanding liabilities. A scheme of arrangement is in place; however, this arrangement will not meet the full liability of all claims and a current levy of 25% will be chargeable in respect of successful claims on MMI's customers. There are currently no open claims against Norfolk Constabulary. As this point in time, it is not possible to calculate the full amount payable on future MMI claims.

Forensic Service Uncertainty

The validity of evidence provided by forensic testing companies to the police service is currently under investigation. It is reasonable to anticipate that some people may have been convicted of offences based on flawed data and that conviction will have had a significant impact on their personal circumstances. As a result, litigation is anticipated. At this point in time, it is not possible to assess the number of claims or the financial exposure arising from them.

Civil Claims

When civil claims are made against the Constabulary, where possible an assessment of potential liability is made, and an associated insurance provision is raised in the financial ledgers. Provisions are regularly reviewed and where necessary the provision updated. No provision is made until a claim has been received or if it is probable that a claim will be received and is measurable. There is therefore a general underlying contingent liability where incidents have taken place but where claims have yet to be received. In these circumstances it isn't possible to assess an estimate of economic outflow associated with claims yet to be received or any liability arising from statutory fines associated with these incidents.

Validity of Historic Amendments to Defined Benefit Pension Schemes

In June 2023, the UK High Court (Virgin Media Limited v NTL Pension Trustees II Limited) ruled that certain historical amendments for contracted-out defined benefit schemes were invalid if they were not accompanied by the correct actuarial confirmation. The judgment was subject to

appeal, the Court of Appeal heard the arguments on 26 and 27 June 2024 and subsequently dismissed it.

The Local Government Pension Scheme is a contracted out defined benefit scheme and amendments have been made during the period 1996 to 2016 which could impact member benefits. Work is being performed by the Government Actuary's Department as the Local Government Pension Scheme actuary to assess whether section 37 certificates are in place for all amendments and some of these have been confirmed however, at the date of these financial statements, the full assessment is not complete. Until this analysis is complete, we are unable to conclude whether there is any impact to the liabilities or if it can be reliably estimated. As a result, the PCC does not consider it necessary to make any allowance for the potential impact of the Virgin Media case in her financial statements.

Contractual Disagreement

Norfolk Constabulary are currently recognising a discounted price for payments made to a supplier for contracted services, resulting from a ruling made by the Competition and Markets Authority. The supplier has appealed an original tribunal hearing that rejected their petition to overturn the CMA decision. The Constabulary view is that this appeal is unlikely to succeed, and is therefore not probable, and in any event the result is contingent on the court process with judgement expected in the first quarter of 2025. A contingent liability therefore exists for the amount of discounted payments in 2023/24 which stand at £484k.

25. Provisions

Insurance

The PCC self-insures a number of risks up to a predetermined limit with insurance only being bought externally to cover losses beyond this. This provision is in place to finance any liabilities or losses that are likely to be incurred but uncertain as to the amounts or the dates on which they will arise.

Employment Tribunals and Judicial Reviews

The provision balance as at 31 March 2024 relates to £25k for Employment Tribunals and £5k for Judicial Reviews. As these cases are subject to legal and other investigative proceedings no further details can be provided.

This figure has been estimated based on the professional guidance given to the PCC as to the likelihood of these claims being successful. The effect of the inaccuracy in these assumptions cannot be measured as they are based purely on professional judgement at a point in time.

Exit Packages

The exit package provision balance as at 31 March 2024 was to provide for costs yet to be paid for multiple employees who are expected to leave the organisation, by reason of redundancy or other agreed departure, but who had not left at the end of the year.

	Balance 1 April 2023 £000	Charge in year £000	Paid/ Reversed in year £000	Balance 31 March 2024 £000
Insurance claims	1,481	1,479	(908)	2,051
Employment tribunals and judicial reviews	24	(1)	7	30
Other revenue provisions	29	178	-	207
Exit packages	71	137	(179)	28
Total	1,605	1,792	(1,080)	2,317

PCC for Norfolk 72 Notes to the Financial Statements

26. Leases

All significant leases have been assessed to identify the appropriate lease category.

Operating Lease as Lessee:

The PCC has a number of properties and some equipment on short term lease arrangements which have been accounted for as operating leases. The future minimum lease payments due under non-cancellable leases in future years are:

	31 March	31 March
	2024	2023
	£000	£000
Not later than one year	217	233
Later than one year but not later than five years	44	75
Later than five years	20	31
	281	339

The amount charged to the service lines in respect of operating leases amounts to:

	31 March	31 March
	2024	2023
	£000	£000
Minimum lease payments	601	623
Contingent rents	31	25
	632	648

Operating Leases as Lessor:

The PCC has granted several leases on properties which have been accounted for as operating leases. The future minimum lease payment receivable under uncancellable leases in future years are:

	31 March	31 March
	2024	2023
	£000	£000
Not later than one year	99	94
Later than one year but not later than five years	64	100
Later than five years	4	18
	167	211

The amount credited to the service lines in respect of operating leases income is:

	31 March	31 March
	2024	2023
	£000	£000
Minimum lease payments	145	144
Contingent rents	24	10
	169	154

Finance Lease as Lessee

In 2007/08, the PCC entered into a lease for Poringland Police Station. This is a shared site with Poringland Parish Council which has a community centre and police station. The Police Authority paid for the construction of the police station and a one-off sum towards the use of the land for the 99 year term of the lease. This is treated as a finance lease, however the lease charge is a peppercorn. This property has been capitalised as a de facto asset. The net book value of the asset is £113k (£115k 2022/23).

27. Earmarked Balances within the General Fund

The movements in general fund and earmarked balances in 2023/24 are analysed as follows:

	Note	Balance 1 April 2023 £000	Received £000	Applied £000	Reallocated £000	Balance 31 March 2024 £000
Revenue reserves:						
Regional Partnership	(a)	109	30	(7)	-	132
Budget Support	(b)	2,881	-	(3,115)	(234)	-
Invest to Save	(c)	1,755	-	(987)	-	768
Capital Financing & Efficiency	(d)	7,452	-	-	234	7,218
Insurance	(e)	856	-	-	-	856
PCC	(f)	1,854	124	(285)	-	1,693
Safety Camera	(g)	1,216	144	(514)	-	845
Community Safety Reserve	(h)	417	268	(147)	-	539
Transformation Reserve	(i)	322	-	-	-	322
Total		16,862	566	(5,055)		12,373
General Reserve		4,840	150	-	-	4,990

The purpose and strategy for each reserve is set out below:

(a) Regional Partnership Reserve

This reserve holds ring-fenced funds in relation to regional activity. In 2023/24, £23k net contribution to this reserve was made as a result of the net underspend in relation to the Eastern Region Special Operations Unit (ERSOU).

(b) Budget Support Reserve

The Budget Support Reserve was being held as a contingency against future demand led pressures and had also been used to deal with the funding pressures arising from austerity. The plan was to end the use of this reserve and repurpose the remaining balance for use as part of the Invest to Save Reserve and the Capital Financing and Efficiency Improvement Reserve. However, given the economic uncertainty caused by the Covid-19 pandemic,

the conflict in Ukraine and other global factors, this reserve has been reestablished and has been used in full in 2023/24 to support constabulary pressures as planned in the second year of the three year spending review period.

(c) Invest to Save Reserve

This reserve provides funding for initiatives that will generate future savings and also provides funds to support the cost of change.

(d) Capital Financing and Efficiency Improvement Reserve

The Capital Financing Reserve and Efficiency Improvement Reserve is used to help fund the short-life asset requirement of the Capital Programme. The reserve is used when the amount required for investment exceeds the budget available for this purpose. This is an important part of the funding strategy to ensure the constabulary is as efficient and productive as possible

through continued investment in enabling technologies. This is a key reserve and forecast levels are reviewed each year against the capital programme to make sure there is sufficient funding available for future years.

(e) Insurance Reserve

This reserve is being held as a contingency against future increases in premiums and / or increases in the value of assessed insurance liabilities. The reserve and also the provision within the accounts are actuarially assessed by external advisors and as a result the reserve is adjusted periodically.

(f) PCC Reserve

This reserve is made up from previous underspends against the budgets of the Office of the Police and Crime Commissioner and the commissioning budget. The PCC reserve shown in the papers consists of several elements. The commissioning element is used to smooth commissioning spending over the MTFP period and to commission additional services in the community or delivered by the Constabulary, for instance in supporting victims. The PCC general element is for any urgent spend that has not been previously budgeted for in year.

(g) Safety Camera Reserve

This reserve is held on behalf of the PCC, Chief Constable and Norfolk County Council. Income is dependent upon the number of speed awareness courses delivered. The use is reviewed and agreed at the Safety Camera Oversight Board.

(h) Community Safety Reserve

The Police Reform and Social Responsibility Act 2011 sets out a number of ways that PCCs and Community Safety Partnerships should work together, including a mutual duty to co-operate with regards to each other's priorities. The Community Safety Reserve enables the PCC to work with the Community Safety Partnership and its respective partners to support evidence-based projects at a county wide and local neighbourhood level.

(i) Transformation Reserve

This reserve is held for the PCC who will draw on this reserve for engaging with the public on the progress of the Police, Crime and Community Safety Plan.

28. Unusable Reserves

The Collection Fund Adjustment Account manages the differences arising from the recognition of council tax income in the CIES as it falls due from council tax payers compared with the statutory arrangements for paying across amounts to the General Fund from the Collection Fund.

The Accumulated Absences Account absorbs the differences that would otherwise arise on the General Fund balance from accruing for compensated absences earned but not taken in the year, e.g. annual leave entitlement. Statutory arrangements require that the impact on the General Fund is neutralised by transfers to and from the account. This is now calculated on a triennial basis unless in year assessments identify a material movement.

The Revaluation Reserve shows the net accumulated unrealised gains on noncurrent assets arising from increases in value, as a result of inflation or other factors. The reserve is debited to reflect: the revaluation element of the depreciation charge, revaluation losses or impairments against previous revaluation gains and when assets with accumulated revaluation gains are disposed of. Any balance remaining in the reserve, relating to an asset that has been disposed of, is removed from the reserve by way of a transfer to the Capital Adjustment Account.

The Capital Adjustment Account accumulates the resources that have been set aside to finance capital expenditure. The consumption of the historical cost by way of depreciation, impairment and disposal is removed from the account throughout the asset's useful life. The balance on this account therefore represents timing differences between financing and consumption of non-current assets.

The Pensions Reserve absorbs the timing differences arising from the different arrangements for accounting for post-employment benefits and for funding benefits in accordance with statutory provision. The Group accounts for post-employment benefits in the CIES as the benefits are earned by employees accruing years of service, updating the liabilities recognised to reflect benefits earned to be financed as the Group makes employer's contributions to pension funds or eventually pay for any pensions for which it is directly responsible. The debit balance on the reserve therefore shows a substantial shortfall in the benefits earned by past and current employees and the resources set aside to meet them. The statutory arrangements will ensure that the funding will have been set aside by the time the benefits come to be paid.

Movements in unusable reserves are summarised in the Movement in Reserves Statement and are shown in detail below:

PCC for Norfolk 76 Notes to the Financial Statements

Group:

		Reval-	Capital	Collection	Comp'	Total
	Pension	-uation	Adj'	Fund Adj'	Absences	Unusable
	Reserves	Reserve	Account	Account	Account	Reserves
Year Ended 31 March 2024	£000	£000	£000	£000	£000	£000
Balance at 1 April 2023	(1,389,469)	38,386	(30,515)	898	(1,459)	(1,382,158)
Other comprehensive income and expenditure	14,306	(674)	-	-	-	13,632
Total comprehensive income and expenditure	14,306	(674)	-	-	-	13,632
Amortisation of intangible assets	-	-	(878)	-	-	(878)
Depreciation on property, plant and equipment	-	(1,656)	(5,861)	-	-	(7,517)
Revaluation losses on property, plant and equipment	-	-	(560)	-	-	(560)
Application of capital grants from unapplied account	-	-	42	-	-	42
Net gain or loss on the sale of non-current assets	-	-	(306)	-	-	(306)
Difference between IAS 19 pension costs and those calculated in accordance with statutory requirements	(51,159)	-	-	-	-	(51,159)
Movement on the Collection Fund Adjustment Account	-	-	-	137	-	137
Capital expenditure charged to the General Fund Balance	-	-	5,184	-	-	5,184
Statutory provision for the repayment of debt	-	-	2,986	-	-	2,986
Contribution to the Police Pension Fund	21,930	-	-	-	-	21,930
Movement on the Compensated Absences Account	-	-	-	-	(55)	(55)
Use of capital receipts to fund asset purchases	-	-	118	-	-	118
Adjustments between accounting basis and funding basis under regulations	(29,230)	(1,656)	725	137	(55)	(30,079)
Increase / (decrease) in year	(14,924)	(2,330)	725	137	(55)	(16,447)
Balance at 31 March 2024	(1,404,392)	36,056	(29,790)	1,035	(1,513)	(1,398,606)

	Pension	Reval-	Capital	Collection	Comp'	Total
	Reserves	-uation	Adj'	Fund Adj'	Absences	Unusable
		Reserve	Account	Account	Account	Reserves
Year Ended 31 March 2023	£000	£000	£000	£000	£000	£000
Balance at 1 April 2022	(2,037,275)	28,912	(20,831)	577	(1,575)	(2,030,192)
Other comprehensive income and expenditure	709,864	11,481	-	-	-	721,345
Total comprehensive income and expenditure	709,864	11,481	-	-	-	721,345
Amortisation of intangible assets	-	-	(518)	-	-	(518)
Depreciation on property, plant and equipment	-	(1,838)	(5,625)	-	-	(7,463)
Revaluation losses on property, plant and equipment	-	-	(9,710)	-	-	(9,710)
Application of capital grants from unapplied account	-	-	201	-	-	201
Net gain or loss on the sale of non-current assets	-	(169)	(227)	-	-	(396)
Difference between IAS 19 pension costs and those calculated in accordance with statutory requirements	(82,364)	-	-	-	-	(82,364)
Movement on the Collection Fund Adjustment Account	-	-	-	321	-	321
Capital expenditure charged to the General Fund Balance	-	-	3,310	-	-	3,310
Statutory provision for the repayment of debt	-	-	2,614	-	-	2,614
Contribution to the Police Pension Fund	20,307	-	-	-	-	20,307
Movement on the Compensated Absences Account	-	-	-	-	117	117
Use of capital receipts to fund asset purchases	-	-	270	-	-	270
Adjustments between accounting basis and funding basis under regulations	(62,058)	(2,007)	(9,684)	321	117	(73,311)
Increase / (decrease) in year	647,806	9,474	(9,684)	321	117	648,034
Balance at 31 March 2023	(1,389,469)	38,386	(30,515)	898	(1,459)	(1,382,159)

PCC for Norfolk 78 Notes to the Financial Statements

PCC:

	Pension	Reval- -uation	Capital Adi'	Collection Fund Adj'	Total Unusable
	Reserves	Reserve	Account	Account	Reserves
Year Ended 31 March 2024	£000	£000	£000	£000	£000
Balance at 1 April 2023	(4)	38,387	(30,515)	898	8,764
Other comprehensive income and expenditure	(37)	(674)	-	-	(711)
Total comprehensive income and expenditure	(37)	(674)	-	-	(711)
Amortisation of intangible assets	-	-	(878)	-	(878)
Depreciation on property, plant and equipment	-	(1,656)	(5,861)	-	(7,517)
Revaluation losses on property, plant and equipment	-	-	(560)	-	(560)
Application of capital grants from unapplied account	-	-	42	-	42
Net gain or loss on the sale of non-current assets	-	-	(306)	-	(306)
Difference between IAS 19 pension costs and those calculated in accordance with statutory requirements	41	-	-	-	41
Movement on the Collection Fund Adjustment Account	-	-	-	137	137
Capital expenditure charged to the General Fund Balance	-	-	5,184	-	5,184
Statutory provision for the repayment of debt	-	-	2,986	-	2,986
Use of capital receipts to fund asset purchases	-	-	118	-	118
Adjustments between accounting basis and funding basis under regulations	41	(1,656)	725	137	(754)
Increase / (decrease) in year	4	(2,330)	725	137	(1,465)
Balance at 31 March 2024	0	36,057	(29,790)	1,035	7,301

		Reval-	Capital	Collection	Total
	Pension	-uation	Adj'	Fund Adj'	Unusable
	Reserves	Reserve	Account	Account	Reserves
Year Ended 31 March 2023	£000	£000	£000	£000	£000
Balance at 1 April 2022	(2,353)	28,913	(20,831)	577	6,304
Other comprehensive income and expenditure	2,651	11,481	-	-	14,132
Total comprehensive income and expenditure	2,651	11,481	-	-	14,132
Amortisation of intangible assets	-	-	(518)	-	(518)
Depreciation on property, plant and equipment	-	(1,838)	(5,625)	-	(7,463)
Revaluation losses on property, plant and equipment	-	-	(9,710)	-	(9,710)
Application of capital grants from unapplied account	-	-	201	-	201
Net gain or loss on the sale of non-current assets	-	(169)	(227)	-	(396)
Difference between IAS 19 pension costs and those calculated in accordance with statutory requirements	(302)	-	-	-	(302)
Movement on the Collection Fund Adjustment Account	-	-	-	321	321
Capital expenditure charged to the General Fund Balance	-	-	3,310	-	3,310
Statutory provision for the repayment of debt	-	-	2,614	-	2,614
Use of capital receipts to fund asset purchases	-	-	270	-	270
Adjustments between accounting basis and funding basis under regulations	(302)	(2,007)	(9,684)	321	(11,672)
Increase / (decrease) in year	2,349	9,474	(9,684)	321	2,459
Balance at 31 March 2023	(5)	38,387	(30,515)	898	8,764

PCC for Norfolk 80 Notes to the Financial Statements

29. Financial Instruments

The following categories of financial instrument are carried in the Balance Sheet:

	Current			Long term				Total		
	Invest	ments	Other a	ssets	Invest	ments	Other	assets		
	31 M	arch	31 Ma	arch	31 March 31 March		arch	31 March		
	2024	2023	2024	2023	2024	2023	2024	2023	2024	2023
	£000	£000	£000	£000	£000	£000	£000	£000	£000	£000
Financial Assets										
Amortised cost	-	2,000	19,361	12,130	-	-	-	-	19,361	14,130
Total Financial Assets	-	2,000	19,361	12,130	-	-	-	-	19,361	14,130
Non Financial Assets	-	-	15,116	17,582	-	-	-	-	15,116	17,582
Total Assets	-	2,000	34,477	29,711	-	-	-	-	34,477	31,711

		Curr	ent			Long	g term		Tot	al
	Borrov	vings	Other lia	bilities	Borrov	vings	Other lia	abilities		
	31 Ma	ırch	31 Ma	arch	31 Ma	arch	31 M	arch	31 Ma	arch
	2024	2023	2024	2023	2024	2023	2024	2023	2024	2023
	£000	£000	£000	£000	£000	£000	£000	£000	£000	£000
Financial Liabilities										
Amortised cost	10,700	1,402	14,492	13,108	28,136	30,453	1,404,399	1,389,472	1,457,727	1,434,435
Total Financial Liabilities	10,700	1,402	14,492	13,108	28,136	30,453	1,404,399	1,389,472	1,457,727	1,434,435
Non Financial Liabilities	-	-	15,364	14,128	-	-	49,499	51,540	64,862	65,668
Total Liabilities	10,700	1,402	29,855	27,236	28,136	30,453	1,453,898	1,441,012	1,522,589	1,500,103

No other category of financial asset or liability was held during the year and there were no instances of:

- De-recognition of financial instruments
- Unusual movements to be disclosed
- Allowance for credit losses

The gains and losses recognised in the CIES are shown in the table below:

2022/23	2023/24
Surplus or Deficit	Surplus or Deficit
on the Provision	on the Provision
of Services	of Services
£000	£000
Interest revenue:	
(454) Financial assets measured at amortised cos	st (1,082)
(454) Total interest revenue	(1,082)
6,926 Interest expense	7,008

All financial liabilities and financial assets held by the PCC are classified as loans and receivables and long-term debtors and creditors are carried in the Balance Sheet at amortised cost. Their fair value can be assessed by calculating the present value of the cash flows that will take place over the remaining term of the instruments, using the following assumptions.

- For PWLB loans, the cash flows are discounted using the premature repayment rates applicable at the year-end equivalent loans
- No early repayment or impairment is recognised
- Where an instrument will mature in the next 12 months, the carrying amount is assumed to be approximate to fair value
- The fair value of trade and other receivables is taken to be the invoiced or billed amount

The fair values of financial instruments that differ from the carrying amount are summarised here:

	31 March Carrying amount £000	2024 Fair value £000	31 March 2023 Carrying amount £000	Fair value £000
Financial liabilities				
PWLB loan	30,772	28,082	31,855	30,689
	30,772	28,082	31,855	30,689

The fair value of borrowings in 2023/24 is lower than the carrying amount because the annuity loans are lower than the repayment rate, meaning that there are significant repayment discounts on these.

Fair values of short term trade payables and receivables, cash and cash equivalents are assumed to equal the book values and are therefore not included in the table above. These are exempt from IFRS13.

Assets and liabilities are measured at fair value using the IFRS13 Fair Value market approach which uses prices and other relevant information (inputs) generated by market transactions involving similar assets or liabilities. The IFRS on Fair Value includes a fair value hierarchy that categorises the inputs to valuation techniques used to measure fair value into three input levels as follows:

- Level 1 Inputs quoted prices (unadjusted) in active markets for identical assets or liabilities that the authority can access at the measurement date.
- Level 2 Inputs inputs other than quoted prices included within Level 1 that are observable for the asset or liability, either directly or indirectly.
- Level 3 Inputs unobservable inputs for the asset or liability.

We have therefore categorised the valuations of all financial assets and liabilities as Level 2 input in the IFRS 13 fair value hierarchy, there has been no movement between the levels within this and the prior financial year.

The PCC's activities expose it to a variety of financial risks:

- Credit risk the possibility that other parties might fail to pay amounts due to the PCC
- Liquidity risk the possibility that the PCC might not have funds available to meet its commitments to make payments
- Refinancing and Maturity risk the possibility that the PCC might be requiring to renew a financial instrument on maturity at disadvantageous interest rates or terms
- Market risk the possibility that financial loss might arise for the PCC as a result of changes in such measures as interest rates and stock market movements.

The PCC's overall risk management programme focuses on the unpredictability of financial markets and seeks to minimise potential adverse effects on the resources available to fund services. Risk management is carried out by a central treasury team, under policies approved by the PCC in the Annual Investment and Treasury Management Strategy². The PCC provides written principles for overall risk management, as well as written policies covering specific areas, such as credit risk and the investment of surplus cash.

Credit risk

Credit risk arises from deposits with banks and financial institutions, as well as credit exposures to the PCC's customers. This risk is minimised through the Annual Investment and Treasury Management Strategy which requires that counterparties meet the minimum credit ratings from three major credit rating agencies. In 2023/24, the PCC has a policy not to lend more than £10m to any individual financial institution, authority or banking group unless consent is given for a specific period of time and in exceptional circumstances. This policy is outlined on Page 34.

Recent experience has shown that it is rare for its investment counterparties to be unable to meet their commitments, therefore although a risk of non-recoverability applies to all of the PCC's deposits, there was no evidence at the 31 March 2024 that this was likely to crystallise.

PCC for Norfolk 83 Notes to the Financial Statements

² Annual Investment and Treasury Management Strategy

Of the £1,505k outstanding from customers £187k was past its due date for payment at the year-end. The past due amount can be analysed by age as follows:

	Amount	Amount
	past due	past due
	2024	2023
	£000	£000
Less than three months	180	39
Three to six months	13	1
Six months to one year	(5)	4
More than one year	-	53
	187	97

Liquidity risk

The PCC has a comprehensive cash flow management system that seeks to ensure that cash is available as needed. If unexpected movements happen the PCC has ready access to borrowings from the money markets and the Public Works Loan Board (PWLB). As the PCC is required to provide a balanced budget which ensures sufficient monies are raised to cover annual expenditure, there is no significant risk that it will be unable to raise finance to meet its commitments under financial instruments. The PCC has 21 loans with the PWLB, 18 are repayable on maturity, 3 are being repaid in half yearly instalments. The loans are due to mature between 1 and 35 years. All trade and other payables are due to be paid in less than one year.

Refinancing and Maturity risk

The PCC maintains its debt and investment portfolio in line with the Annual Investment and Treasury Management Strategy. Whilst the cash flow procedures are considered against the refinancing risk procedures, longer-term risk to the PCC relates to managing the exposure to replacing financial instruments as they mature. This risk relates to both the maturing of longer term financial liabilities and longer term financial assets.

The approved treasury indicator limits for the maturity structure of debt and the limits placed on investments placed for greater than one year in duration are the key parameters used to address this risk. The PCC approved Annual Investment and Treasury Management Strategy addresses the main risks and the treasury

management function addresses the operational risks within the approved parameters.

The PCC's financial assets held on the balance sheet all mature within one year.

Market risk – Interest rate risk

The PCC has no significant exposure to market risk from investments. Investments are normally by way of term deposits placed at a fixed rate for a fixed period, therefore there is a risk that the market rate can change, which would lead to an impact on the fair value of the investment. However, investments are mostly placed for periods not exceeding three months, therefore the exposure to market risk is regarded as negligible.

The PCC mitigates its exposure to market risk in regards to interest expense by fixing the interest rate payable for the duration of its loans. The risk is therefore shifted to the risk on the movement of fair value that would arise when prevailing rates differ from contract rate payable. However, borrowings are not carried at fair value, so nominal gains or losses on fixed rate borrowing do not impact on the CIES.

A 1% increase in interest rates would only have a material effect on the fair value of borrowings. It would reduce the value by £2,472k.

The PCC neither invests in equity shares nor in financial assets or liabilities denominated in foreign currencies and therefore has no exposure to price risk or exchange risk.

30. Events After the Reporting Period

Events after the reporting period have been considered for the period from the year-end to the date the accounts were authorised for issue on 26 February 2025. At the time of issue there were no adjusting or non-adjusting subsequent events that required disclosure.

31. Capital Commitments

Significant commitments under capital contracts as at 31 March 2024 are analysed as follows:

2,217	Total committed	4,690
126	ESN	-
134	Tasers, other firearms & equipment	-
167	Other	15
57	Digital Strategy (incl mobile data)	15
1,254	Vehicles	47
202	Norfolk Professional Development Centre	59
59	ANPR cameras	65
219	ICT replacements & equipment refresh	67
-	SARC Improvement Scheme	467
-	Bethel Street Remodelling	3,954
£000		£000
2023		2024

PCC for Norfolk 85 Notes to the Financial Statements

32. Going Concern

The Police Reform and Social Responsibility Act 2011 sets out in statute the creation of the Police and Crime Commissioners and the financial responsibility they have. The concept of a going concern assumes that the functions of the PCC and the Constabulary will continue in operational existence for the foreseeable future. The provisions in the Code in respect of going concern reporting requirements reflect the economic and statutory environment in which police forces operate. These provisions confirm that, as the Office of the Police and Crime Commissioner and the Constabulary cannot be created or dissolved without statutory prescription, they must prepare their financial statements on a going concern basis of accounting.

PCCs and Chief Constables carry out functions essential to the local community and are themselves revenue-raising bodies (with limits on their revenue-raising powers arising only at the discretion of central government). If a police force were in financial difficulty, the prospect is that alternative arrangements would be made by central government either for the continuation of the functions it provides or for assistance with the recovery of a deficit over more than one financial year. As a result of this, it would not therefore be appropriate for the financial statements to be provided on anything other than a going concern basis. Accounts drawn up under the Code therefore assume that a police force will continue to operate for the foreseeable future.

Through the action taken to control spending in-year in order to mitigate significant inflationary pressure, the Group recorded an outturn overspend of £0.633m (0.32% of Net Revenue Budget).

During 2023/24, The PCC has increased the General Reserve by £0.150m to £4.990m, at 31 March 2024 the PCC has an Invest to Save Reserve of £0.768m that in extremis would be used to manage the financial risks of major incidents.

A high-level scenario planning exercise was completed and compared against 23/24 MTFP assumptions. The budget gap for 2024/25 ranged between reasonable pragmatic case (£1.329m) to worst case (£6.399m) given a range of assumptions on government funding, precept decisions, tax base growth and collection fund deficits. The guidelines to Heads of Department in regard of the Strategic & Financial Planning process (using Outcome Based Budgeting principles) took these scenario plans into account and through this process the

Constabulary delivered the required savings in order to reach a balanced budget for 2024/25.

Based on the approved medium Term Financial Plan, general fund balances including earmarked reserves at 31 March 2025 are planned to be £16.124m. This remains well above our minimum level of general fund balance as set by the PCC CFO of £5.260m.

Taking into account the availability of useable reserves, the capacity to finance the current gap between external borrowing and the capital financing requirement and the ability to borrow on a short-term basis to prudently fund any temporary shortfall of cash; the PCC is able to demonstrate that he has sufficient liquid resources until 12 months from the date of authorisation of the financial statements to meet all liabilities as they fall due.

Therefore, following our review of future finances, it has been concluded that there is no material uncertainty relating to going concern.

PCC for Norfolk 86 Notes to the Financial Statements

Police Pension Fund Accounting Statements

2022	/23		2023	/24
£000	£000		£000	£000
		Contributions receivable		
		Employer		
	21,144	Normal	22,931	
	343	Early retirements	590	
	-	McCloud Remedy	24	
21,487				23,545
		Members		
	9,126	Normal	9,948	
9,126				9,948
		Transfers in		
	457	Individual transfers in from other schemes	146	
457				146
		Benefits payable		
	(42,629)	Pensions	(46,929)	
	(7,940)	Commutations and lump sum retirement benefits	(8,179)	
	(125)	Lump sum death benefits	(342)	
	(490)	Other	(52)	
(51,184)				(55,503)
		Payments to and on account of leavers		
	(100)	Refunds on contributions	(58)	
	(93)	Individual transfers out to other schemes	(6)	
(193)				(65)
(20,307)		Net amount payable for the year before contribution from the	he Police General Fund	(21,930)
00 007		Contribution from the Balice Consul Fund		04 000
20,307		Contribution from the Police General Fund		21,930
-		Net balance receivable for the year		-

No assets are held by the pension fund and no amounts were owed to or from it as at 31 March 2024 (31 March 2023 £nil)

The actuarial valuation has set the employer contribution rate for all three police pension schemes from 1 April 2019 at 31% of pensionable pay. A pensions top-up grant from the Home Office is received which funds contributions to a level of 21.3% and in 2023/24 a specific grant of £1.6m was received to part fund the cost of this change in contribution rates. The Constabulary funds the resulting balance, which amounted to £7.2m in 2023/24 (2022/23 - £6.6m).

Glossary of terms

For the purposes of the statement of accounts the following definitions have been adopted:

Accruals basis

The concept that income and expenditure are recognised as they are earned or incurred, not as money is received or paid.

Actual return on plan assets

The difference between the fair value of plan assets at the end of the period and the fair value at the beginning of the period, adjusted for contributions and payments of benefits.

Actuarial gains and losses

For a defined benefit pension scheme, the changes in actuarial deficits or surpluses that arise because:

- Events have not coincided with the actuarial assumptions made for the last valuations (experience gains and losses) or
- b) The actuarial assumptions have changed

Capital expenditure

Expenditure on the acquisition of a non-current asset; or expenditure which adds to – rather than merely maintains – the value of an existing non-current asset.

Capital Receipt

Income derived from the sale or disposal of a non-current asset.

CIPFA

The Chartered Institute of Public Finance and Accountancy.

Contingent liability

A contingent liability is either:

 A possible obligation arising from past events; it may be confirmed only if particular events happen in the future that are not wholly within the local authority's control; or b) A present obligation arising from past events, where economic transactions are unlikely to be involved or the amount of the obligation cannot be measured with sufficient reliability.

Current Service Costs

The increase in pension liabilities as a result of years of service earned this year.

Defined benefit scheme

A pension or other retirement benefit scheme other than a defined contribution scheme. Usually, the scheme rules define the benefits independently of the contributions payable and the benefits are not directly related to the investments of the scheme. The scheme may be funded or unfunded (including notionally funded).

Depreciation

The measure of the wearing out, consumption, or other reduction in the useful economic life of a non-current asset, whether arising from use, passage of time or obsolescence through technological or other changes.

Government grants

Part of the cost of service is paid for by central government from its own tax income. Specific grants are paid by the Home Office to the Group towards both revenue and capital expenditure.

Group

The term Group refers to the Police and Crime Commissioner (PCC) for Norfolk and the Chief Constable (CC) for Norfolk.

Impairment

A reduction in the value of a non-current asset below its carrying amount on the balance sheet.

Intangible non-current assets

Intangible assets are non-financial non-current assets that do not have physical substance, but are identifiable and are controlled by the PCC through custody or legal rights.

MHCLG

Ministry of Housing, Communities and Local Government.

Net book value

The amount at which non-current assets are included in the balance sheet, meaning their historical cost or current value less the cumulative amounts allowed for depreciation.

Net realisable value

The open-market value of the asset in its existing use (or open-market value in the case of non-operational assets), less the expenses to be incurred in realising the asset.

Non-current assets

Tangible and intangible assets that yield benefits to the PCC and the services it provides for more than one year.

Outturn

The actual amount spent in the financial year.

Operational assets

Non-current assets held and occupied, used or consumed by the PCC in the direct delivery of services for which it has a statutory or discretionary responsibility.

Past Service Costs

The increase in pension liabilities as a result of a scheme amendment or curtailment whose effect relates to years of service earned in earlier years.

PCC

References to PCC within these Financial Statements relate to the entity of the Police and Crime Commissioner for Norfolk unless otherwise stated.

Projected Unit Credit Method

An accrued benefits valuation method in which the scheme liabilities make allowance for projected earnings.

An accrued benefits valuation method is a valuation method in which the scheme liabilities at the valuation date relate to:

a) The benefits for pensioners and deferred pensioners (i.e. individuals who have ceased to be active members but are entitled to benefits

- payable at a later date) and their dependants, allowing where appropriate for future increases, and
- b) The accrued benefits for members in service on the valuation date.

The accrued benefits are the benefits for service up to a given point in time, whether vested rights or not. Guidance on the projected unit credit method is given in the Guidance Note GN26 issued by the Faculty and Institute of Actuaries.

Precept

The proportion of the budget raised from council tax.

Provision

Amount set aside to provide for a liability which is likely to be incurred, but the exact amount and the date on which it will arise is uncertain.

PWLB

The Public Works Loan Board (PWLB) is a statutory body operating within the United Kingdom Debt Management Office, an Executive Agency of HM Treasury. PWLB's function is to lend money from the National Loans Fund to local authorities and other prescribed bodies and to collect the repayments.

Related parties

Two or more parties are related parties when at any time during the financial period:

- a) One party has direct or indirect control of the other party; or
- b) The parties are subject to common control from the same source; or
- c) One party has influence over the financial and operational policies of the other party so that the other party might not always feel free to pursue its own separate interests; or
- d) The parties, in entering a transaction, are subject to influence from the same source to such an extent that one of the parties to the transaction has subordinated its own separate interests.

Retirement Benefits

All forms of consideration given by an employer in exchange for services rendered by employees that are payable after the completion of employment. Retirement benefits do not include termination benefits payable as a result of either (i) an employer's decision to terminate an employee's employment before the normal retirement date or (ii) an employee's decision to accept voluntary

redundancy in exchange for those benefits, because these are not given in exchange for services rendered by employees.

Scheme Liabilities

The liabilities of a defined benefit scheme for outgoings due after the valuation date. Scheme liabilities measured using the projected unit credit method reflect the benefits that the employer is committed to provide for service up to the valuation date.

Settlement

An irrevocable action that relieves the employer (or the defined benefit scheme) of the primary responsibility for a pension obligation and eliminates significant risks relating to the obligation and the assets used to affect the settlement. Settlements include:

- a) a lump-sum cash payment to scheme members in exchange for their rights to receive specified pension benefits:
- the purchase of an irrevocable annuity contract sufficient to cover vested benefits: and
- c) the transfer of scheme assets and liabilities relating to a group of employees leaving the scheme.

Useful life

The period over which the PCC will derive benefits from the use of a non-current asset.

Vested Rights

In relation to a defined benefit scheme, these are:

- a) for active members, benefits to which they would unconditionally be entitled to on leaving the scheme;
- b) for deferred pensioners, their preserved benefits;
- c) for pensioners, pensions to which they are entitled.

Vested rights include where appropriate the related benefits for spouses or other dependants.